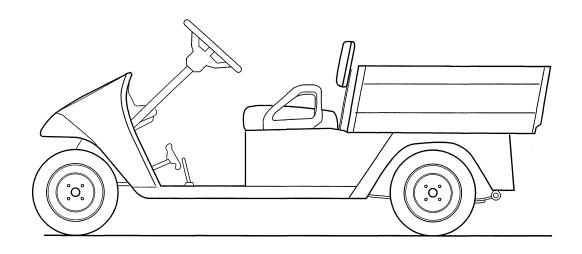




SERVICE PARTS MANUAL



GASOLINE POWERED UTILITY VEHICLE (1200 SERIES)

MODEL YEAR: 1998

REVISED: 4/99

SERVICE PARTS MANUAL





GASOLINE POWERED UTILITY VEHICLE

SERVICE PARTS DEPARTMENT INSIDE USA PHONE 1-800-227-7029 FAX 1-800-752-6175
OUTSIDE USA PHONE 010-1-706-798-4311 FAX 010-1-706-771-4601

E-Z-GO DIVISION OF TEXTRON, INC., P.O.BOX 388, AUGUSTA, GEORGIA 30903-0388



LIMITED WARRANTY

WARRANTY

TO OBTAIN A COPY OF THE LIMITED WARRANTY THAT IS APPLICABLE TO YOUR VEHICLE, CALL OR WRITE YOUR LOCAL DISTRIBUTOR, BRANCH OR THE E-Z-GO WARRANTY DEPARTMENT.

THE USE OF NON E-Z-GO PARTS AND HARDWARE MAY VOID YOUR WARRANTY.

TAMPERING WITH OR ADJUSTING OF GOVERNOR TO PERMIT THE VEHICLE TO OPERATE AT ABOVE FACTORY SETTING OF 12 - 15 MPH WILL VOID YOUR VEHICLE WARRANTY

SECTIONS	Page No.
How to use the E-Z-GO Service Manual	vii
Illustration	Page No.
ACCELERATOR	
Accelerator Pedal Box	A-1
Accelerator Pedal	A-2
Choke Cable, Accelerator Linkage, Governor	А-3
AIR FILTER	
Air Cleaner Box, Air Filter, PCV Hose	B-1
BODY	
Front Shield, Cowl, Instrument Panel, Floorpans	C-1
Seat Frame, Splash Panels	
Floormat, Seat Wrap, Side Panels, Rocker Panels	
Seat Filler Panels, Rear Fenders, Rear Panel, Front Bumper	C-4
Ash Tray, Ball Hitch, "C" Hitch	C-5
BRAKES	
Brake Pedal (with lights)	D-1
Brake Pedal (without lights)	D-2
Brake Linkage	D-3
Wheel Brake	D-4
CABS AND VAN BOX	
• Cab	E-1
Cab Mounting Brackets, Windshield Wiper, Pivot Mounting Spacer	E-2
Doors, Strobe Light	
Worklights, Defroster/Cooling Fan, Switch Panel	
Ball Cage Cab	
Van Box	E-8
CARBURETOR	
Carburetor	F-1
CLUTCH	
Drive Clutch, Belts, Driven Clutch	G-1
DIRECTION SELECTOR	
Direction Selector	H-1



ELECTRICAL SYSTEM	
Battery, Solenoid, Starter/Generator	J-1
Electrical Plate	J-2
Horn, Fuse Block	J-3
Headlight, Taillights	
Ignition Switch, Indicator Light/Fuel Gauge, Turn Signal Assembly	
Hour Meter	
Strut-Mounted Strobe and Work Lights	J-7
ENGINE AND MUFFLER	
Engine, Oil Filter, Spark Plugs, Muffler, Spark Arrestor	K-1
ENGINE AND STARTER MOUNTING	
Front Mount, Rear Mount, Starter/Generator	L-1
FRONT SUSPENSION	
Front Axle, Spindle, Wheel Hub, Shock Absorber	M-1
FUEL SYSTEM	
Fuel Tank, Fuel Gauge, Fuel Filter, Fuel Pump	N-1
REAR AXLE	
Axle Shafts, Seals, Bearing	P-1
REAR SUSPENSION	
Spring, Shock Absorber	Q-1
SEATING	
Seat Bottom, Seat Back, Hip Restraint	R-1
STARTER/GENERATOR	
Armature, Coil, Brushes	S-1
STEERING	
Steering Box, Steering Shaft/Column/Wheel, Tie Rods	T-1
TRUCKBEDS	
Manual Dump Bed, Bed Decals, Pivot Mounting	U-1
Tilt Latch, Bed Prop	U-2
Bed Liner, Ramp	U-3
Electric Dump Bed, Bed Decals, Pivot Mounting	U-9
Electric Circuit Breaker, Toggle Switch, Actuator, Battery Connection	U-10
Bed Liner, Ramp	U-1
Flat Bed, Bed Decals, Pivot Mounting	
Tilt Latch, Bed Prop	
Cargo Bed	
Refresher Cooler Unit	U-23

WEATHER PROTECTION	
• Sun Top	V-1
Inside Rear View Mirror, Windshield	
Round, Side-Mounted Rear View Mirrors	V-3
3 Sided Soft Enclosure	V-4
WHEELS AND TIRES	•
• Tire and Wheel Assembly, Wheel Rim, Valve Stem, Hub Caps	W-1
Hub Caps	W-2
SPECIALTY PRODUCTS	
Special Tools, Performance Products, Paint	Appendix - A
ACCESSORIES	
Acceptant List	Appondix - P



Notes:						
					1000	

	-					
				Was war was		
				77.		
						
		29000				
			, , , , , , , , , , , , , , , , , , , ,		****	
		,				
			-			· · · · · · · · · · · · · · · · · · ·

HOW TO USE THE E-Z-GO SERVICE PARTS MANUAL

This manual is divided into several sections:

- GENERAL INFORMATION
- ILLUSTRATED PARTS BREAKDOWN
- APPENDIX

The first section, GENERAL INFORMATION, contains the following information:

- WARRANTY INFORMATION
- GENERAL INDEX
- HOW TO USE THE E-Z-GO SERVICE PARTS MANUAL

The second section, ILLUSTRATED PARTS BREAKDOWN, contains illustrations and parts lists for all systems of your vehicle.

The third section, APPENDIX, contains a listing of SPECIALTY PRODUCTS and ACCESSORIES.

USE OF THE MANUAL

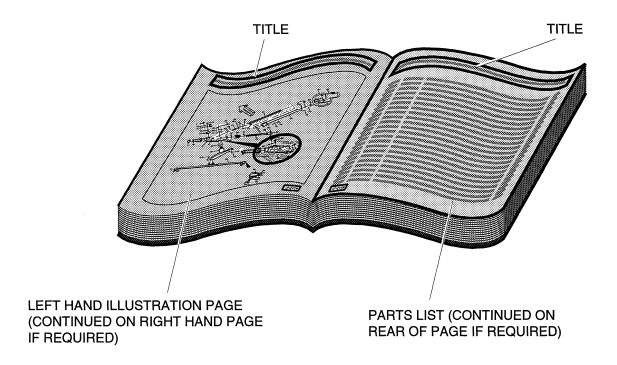
To use this manual, consult the GENERAL INDEX to locate the information or illustration required.

Introduction of some revisions varies due to supply of components; therefore, it is possible that various combinations of components may be found that are not directly reflected by each illustration. Consult the illustration that best suits your situation and then contact the Service Parts Department. It is important that the serial number of your vehicle and its model number be supplied to Service Parts when ordering any replacement components.

Locate the serial number plate (see Body located in the ILLUSTRATED PARTS BREAKDOWN section of this manual for its location) and note the complete number shown on the plate.



HOW TO USE THE E-Z-GO SERVICE PARTS MANUAL



1. WHEN THE PART NUMBER IS NOT KNOWN

- Determine the function and application of the part required. Turn to the General Index and select the most appropriate title.
- Turn to the page number indicated and locate the desired part on the illustration.
- From the illustration, obtain the item number assigned to the desired part. Refer to the accompanying description for specific information regarding the part.

2. IF YOU KNOW THE PART NUMBER

Locate the part number or description in the appropriate column on the parts list page.

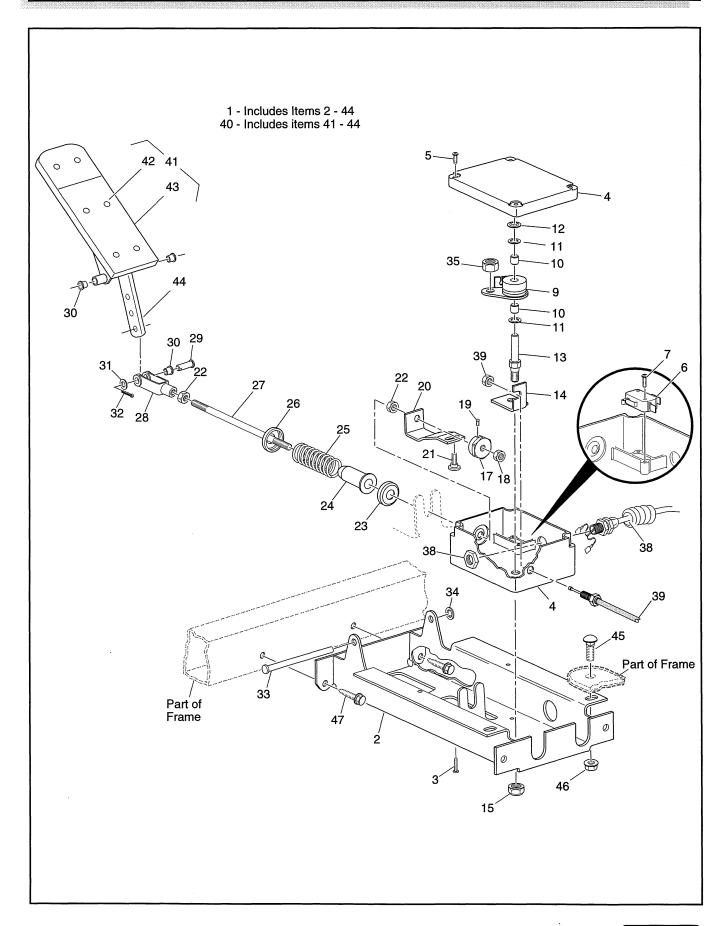
NOTE: It is suggested that you confirm that the part selected is correct by verifying it with the pictorial representation on the illustrated page.

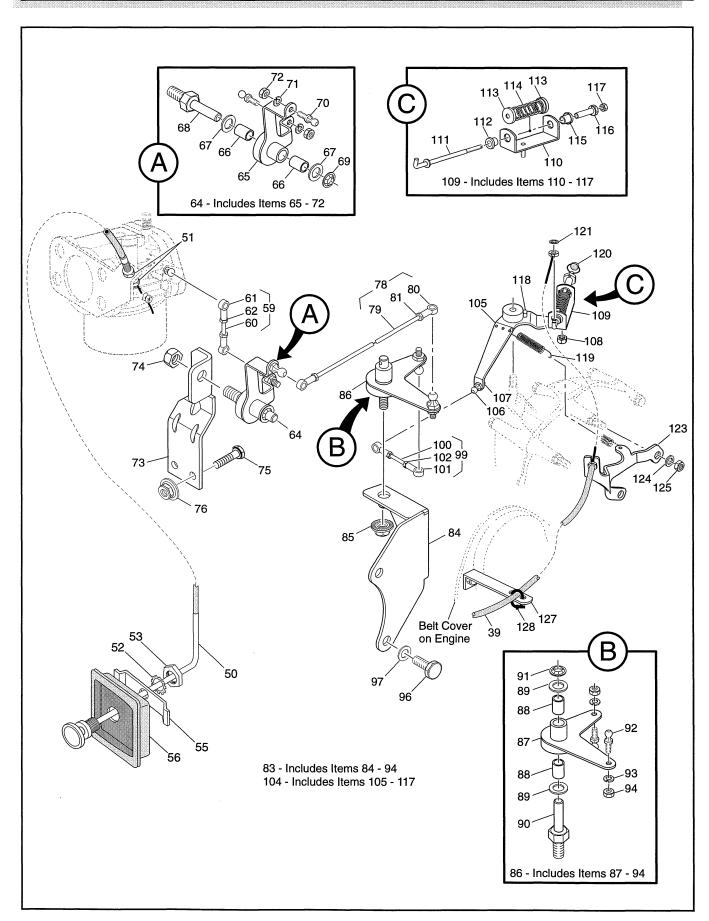
Should an asterisk (*) appear in the part number column on the parts list page, read upwards until a part number is found. The part number is the lowest assembly sold by E-Z-GO and the asterisk (*) indicates that the part depicted is not available for sale by E-Z-GO.

NOTE: Descriptions are indented under the assembly that they are used on. That assembly is, in turn listed under the assembly that it is used on. This process is repeated until the highest final assembly is reached.

To facilitate the maintenance and repair of the vehicle, a Technician's Repair and Service Manual is available from the E-Z-GO Service Parts Department.

Ш		JS	T	F	RA	\T	F) [)	Д	F	T	S	В	R	F	A	K	C	V	V	١	
	 •	_	/		L/					, ,			\smile			L	, ,		 _	•	•		•





ACCELERATOR

ITEM	PART NO.	1 2 3 4 5 DESCRIPTION	QTY.
1	72062-G01	PEDAL BOX ASSEMBLY (INCLUDES ITEMS 2 - 44)	1
2	70116-G01	ACCELERATOR PEDAL BRACKET	1
3	00684-G6	SCREW, #8 - 32 X 3/4" LG	4
4	25853-G02	PEDAL BOX AND COVER	1
5	00684-G6	SCREW, #8 - 32 X 3/4" LG	4
6	25861-G01	MICRO SWITCH	1
7	00982-G01	SCREW, #4 - 14 X 5/8" LG	2
8			
9	72066-G01	CONTROL ARM	1
10	23860-G1	BEARING	2
11	24621-G1	NYLON WASHER, 5/16"	2
12	12064-G1	PUSH NUT, 5/16"	1
13	25768-G01	PIVOT ROD	1
14	72199-G01	PIVOT BRACKET	1
15	14390-G1	LOCK NUT, 3/8 - 24	1
16			
17	72198-G03	MICRO SWITCH CAM	1
18	00550-G4	LOCK NUT, 5/16 - 24	3
19	00487-G3	SETSCREW, 1/4 - 20 X 3/8" LG	1
20	72074-G01	CONTROL ARM LINK	1
21	72225-G01	SHOULDER BOLT, #10 - 24 X 11/16" LG	1
22	00532-G4	LOCKNUT, 5/16 - 24	2
23	17677-G1	SPRING RETAINER	1
24	17979-G1	ACCELERATOR ROD BUSHING	1
25	73046-G01	COMPRESSION SPRING	1
26	17677-G2	SPRING RETAINER	1
27	72072-G01	ACCELERATOR ROD	1
28	10385-G4	CLEVIS YOKE (ADJUSTABLE)	1
29	10386-G3	CLEVIS PIN, 5/16" X 1" LG	1
30	17838-G1	NYLON BUSHING	3

ITEM	PART NO.	1 2 3 4 5 DESCRIPTION	QTY.
31	17255-G1	TEFLON WASHER, 5/16"	. 1
32	10387-G3	COTTER PIN, 3/32" X 3/4" LG	. 1
33	70134-G01	PEDAL PIVOT PIN	. 1
34	00986-G01	PUSH NUT, 9/32"	. 1
35	14390-G10	LOCK NUT, #10 - 24	. 1
36	12730-G1	WHEEL BEARING GREASE (NOT ILLUSTRATED)	A/R
37			
38	72201-G01	WIRE HARNESS (PEDAL BOX)	1
39	72065-G02	ACCELERATOR CABLE	1
40	25799-G01	ACCELERATOR PEDAL ASSEMBLY (INCLUDES ITEMS 41 - 44)	. 1
41	27844-G01	ACCELERATOR PEDAL PAD KIT (INCLUDES ITEMS 42 - 43)	1
42	15766-G1	OVAL RIVET, 3/16" X 3/8" LG	6
43	27512-G01	ACCELERATOR PADAL PAD	1
44	*	ACCELERATOR PEDAL	. 1
45	00827-G8	CARRIAGE BOLT, 1/4-20 X 1" LG	2
46	11027-G2	LOCK NUT, 1/4-20	2
47	00715-G2	BOLT, 5/16 - 18 X 13/16" LG	2
48			
49			
50	72401-G02	CHOKE CONTROL ASSEMBLY (INCLUDES ITEM 51)	1
51	00544-G4	JAM NUT, 5/16 - 24	2
52	00568-G4	LOCK WASHER, 9/16"	1
53	00545-G4	NUT, 9/16-18	1
54			
55	72155-G01	RETAINER	. 1
56	72154-G01	CHOKE CABLE ADAPTER	1
57			
58			
59	25737-G01	CARBURETOR LINKAGE ROD (INCLUDES ITEMS 60 - 62)	. 1
60	25737-G01	ADJUSTING ROD (SHORT)	1

ACCELERATOR

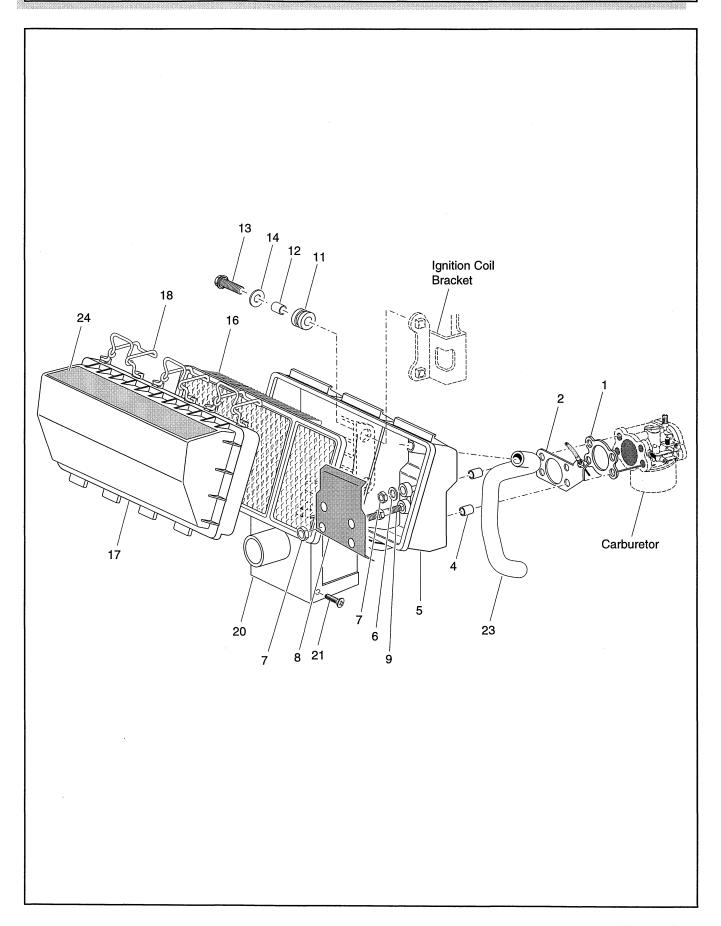
ITEM	PART NO.	1 2 3 4 5 DESCRIPTION Q	атү.
61	24465-G1	BALL JOINT SOCKET	2
62	00526-G4	NUT, #10 - 32	2
63			
64	25760-G01	CARBURETOR LINKAGE BELLCRANK (INCLUDES ITEMS 65 - 72)	1
65	25759-G01	CARBURETOR PIVOT	1
66	23860-G1	BEARING2	2
67	24621-G1	NYLON WASHER, 5/16"	2
68	25768-G01	PIVOT ROD	1
69	12064-G1	PUSH NUT, 5/16"	1
70	24479-G1	BALL JOINT BALL	2
71	00565-G5	LOCK WASHER, #10	2
72	00526-G4	NUT, #10 - 32	2
73	72197-G01	PIVOT BRACKET	1
74	14390-G1	LOCK NUT, 3/8 - 24	1
75	00414-G8	BOLT, 1/4 - 20 X 1" LG	2
76	14390-G4	LOCK NUT, 1/4 - 20	2
77			
78	72254-G01	THROTTLE LINKAGE ROD ASSEMBLY (INCLUDES ITEMS 79 - 81)	1
79	72255-G01	ADJUSTING ROD (LONG)	1
80	24465-G1	BALL JOINT SOCKET	2
81	00526-G4	NUT, #10 - 32	2
82			
83	25702-G01	GOVERNOR PIVOT BRACKET ASSEMBLY (INCLUDES ITEMS 84 - 94)	1
84	25655-G01	BELLCRANK BRACKET	1
85	14390-G1	LOCK NUT, 3/8 - 24	1
86	25763-G01	GOVERNOR PIVOT ASSEMBLY (INCLUDES ITEMS 87 - 94)	1
87	25762-G01	GOVERNOR PIVOT	1
88	23860-G1	BEARING	2
89	24621-G1	NYLON WASHER, 5/16"	2
90	25768-G01	PIVOT ROD	1

ITEM	PART NO.	1 2 3 4 5 DESCRIPTION	QTY.
91	12064-G1	PUSH NUT, 5/16"	. 1
92	24479-G1	BALL JOINT BALL	. 2
93	00565-G5	LOCK WASHER, #10	. 2
94	00526-G4	NUT, #10 - 32	. 2
95			
96	00276-G6	BOLT, 5/16 - 24 X 3/4" LG	. 2
97	00565-G8	LOCK WASHER, 5/16"	. 2
98			
99	25737-G03	GOVERNOR LINKAGE ROD (INCLUDES ITEMS 100 - 102)	. 1
100	23722-G1	ADJUSTING ROD	. 1
101	24465-G1	BALL JOINT SOCKET	. 2
102	00526-G4	NUT, #10 - 32	. 2
103			
104	25690-G01	GOVERNOR BELLCRANK ASSEMBLY (INCLUDES ITEMS 105 - 117)	. 1
105	25765-G01	GOVERNOR BELLCRANK	. 1
106	24479-G1	BALL JOINT BALL	. 1
107	00734-G5	LOCK NUT, #10 - 32	. 1
108	14390-G4	LOCK NUT, 1/4 - 20	. 1
109	22751-G2	GOVERNOR BRACKET ASSEMBLY (INCLUDES ITEMS 110 - 117)	. 1
110	22752-G1	GOVERNOR BRACKET	. 1
111	25274-G1	GOVERNOR ROD	. 1
112	22754-G1	BUSHING	. 1
113	25661-G01	CUP WASHER	. 2
114	23578-G1	COMPRESSION SPRING	. 1
115	22754-G2	BUSHING	. 1
116	23859-G1	GOVERNOR ADJUSTER	. 1
117	00526-G4	NUT, #10-32	. 1
118	00491-G4	SETSCREW, 1/4 - 20 X 1/2" LG	. 2
119	25738-G01	SPRING	. 1
120	25286-G1	SAFETY SEAL, 3/8"	. 1

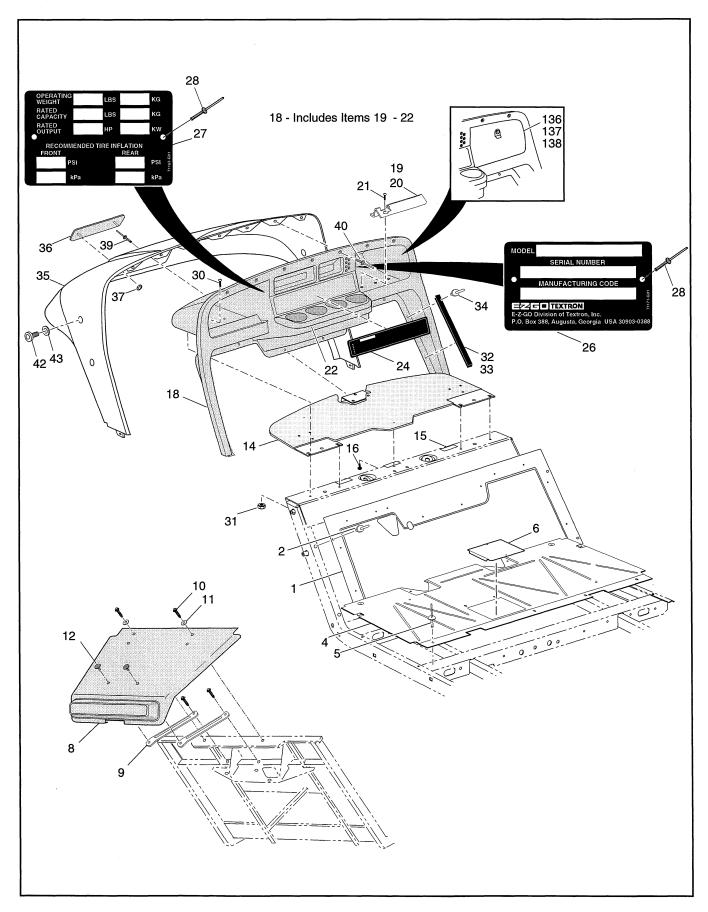
When ordering parts, please specify the model and serial number of the product. * Indicates a component that is not available as an individual part.

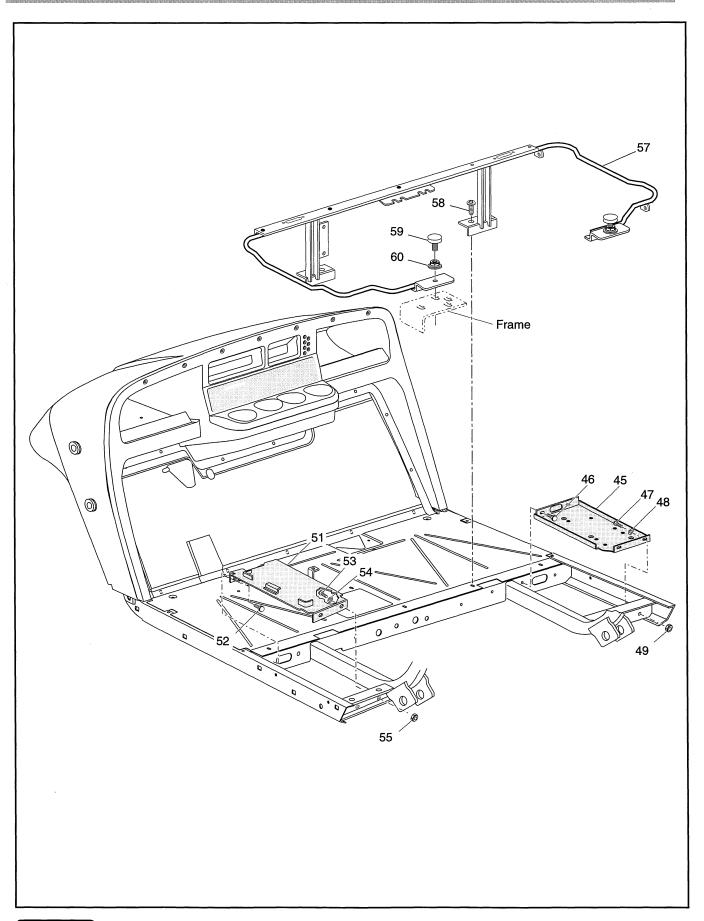
G** Indicates consult Customer Service Department for additional information.

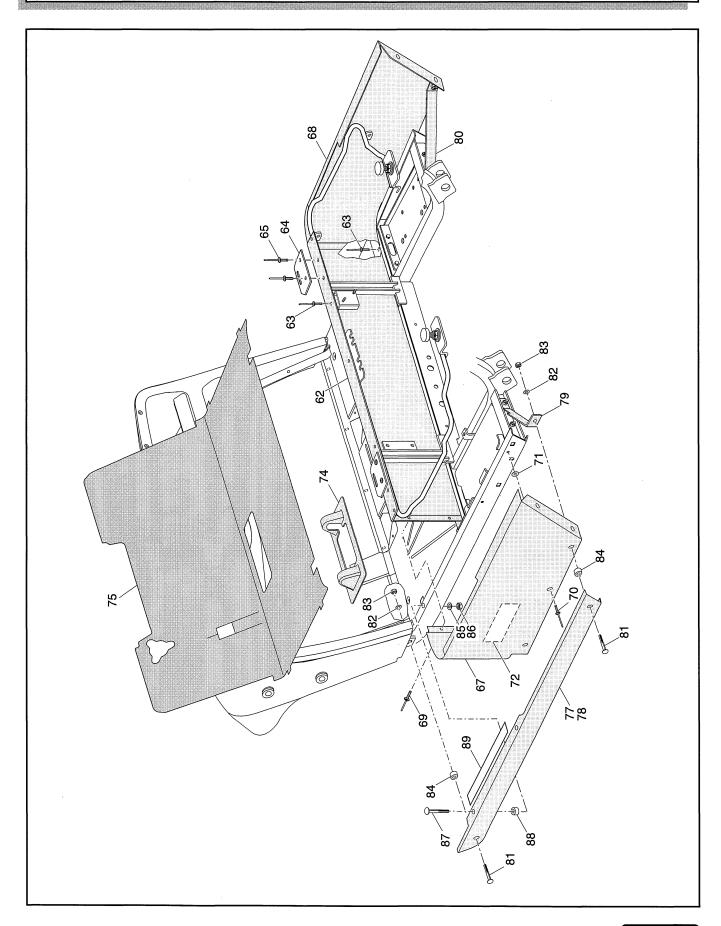
ITEM	PART NO.	1 2 3 4 5 DESCRIPTION	QTY.
121	12064-G3	PUSH NUT, 3/16"	1
122			
123	25653-G01	ACCELERATOR CABLE BRACKET	1
124	26826-G01	LOCK WASHER, 8MM	2
125	26827-G01	NUT, M8 X 1.25MM	2
126			
127	72055-G01	ACCELERATOR CABLE BRACKET	1
128	17618-G1	WIRE TIE	7

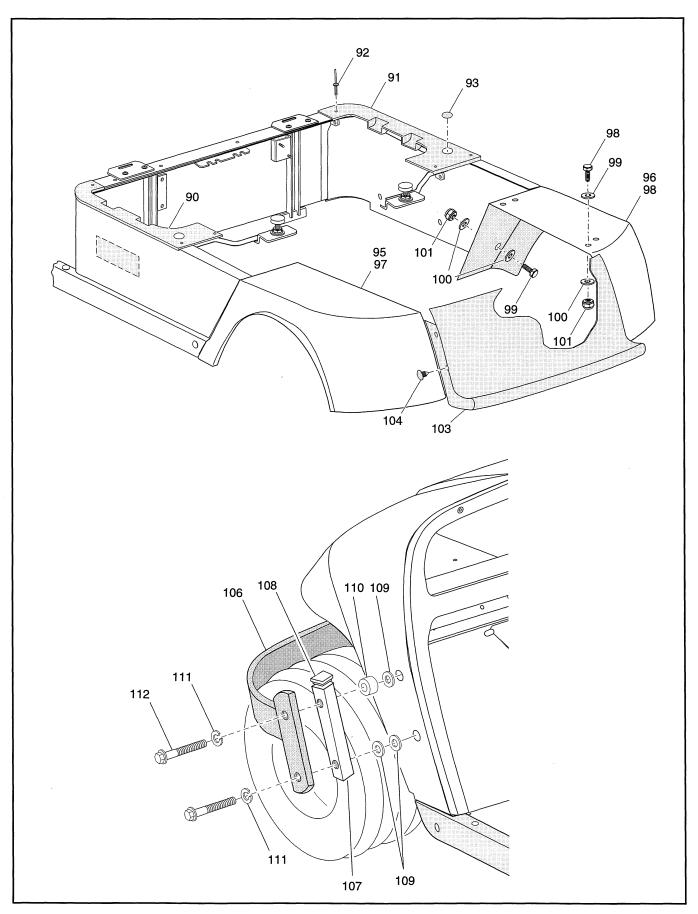


ITEM	PART NO.	1 2 3 4 5 DESCRIPTION	QTY.
1	26727-G01	CARBURETOR / AIR BOX GASKET	2
2	26728-G01	CHOKE BRACKET	1
3			
4	23726-G6	SPACER, 7/16"	4
5	72178-G02	HOUSING	1
6	51400-G1	LOCK WASHER, 6 MM	2
7	13632-G1	NUT, M6 X 1	4
8	72529-G01	BAFFLE	1
9	72514-G01	STUD, M6 X 1 X 39 MM LG	2
10			
11	72147-G01	HOUSING MOUNT GROMMET	2
12	23726-G7	SPACER, 9/16"	2
13	26671-G01	BOLT AND WASHER, M6 X 1 X 30 MM LG	2
14	26701-G01	WASHER, 6.5MM	2
15			
16	72368-G01	AIR FILTER ELEMENT	1
17	72179-G02	AIR FILTER COVER	1
18	72145-G01	LATCH	3
19			
20	72146-G02	INLET COVER	1
21	00614-G5	SCREW, #8 - 18 X 5/8" LG.	6
22			
23	72151-G01	PCV HOSE	1
24	74093-G01	LABEL (WARNING)	1

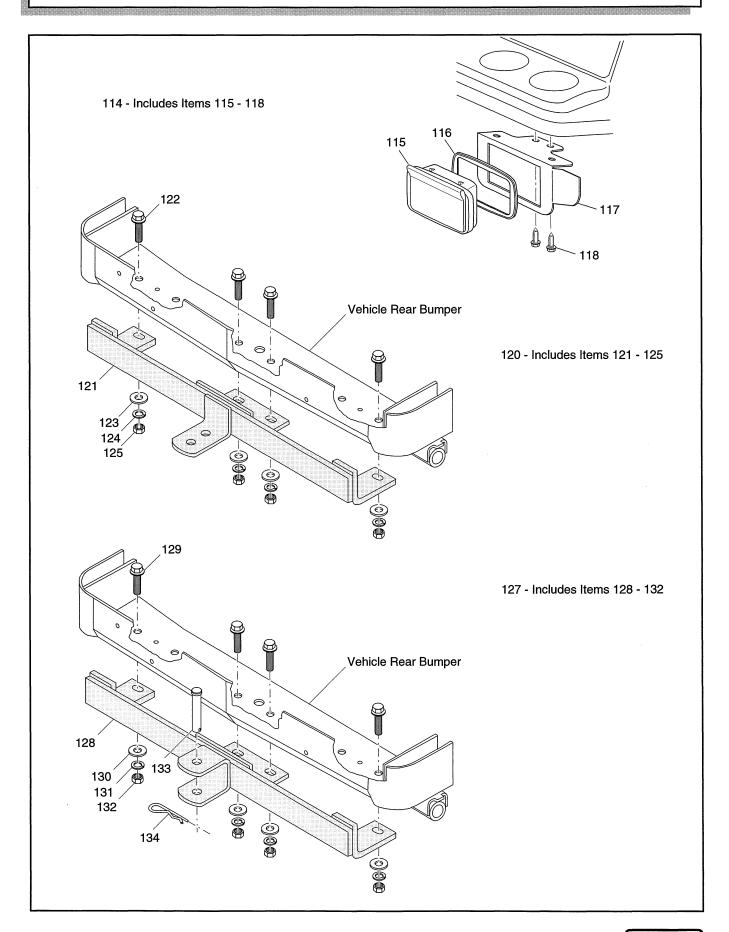








Gasoline Vehicle



ITEM	PART NO.	1 2 3 4 5 DESCRIPTION	QTY.
1	70047-G01	UPPER FLOORPAN	1
2	14601-G11	RIVET, 3/16" X 9/16" LG	9
3			
4	70451-G01	LOWER FLOORPAN	1
5	14601-G11	RIVET, 3/16" X 9/16" LG	7
6	70452-G01	ACCESS COVER	1
7			
8	27166-G02	FRONT SHIELD	1
9	71015-G01	FRONT SHIELD BRACE	2
10	01038-G01	SCREW, 1/4 - 20 X 1/2" LG	4
11	16469-G7	WASHER, 1/4"	2
12	16816-G2	RATCHET FASTENER, 1/4" X 3/4"	2
13			
14	71143-G01	SPLASH PANEL ASSEMBLY	1
15	27919-G02	FOAM TAPE, 3/4" X 2" LG	3
16	16816-G2	RATCHET FASTENER, 1/4" X 3/4"	1
17			
18	71151-G01	INSTRUMENT PANEL ASSEMBLY (INCLUDES ITEMS 19 - 22)	1
19	71153-G01	BALL DEFLECTOR (PASSENGER SIDE)	1
20	71154-G01	BALL DEFLECTOR (DRIVER SIDE)	1
21	00614-G5	SCREW, #8 - 18 X 5/8" LG	6
22	71158-G01	INSTRUMENT PANEL INSERT (FOUR CUP)	1
23			
24	71177-G01	LABEL (SAFETY)	1
25			
26	*	SERIAL NUMBER PLATE	1
27	*	CAPACITY PLATE	1
28	10570-G9	RIVET, 1/8 X 11/32" LG	4
29			
30	00740-G4	SCREW, #10 - 32 X 1/2" LG	4

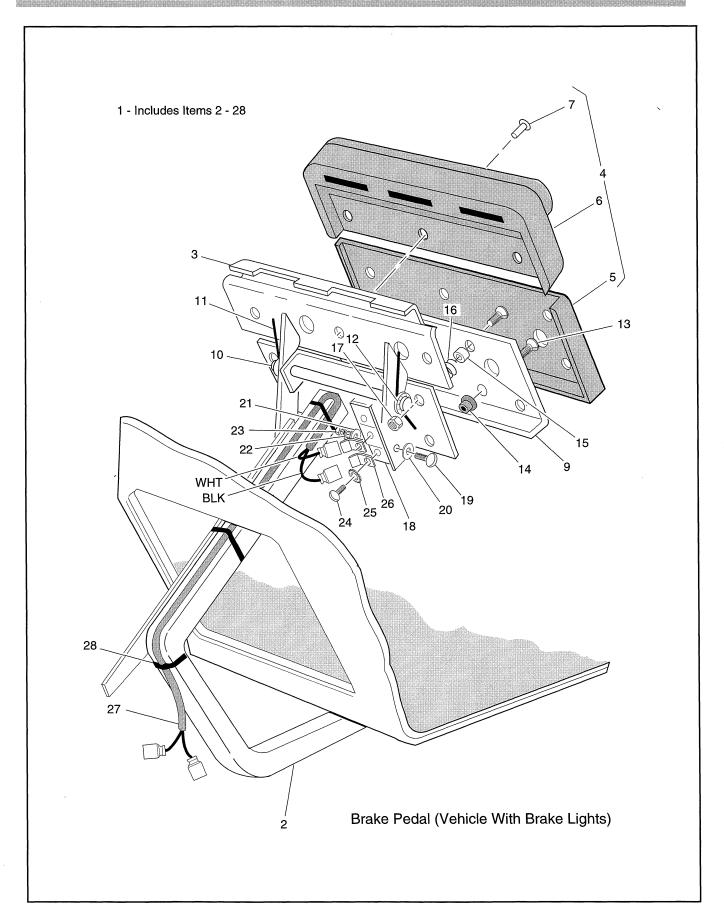
Gasoline Vehicle

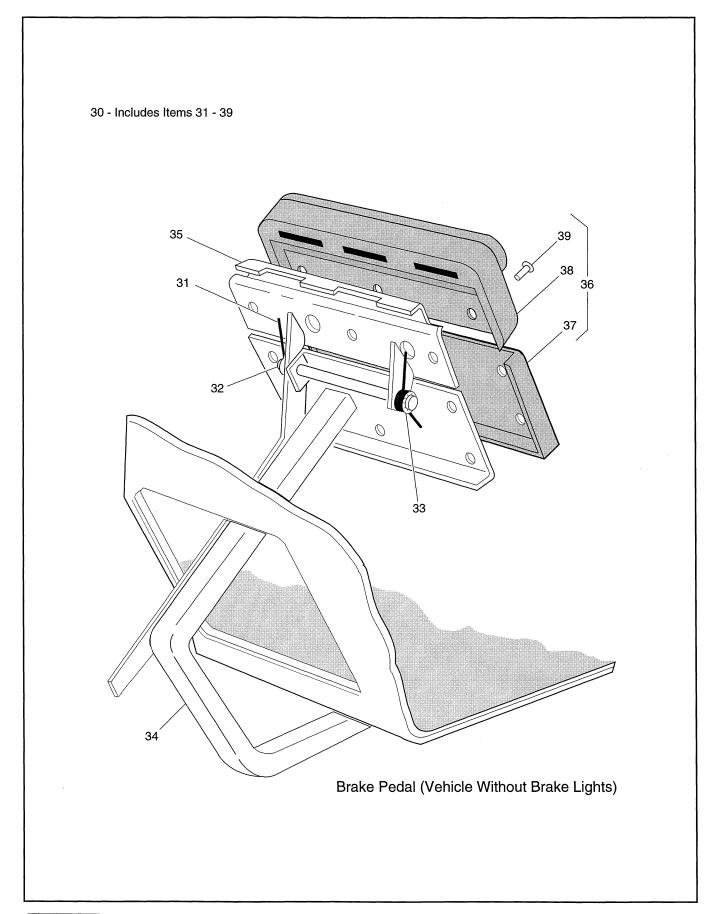
ITEM	PART NO.	1 2 3 4 5 DESCRIPTION	QTY.
31	00921-G8	NUT, #10 - 32	4
32	71115-G01	VINYL TRIM	1
33			
34	14601-G13	RIVET, 5/32" X 9/16" LG	10
35	71051-G**	COWL	1
36	71037-G02	NAMEPLATE (E-Z-GO)	1
37	12064-G3	PUSHNUT, 3/16"	2
38			
39	14601-G13	RIVET, 5/32" X 9/16" LG	2
40	71055-G01	RIVET, 3/16" X 3/8" LG	7
41			
42	71056-G01	BOLT, 5/16 - 18 X 5/8" LG	4
43	00570-G2	WASHER, 5/16"	4
44			
45	70244-G02	SPLASH PANEL	1
46	00715-G2	BOLT, 5/16 - 18 X 13/16" LG	2
47	00438-G8	BOLT, 5/16 - 18 X 1" LG	2
48	00559-G8	WASHER, 5/16"	2
49	11098-G6	LOCK NUT, 5/16 - 18	2
50			
51	70245-G01	BATTERY TRAY	1
52	00715-G2	BOLT, 5/16 - 18 X 13/16" LG	2
53	00438-G8	BOLT, 5/16 - 18 X 1" LG	2
54	00571-G2	WASHER, 5/16"	2
55	11098-G6	LOCK NUT, 5/16 - 18	2
56			
57	70384-G01	SEAT FRAME	. 1
58	70200-G01	SCREW, 3/8 - 16 X 1/4" LG	. 2
59	70113-G01	ADJUSTABLE BUMPER	. 2
60	11027-G1	LOCK NUT, 5/16 - 18	. 2

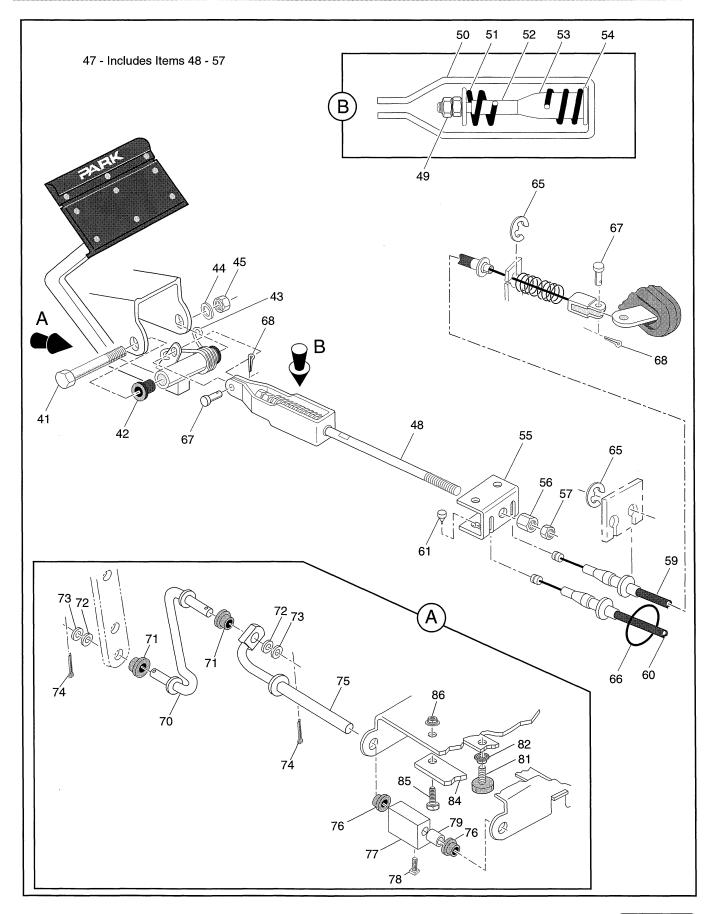
ITEM	PART NO.	1 2 3 4 5 DESCRIPTION	QTY.
61			
62	71379-G**	SEAT WRAP PANEL	1
63	10570-G10	RIVET, 5/32 X 9/16" LG	8
64	71609-G01	SEAT HINGE PLATE	2
65	10570-G11	RIVET, 3/16 X 3/4" LG	4
66			
67	71674-G**	SIDE PANEL (DRIVER SIDE)	1
68	71674-G**	SIDE PANEL (PASSENGER SIDE)	1
69	10570-G10	RIVET, 5/32" X 9/16" LG	4
70	10570-G12	RIVET, 1/4" X 1/2" LG	4
71	16469-G7	WASHER, 1/4"	4
72	34898-G01	DECAL (WORKHORSE 1200G)	2
73			
74	70135-G01	PEDAL PIVOT COVER	1
75	70048-G06	FLOORMAT	1
76			
77	71439-G01	ROCKER PANEL (DRIVER SIDE)	1
78	71439-G02	ROCKER PANEL (PASSENGER SIDE)	1
79	71440-G01	BRACE (DRIVER SIDE)	1
80	71440-G02	BRACE (PASSENGER SIDE)	1
81	00789-G2	SCREW, #10 - 24 X 1 1/4" LG	4
82	00660-G5	WASHER, #10	4
83	11098-G7	LOCK NUT, #10 - 24	4
84	19247-G3	SPACER (9/32")	4
85	00559-G7	WASHER, 1/4"	4
86	14390-G4	LOCK NUT, 1/4 - 20	4
87	16705-G1	SCREW, 1/4 - 20 X 1" LG	4
88	23726-G2	SPACER (1/4")	4
89	71764-G01	SILL PLATE TREAD	2
90	71588-G01	SEAT FILLER PANEL (DRIVER SIDE)	. 1

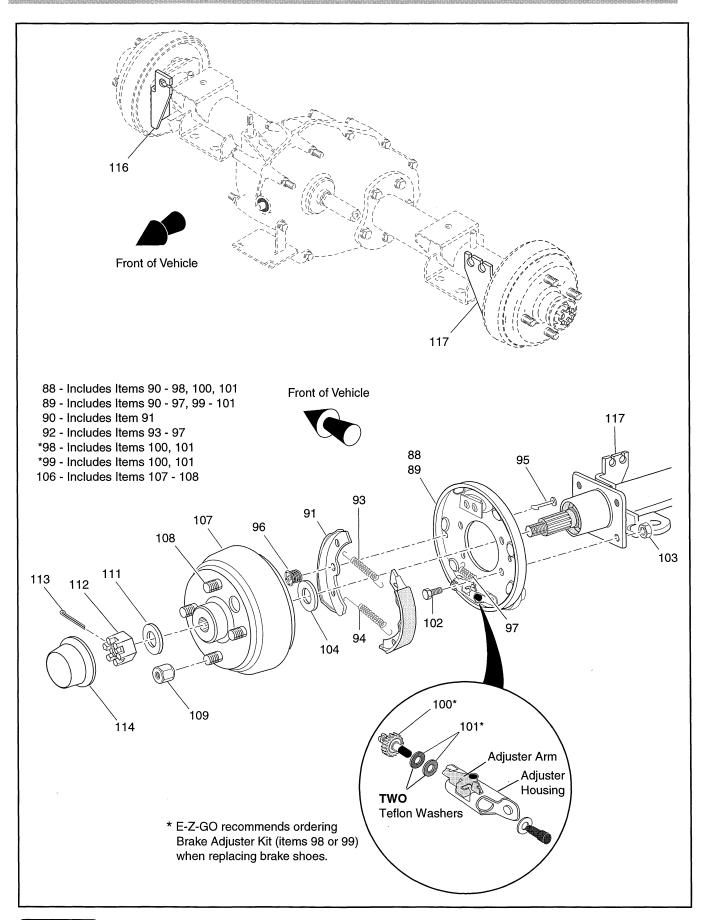
ITEM	PART NO.	1 2 3 4 5 DESCRIPTION	QTY.
91	71588-G02	SEAT FILLER PANEL (PASSENGER SIDE)	1
92	10570-G10	RIVET, 5/32" X 9/16" LG	6
93	20271-G3	PLUG (VEHICLES WITHOUT TOP)	2
94			
95	71586-G01	FENDER (DRIVER SIDE)	1
96	71586-G02	FENDER (PASSENGER SIDE)	1
97	71586-G03	FENDER WITH TAILLIGHT (DRIVER SIDE)	1
98	71586-G04	FENDER WITH TAILLIGHT (PASSENGER SIDE)	1
99	00414-G7	BOLT, 1/4 - 20 X 7/8" LG	12
100	00559-G7	WASHER, 1/4"	24
101	14390-G4	LOCK NUT, 1/4 - 20	12
102			1
103	71587-G01	REAR PANEL	1
104	71055-G01	RIVET, 3/16" X 3/8" LG	4
105			
106	74040-G01	BUMPER	1
107	74037-G01	SPACER TUBE	2
108	19859-G1	TUBE CAP	2
109	00570-G2	WASHER, 5/16"	6
110	75048-G01	SPACER	2
111	00905-G8	LOCK WASHER, 5/16"	4
112	01035-G02	BOLT, 5/16 - 18 X 2 1/2" LG	4
113			
114	75109-G02	ASH TRAY KIT (INCLUDES ITEMS 115 - 118)	1
115	27731-G01	ASH TRAY	1
116	27736-G01	GASKET	1
117	75108-G01	BRACKET	1
118	00100-G4	SCREW, #10-16 X 1/2" LG	4
119			
120	75326-G02	BALL HITCH KIT (INCLUDES ITEMS 121 - 125)	1

ITEM	PART NO.	1 2 3 4 5 DESCRIPTION	QTY.
121	75324-G01	HITCH	1
122	13437-G5	LOCK SCREW, 3/8-16 X 1 1/2" LG	4
123	00571-G3	WASHER, 3/8"	4
124	00566-G1	LOCK WASHER, 3/8"	4
125	00532-G5	NUT, 3/8-16	4
126	·		
127	75327-G02	CLEVIS HITCH KIT (INCLUDES ITEMS 128 - 132)	1
128	75325-G01	HITCH	1
129	13437-G5	LOCK SCREW, 3/8-16 X 1 1/2" LG	4
130	00571-G3	WASHER, 3/8"	4
131	00566-G1	LOCK WASHER, 3/8"	4
132	00532-G5	NUT, 3/8-16	4
133	14443-G7	CLEVIS PIN,1/2" X 2 1/2" LG	1
134	19314-G1	COTTER PIN, 2 1/2" LG	1
135			
136	75459-G01	GLOVE BOX DOORS (BOTH SIDES)	1
137	75459-G02	GLOVE BOX DOOR (DRIVER SIDE)	1
138	75459-G03	GLOVE BOX DOOR (PASSENGER SIDE)	1









ITEM	PART NO.	1 2 3 4 5 DESCRIPTION	QTY.
1	70263-G01	BRAKE PEDAL ASSEMBLY (WITH BRAKE LIGHTS) (INCLUDES ITEMS 2 - 28)	1
2	*	BRAKE PEDAL	1
3	70265-G01	PARK BRAKE PEDAL	1
4	70274-G01	BRAKE/PARK BRAKE PEDAL PAD KIT (INCLUDES ITEMS 5 - 7)	1
5	*	SERVICE BRAKE PAD	1
6	*	PARK BRAKE PAD	1
7	15766-G1	OVAL RIVET, 3/16 x 3/8" LG	9
8			
9	*	SERVICE BRAKE PEDAL PLATE	1
10	15932-G2	PIVOT PIN	1
11	11737-G1	TORSION SPRING	2
12	12064-G1	PUSHNUT, 5/16"	1
13	00737-G8	SCREW, #10 - 24 X 1" LG	4
14	00739-G1	RUBBER NUT, #10 - 24	2
15	22362-G3	BRAKE PEDAL STANDOFF	2
16	27137-G01	CONICAL SPRING	2
17	11098-G7	LOCK NUT, #10 - 24	2
18	10606-G8	MICRO SWITCH	1
19	00645-G2	SCREW, #6 - 32 X 1 1/4" LG	2
20	00559-G5	WASHER, #10	2
21	00559-G3	WASHER, #6	. 2
22	00565-G3	LOCK WASHER, #6	. 2
23	00525-G5	NUT, #6 - 32	. 2
24	*	BRASS SCREW	. 2
25	00567-G3	LOCK WASHER, #6	. 6
26	14628-G1	FASTON TAB	. 2
27	24605-G1	WIRE HARNESS (BRAKE LIGHT)	. 1
28	17618-G1	WIRE TIE	. 3
29			

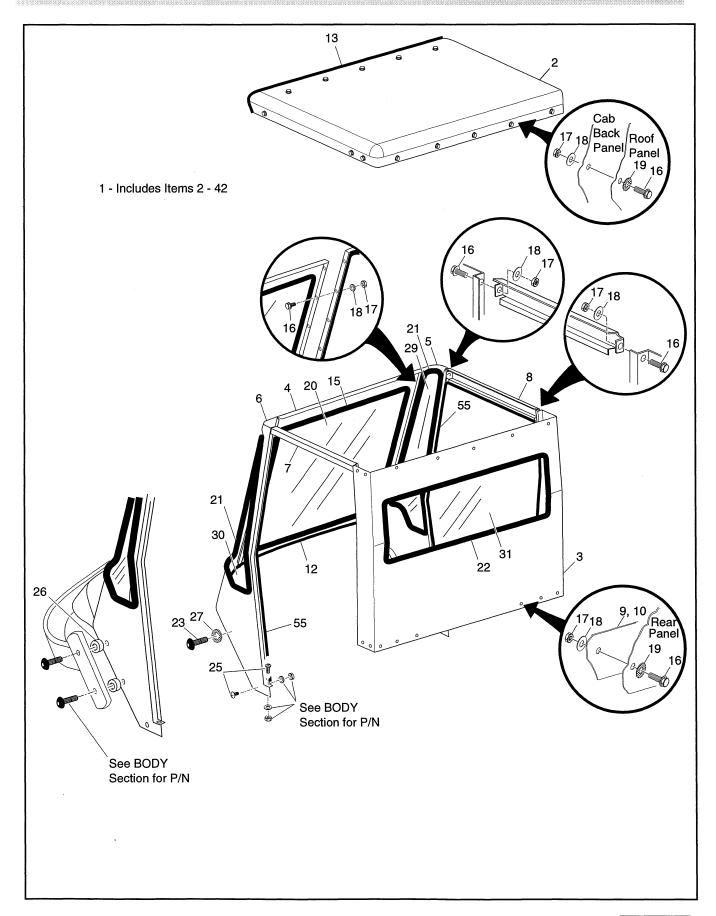
ITEM	PART NO.	1 2 3 4 5 DESCRIPTION	QTY.
30	70264-G01	BRAKE PEDAL ASSEMBLY (WITHOUT BRAKE LIGHTS) (INCLUDES ITEMS 31 - 39)	1
31	11737-G1	TORSION SPRING	
32	15932-G2	PIVOT PIN	1
33	12064-G1	PUSHNUT, 5/16"	1
34	*	BRAKE PEDAL	1
35	70265-G01	PARK BRAKE PEDAL	1
36	70274-G01	BRAKE/PARK BRAKE PEDAL PAD KIT (INCLUDES ITEMS 37 - 39)	1
37	*	SERVICE BRAKE PAD	1
38	*	PARK BRAKE PEDAL PAD	1
39	15766-G1	OVAL RIVET, 3/16" X 3/8" LG	9
40			
41	70582-G01	SHOULDER BOLT, 3/8 - 16 X 4" LG	1
42	70581-G01	FLANGED BUSHING	2
43	70138-G01	TORSION SPRING	1
44	00643-G1	WASHER, 3/8"	1
45	11098-G5	LOCK NUT, 3/8 - 16	1
46			
47	70272-G04	COMPENSATOR ASSEMBLY (INCLUDES ITEMS 48 - 57)	1
48	25882-G04	LINKAGE ROD	1
49	00532-G4	NUT, 5/16 - 24	2
50	*	YOKE	1
51	23463-G1	COMPRESSION SPRING	1
52	23061-G2	COMPENSATOR STOP TUBE	1
53	17979-G1	BUSHING	1
54.	15121-G1	WASHER, 3/8"	2
55	28082-G01	EQUALIZER BRACKET	1
56	00963-G01	SPHERICAL NUT, 5/16 - 24	1
57	11098-G9	LOCK NUT, 5/16 - 24	1
58			

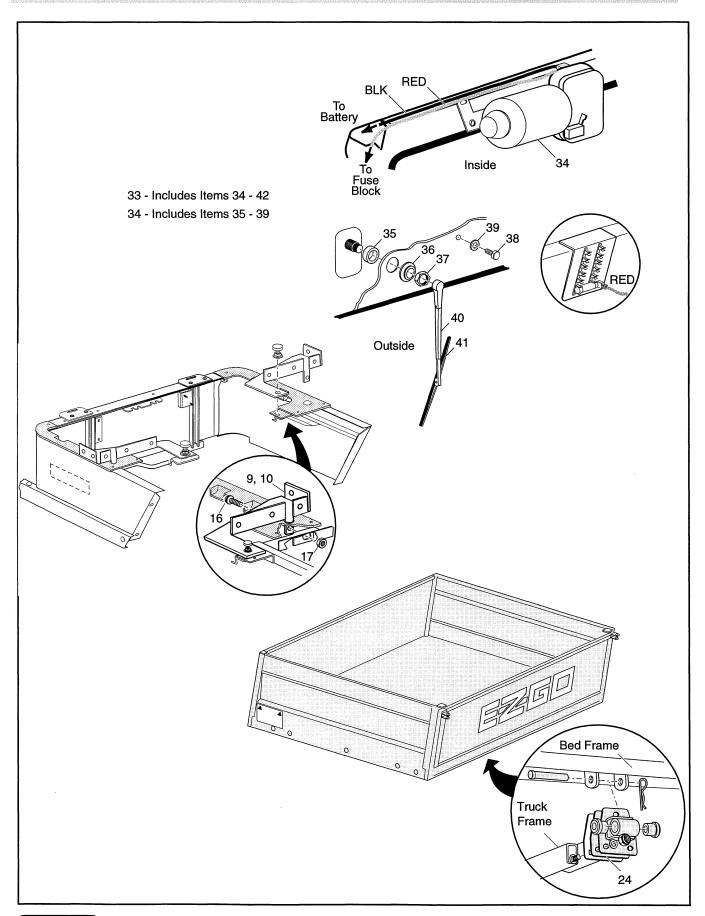
ITEM	PART NO.	1 2 3 4 5 DESCRIPTION	QTY.
59	70349-G02	BRAKE CABLE (PASSENGER SIDE)	1
60	70453-G01	BRAKE CABLE (DRIVER SIDE)	1
61	28083-G01	BRAKE COMPENSATOR BUMPER	2
62			
63			
64			
65	12305-G1	RETAINING RING	4
66	12416-G2	WIRE TIE	2
67	10386-G3	CLEVIS PIN, 5/16" X 1" LG	3
68	10387-G3	COTTER PIN, 3/32" X 3/4" LG	3
69			
70	70097-G01	KICK-OFF LINK	1
71	17838-G1	NYLON BUSHING	2
72	20835-G1	TEFLON WASHER, 3/8"	2
73	00559-G8	WASHER, 5/16"	2
74	10387-G3	COTTER PIN, 3/32" X 3/4" LG	2
75	70098-G01	KICK OFF CAM PIVOT	1
76	10097-G6	FLANGED BEARING	2
77	25103-G1	KICK-OFF CAM	1
78	71215-G01	SETSCREW, 1/4 - 20 X 1/2" LG	2
79	14134-G4	SPACER	1
80			
81	70113-G01	ADJUSTABLE BUMPER	1
82	11027-G1	LOCK NUT, 5/16 - 18	1
83			
84	70080-G01	CATCH BRACKET	1
85	00414-G6	BOLT, 1/4 - 20 X 3/4" LG	2
86	11027-G2	LOCK NUT, 1/4 - 20	2
87			
88	7.2422-G01	BRAKE ASSEMBLY (DRIVER SIDE) (INCLUDES ITEMS 90 - 98, 100, 101)	1

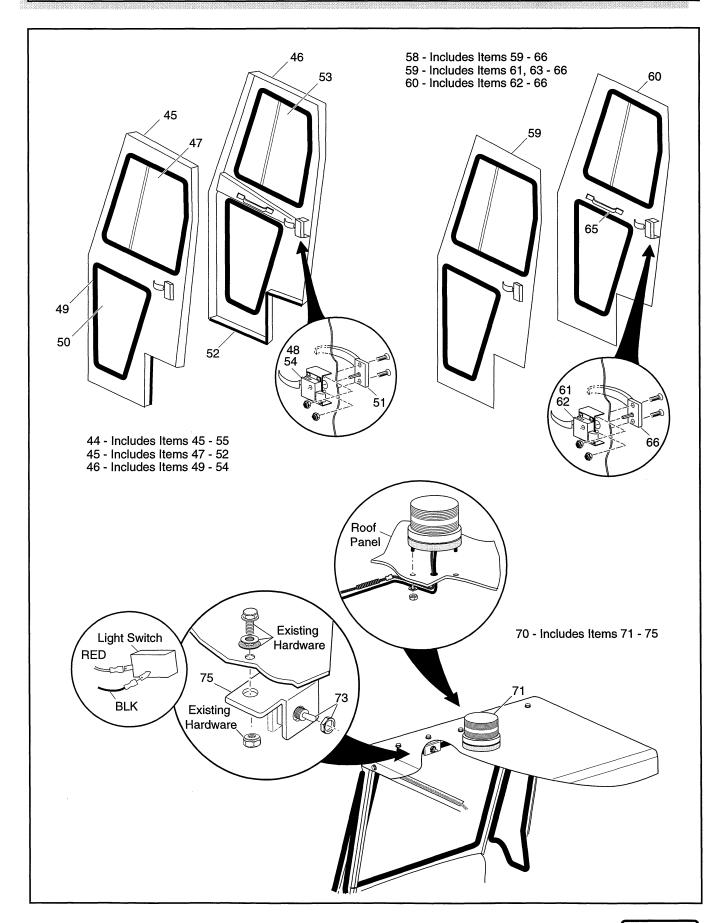
When ordering parts, please specify the model and serial number of the product. * Indicates a component that is not available as an individual part.

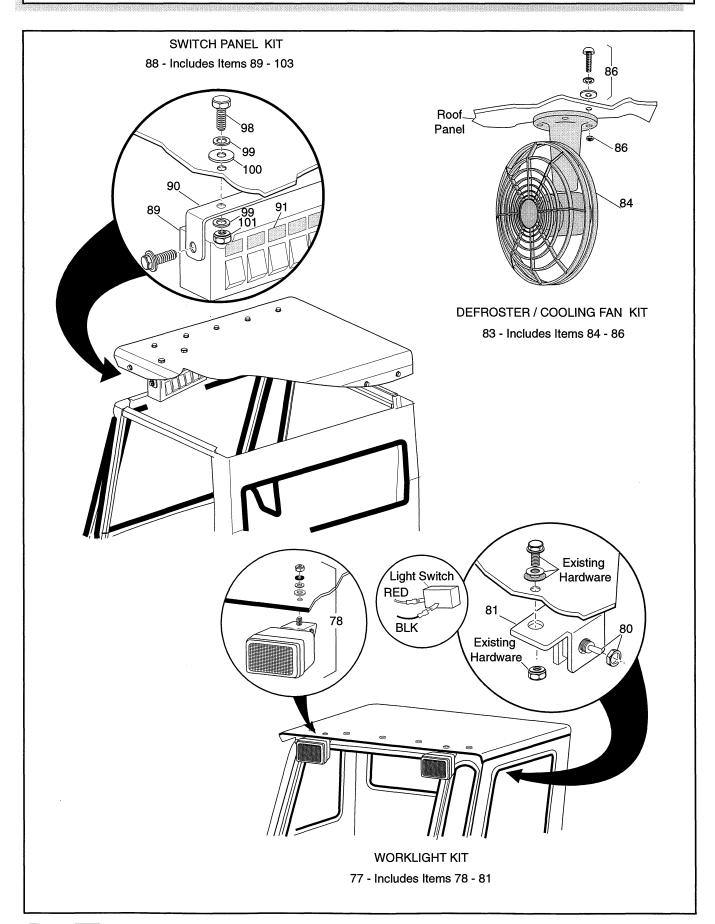
G** Indicates consult Customer Service Department for additional information.

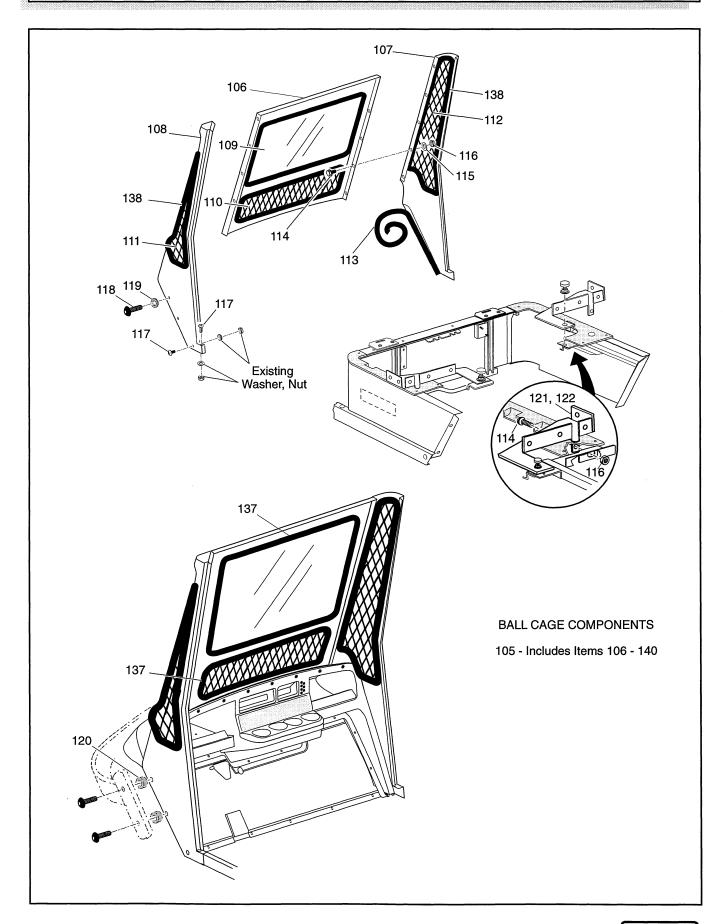
ITEM	PART NO.	1 2 3 4 5 DESCRIPTION	QTY.
89	72422-G02	BRAKE ASSEMBLY (PASSENGER SIDE) (INCL. ITEMS 90 - 97, 99 - 101)	1
90	27945-G01	BRAKE SHOE KIT (INCLUDES ITEM 91)	2
91	*	BRAKE SHOE	2
92	27944-G01	BRAKE SPRING KIT (INCLUDES ITEMS 93 - 97)	2
93	*	UPPER SPRING	1
94	*	LOWER SPRING	1
95	*	PIN	2
96	*	CUP AND SPRING	2
97	*	ADJUSTER SPRING	1
98	72582-G01	BRAKE ADJUSTER KIT (DRIVER SIDE) (INCLUDES ITEMS 100 - 101)	1
99	72582-G02	BRAKE ADJUSTER KIT (PASSENGER SIDE) (INCL. ITEMS 100 - 101)	1
100	*	ADJUSTER	1
101	*	TEFLON WASHER	2
102	17083-G2	BOLT, 5/16 - 24 X 1" LG	8
103	15126-G1	LOCK NUT, 5/16 - 24	8
104	21809-G1	INNER BRAKE DRUM WASHER	2
105			
106	21807-G1	BRAKE DRUM ASSEMBLY (INCLUDES ITEMS 107 - 108)	2
107	*	BRAKE DRUM	1
108	19862-G1	LUG BOLT, 1/2 - 20	4
109	14723-G1	LUG NUT, 1/2 - 20	8
110			
111	21830-G1	OUTER BRAKE DRUM WASHER	2
112	00518-G8	SLOTTED NUT, 3/4 - 16	2
113	10387-G1	COTTER PIN, 1/8" x 1 1/2" LG	2
114	74175-G01	SPINDLE CAP	2
115			
116	72036-G02	BRAKE CABLE BRACKET (PASSENGER SIDE)	1
117	72237-G02	BRAKE CABLE BRACKET (DRIVER SIDE)	1

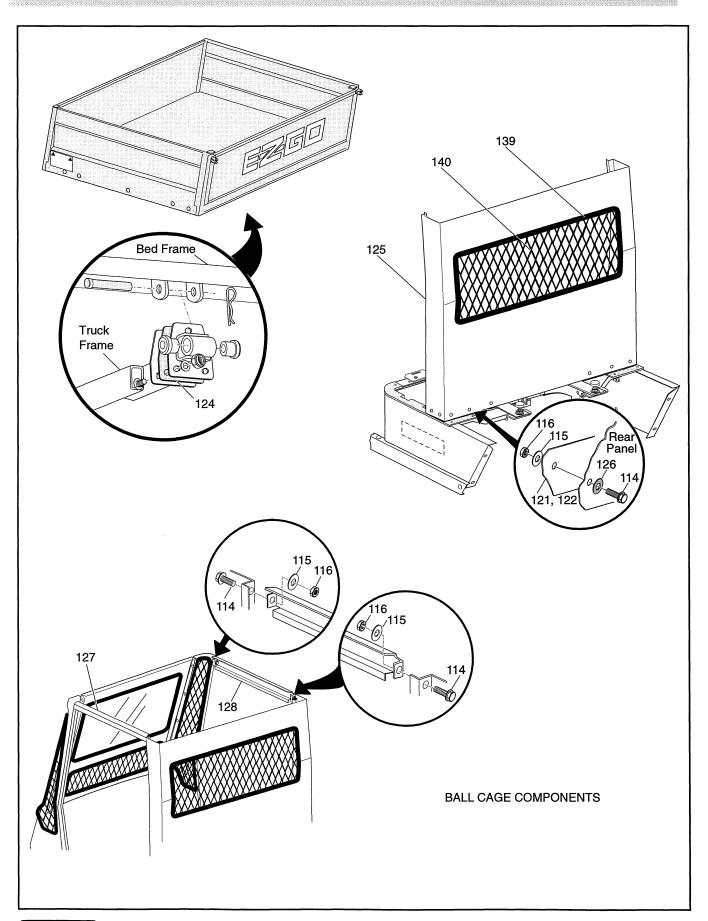


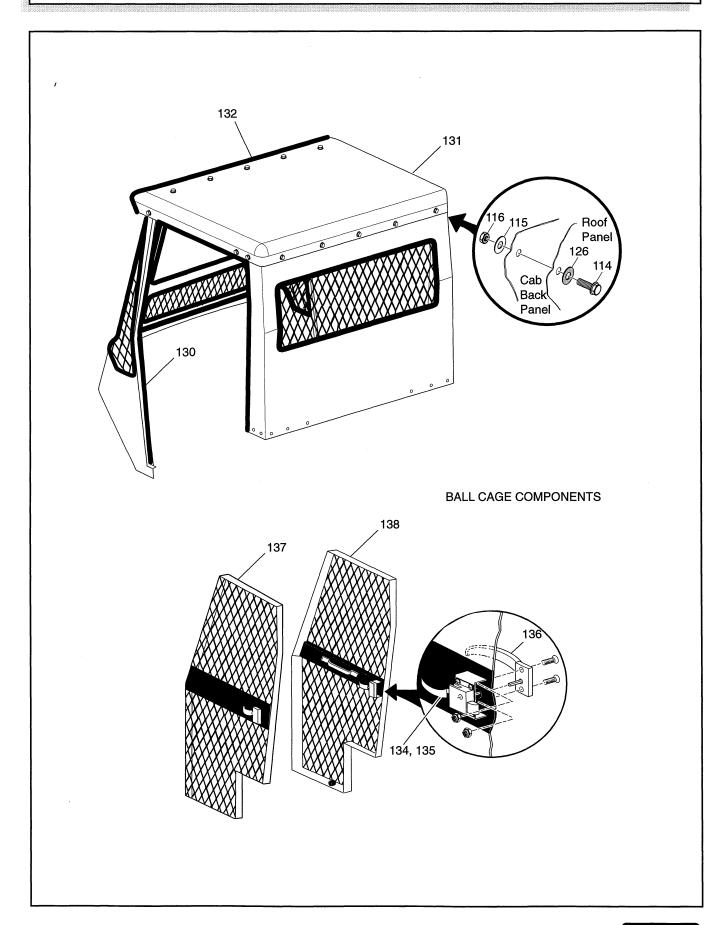


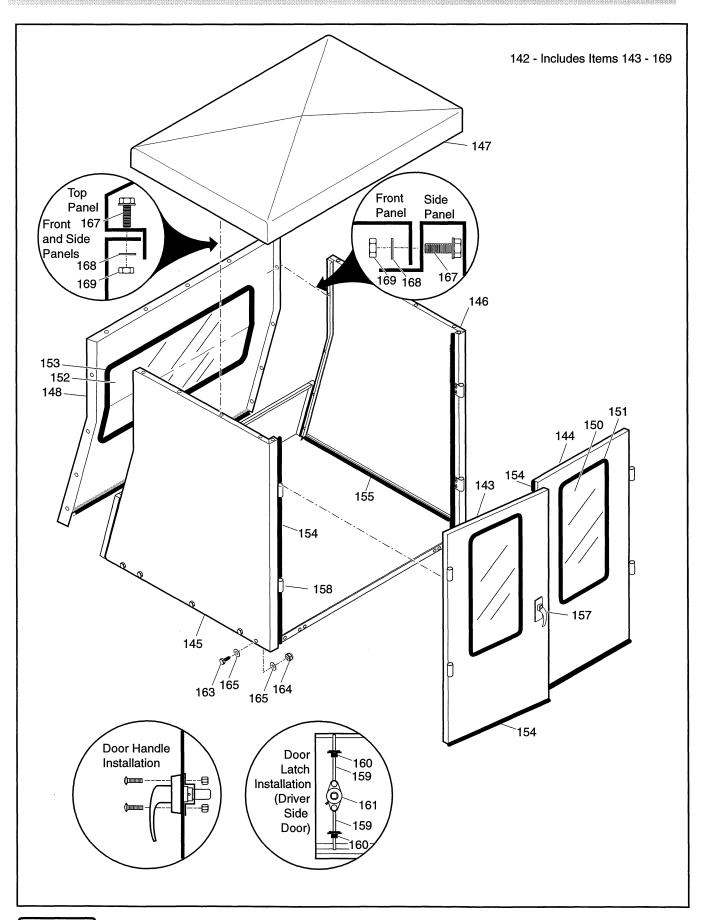












	DARTNO	d o o d s	O-71/
ITEM 1	PART NO. 74240-G0*	1 2 3 4 5 DESCRIPTION STEEL CAB KIT (WITHOUT DOORS) (INCLUDES ITEMS 2 - 42)	QTY.
2	74240-G0*A	ROOF PANEL	
3	74240-G0*B	REAR PANEL	1
4	74240-G0*C	WINDSHIELD PANEL	
5	74240-G0*D	FRONT CORNER PANEL (PASSENGER SIDE)	
6	74240-G0*E	FRONT CORNER PANEL (DRIVER SIDE)	
7	74240-G0*F	RECEIVER (DRIVER SIDE)	
8	74240-G0 F	RECEIVER (PASSENGER SIDE)	
9	74240-G0 G 74240-G0*H	LOWER MOUNTING BRACKET (DRIVER SIDE)	
10	74240-G0 H	LOWER MOUNTING BRACKET (DRIVER SIDE)	
11	74240-G0 1	LOWER MOUNTING BRACKET (PASSENGER SIDE)	1
12	1P004A	EDONE DANIEL COMULACIAL CARLET (OF LO)	4
13	1P004A 1P004D	FRONT PANEL COWL SEAL GASKET (85" LG)	
	120040	ROOF TRIM (50")	1
14	CE00	EDON'T WINDCHIELD MOUNTING CACKET	
15	6E03	FRONT WINDSHIELD MOUNTING GASKET	
16	6E03A	BOLT, 3/8-16 X 7/8" LG	ļ
17	6E03B	LOCK NUT, 3/8-16	
18	6E03C	WASHER, 3/8"	
19	6E03D	NYLON WASHER, 3/8"	l
20	6E03E	FRONT WINDSHIELD GLASS	l
21	6E03H	FRONT CORNER PANEL MOUNTING GASKET	
22	6E03J	REAR PANEL WINDOW MOUNTING GASKET	
23	6E03S	ALLEN BUTTON HEAD BOLT	l
24	6E03T	BED SPACER	2
25	6E03U	BOLT, 1/4-20 X 1 1/2" LG	
26	6E03V	NYLON SPACER, 1/4"	4
27	6E03W	WASHER, 5/16"	4
28			
29	6E05A	FRONT CORNER PANEL WINDOW (PASSENGER SIDE)	
30	6E05B	FRONT CORNER PANEL WINDOW (DRIVER SIDE)	1

ITEM	PART NO.	1 2 3 4 5 DESCRIPTION	QTY.
31	6E05C	REAR PANEL WINDOW	1
32			
33	74244-G01	WINDSHIELD WIPER KIT (INCLUDES ITEMS 34 - 42)	1
34	9PWM85	WIPER MOTOR (INCLUDES ITEMS 35 - 39)	1
35	*	SPACER	1
36	*	SHAFT COVER (SEAL)	1
37	*	NUT	1
38	*	BOLT	1
39	*	WASHER	1
40	9PWA	WIPER ARM	1
41	9PWB	WINDSHIELD WIPER BLADE	1
42	9E003	ELECTRICAL HARDWARE KIT (NOT ILLUSTRATED)	1
43			
44	74241-G0*	STEEL DOOR KIT (INCLUDES ITEMS 45 - 55)	1
45	74241-G0*A	STEEL DOOR (DRIVER SIDE) (INCLUDES ITEMS 47 - 52)	1
46	74241-G0*B	STEEL DOOR (PASSENGER SIDE) (INCLUDES ITEMS 49 - 54)	1
47	6E05D	SLIDING DOOR WINDOW ASSEMBLY (DRIVER SIDE)	1
48	9DHSLL	INSIDE DOOR LATCH (DRIVER SIDE)	1
49	6E03P	LOWER DOOR WINDOW MOUNTING GASKET	1
50	6E05F	LOWER DOOR WINDOW	1
51	9DHOS1	OUTSIDE DOOR HANDLE (KEY LOCKING)	2
52	1P004B	LOWER DOOR SEAL GASKET (43" LG)	1
53	6E05E	SLIDING DOOR WINDOW ASSEMBLY (PASSENGER SIDE)	1
54	9DHSLR	INSIDE DOOR LATCH (PASSENGER SIDE)	1
55	1P004C	DOOR SEAL GASKET (123" LG)	2
56	9P001A	REPLACEMENT DOOR HINGE KIT (NOT ILLUSTRATED)	AR
57			
58	74242-G01	VINYL DOOR KIT (INCLUDES ITEMS 59 - 66)	1
59	9DVK-L	VINYL DOOR (DRIVER SIDE) (INCLUDES ITEMS 61, 63 - 66)	1
60	9DVK-R	VINYL DOOR (PASSENGER SIDE) (INCLUDES ITEMS 62 - 66)	1

ITEM	PART NO.	1 2 3 4 5 DESCRIPTION	QTY.
61	9DHSLL	INSIDE DOOR LATCH (DRIVER SIDE)	1
62	9DHSLR	INSIDE DOOR LATCH (PASSENGER SIDE)	1
63	9DCK	DOOR CHECK (NOT ILLUSTRATED)	1
64	9DSTK1	DOOR STRIKER (NOT ILLUSTRATED)	1
65	9DGH1	DOOR GRAB HANDLE	1
66	9DHOS1	OUTSIDE DOOR HANDLE (KEY LOCKING)	1
67	9PSSHL	REPLACEMENT DOOR HINGE (DRIVER SIDE) (NOT ILLUSTRATED)	1
68	9PSSHR	REPLACEMENT DOOR HINGE (PASSENGER SIDE) (NOT ILLUSTRATED)	1
69			
70	74245-G01	STROBE LIGHT KIT (INCLUDES ITEMS 71 - 75)	1
71	9PSLRL	STROBE LENS	1
72	9E001	ELECTRICAL HARDWARE KIT (NOT ILLUSTRATED)	1
73	9E002	TOGGLE SWITCH	1
74	9PSLRB	REPLACEMENT BULB (NOT ILLUSTRATED)	1
75	9PB001	BRACKET	1
76			
77	74247-G01	WORK LIGHT KIT (INCLUDES ITEMS 78 - 81)	1
78	9LW1A	WORK LIGHT (INCLUDES HARDWARE)	2
79	9E001	ELECTRICAL HARDWARE KIT (NOT ILLUSTRATED)	1
80	9E002	TOGGLE SWITCH	1
81	9PB001	BRACKET	1
82			
83	74248-G01	DEFROSTER / COOLING FAN KIT (INCLUDES ITEMS 84 - 86)	1
84	9PDF	FAN	1
85	9E001	ELECTRICAL HARDWARE KIT (NOT ILLUSTRATED)	1
86	9PFHK	HARDWARE KIT	1
87			
88	74250-G01	SWITCH PANEL KIT (INCLUDES ITEMS 89 - 103)	1
89	9PSF1-001	SWITCH PANEL	1
90	9PSF1-002	MOUNTING BRACKET AND HARDWARE	1

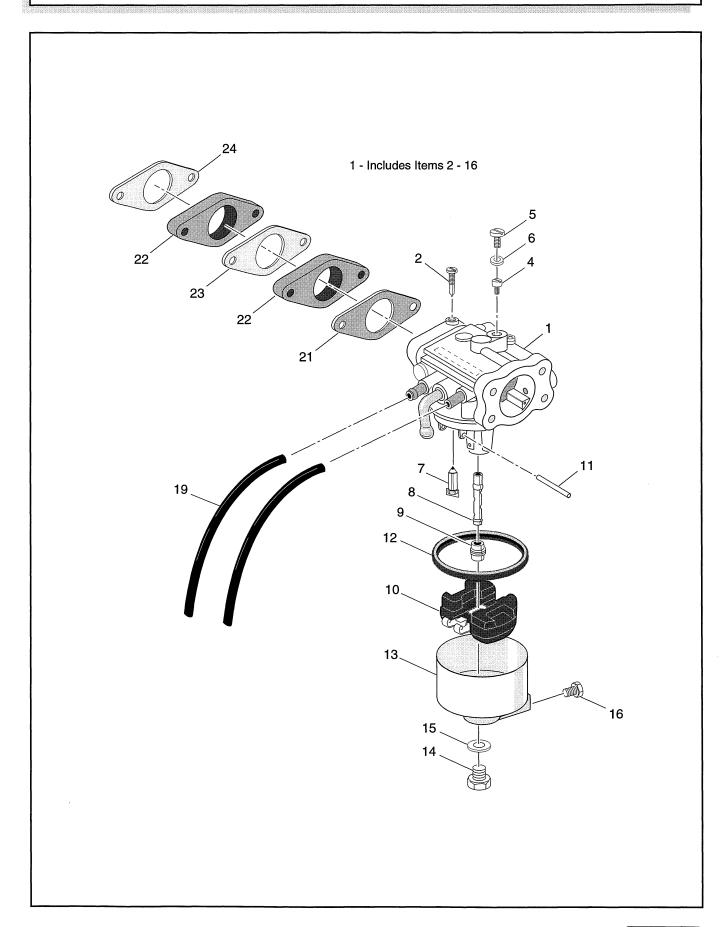
ITEM	PART NO.	1 2 3 4 5 DESCRIPTION	QTY.
91	9PSF1-003	ADHESIVE LABELS	. 1
92	9PSF1-004	3 AMP FUSE (NOT ILLUSTRATED)	. 2
93	9PSF1-005	5 AMP FUSE (NOT ILLUSTRATED)	. 3
94	9PSF1-006	7.5 AMP FUSE (NOT ILLUSTRATED)	. 1
95	9PSF1-007	FLEX LOOM, 5/8" X 10" LG (NOT ILLUSTRATED)	. 1
96	9PSF1-008	4-WAY BASE TIE (NOT ILLUSTRATED)	6
97	9PSF1-009	WIRE TIE (NOT ILLUSTRATED)	. 14
98	9PSF1-010	BOLT, 1/4-20 X 7/8" LG	. 2
99	9PSF1-011	WASHER, 1/4"	. 4
100	9PSF1-012	NYLON WASHER, 1/4"	. 2
101	9PSF1-013	LOCK NUT, 1/4-20	. 2
102	9PSF1-014	10 GA WIRE (RED, 8" LG) (NOT ILLUSTRATED)	. 1
103	9PSF1-015	10 GA WIRE (BLACK, 8" LG) (NOT ILLUSTRATED)	1
104			
105	74243-G01	BALL PICKER CAGE KIT (INCLUDES ITEMS 106 - 140)	. 1
106	74243G0*C	FRONT PANEL	. 1
107	74243G0*D	FRONT CORNER PANEL (PASSENGER SIDE)	. 1
108	74243G0*E	FRONT CORNER PANEL (DRIVER SIDE)	. 1
109	6E04A	WINDSHIELD (LEXAN)	. 1
110	6E04B	EXPANDED METAL FRONT WINDSHIELD PANEL	. 1
111	6E04C	EXPANDED METAL FRONT CORNER PANEL(DRIVER SIDE)	. 1
112	6E04D	EXPANDED METAL FRONT CORNER PANEL(PASSENGER SIDE)	. 1
113	1P004A	FRONT PANEL COWL SEAL GASKET (85")	. 1
114	6E03A	BOLT, 3/8 - 16 X 7/8" LG	. 44
115	6E03C	WASHER, 3/8"	. 44
116	6E03B	LOCK NUT, 3/8 - 16	. 44
117	6E03U	BOLT, 1/4 - 20 X 1 1/2" LG	4
118	6E03S	ALLEN HEAD BUTTON BOLT	4
119	6E03W	WASHER, 5/16"	4
120	6E03V	NYLON SPACER, 1/4", (FOR USE WITH FRONT BUMPER ONLY)	4

ITEM	PART NO.	1 2 3 4 5 DESCRIPTION	QTY.
121	74243-G0*J	LOWER MOUNTING BRACKET (DRIVER SIDE)	1
122	74243-G0*K	LOWER MOUNTING BRACKET (PASSENGER SIDE)	1
123			
124	6E03T	BED SPACER	2
125	74243-G0*B	REAR PANEL	1
126	6E03D	NYLON, WASHER 3/8"	26
127	74243-G0*F	RECEIVER (DRIVER SIDE)	1
128	74243-G0*G	PASSENGER SIDE RECEIVER (PASSENGER SIDE)	1
129			
130	1P004C	DOOR SEAL GASKET (121" LG)	2
131	74243-GO*A	ROOF PANEL	1
132	1P004D	ROOF TRIM (50")	1
133			
134	9DHSLL	INSIDE DOOR LATCH (DRIVER SIDE)	1
135	9DHSLR	INSIDE DOOR LATCH (PASSENGER SIDE)	1
136	9DHOS1	OUTSIDE DOOR HANDLE, KEY LOCKING	2
137	74243-G0*H	STEEL DOOR (DRIVER SIDE)	1
138	74243-G0*L	STEEL DOOR (PASSENGER SIDE)	1
139	6E04A1	WINDSHIELD / WINDOW MOUNTING GASKET (BULK)	AR
140	6E04E	REAR PANEL EXPANDED METAL WINDOW	1
141			
142	28361-G01	VAN BOX (INCLUDES ITEMS 143 - 169)	1
143	28361-G01A	REAR DOOR (DRIVER SIDE)	1
144	28361-G01B	REAR DOOR (PASSENGER SIDE)	1
145	28361-G01C	SIDE PANEL (DRIVER SIDE)	1
146	28361-G01D	SIDE PANEL (PASSENGER SIDE)	1
147	28361-G01E	ROOF	1
148	28361-G01F	FRONT PANEL	1
149			
150	1P002A	REPLACEMENT REAR DOOR WINDOW	2

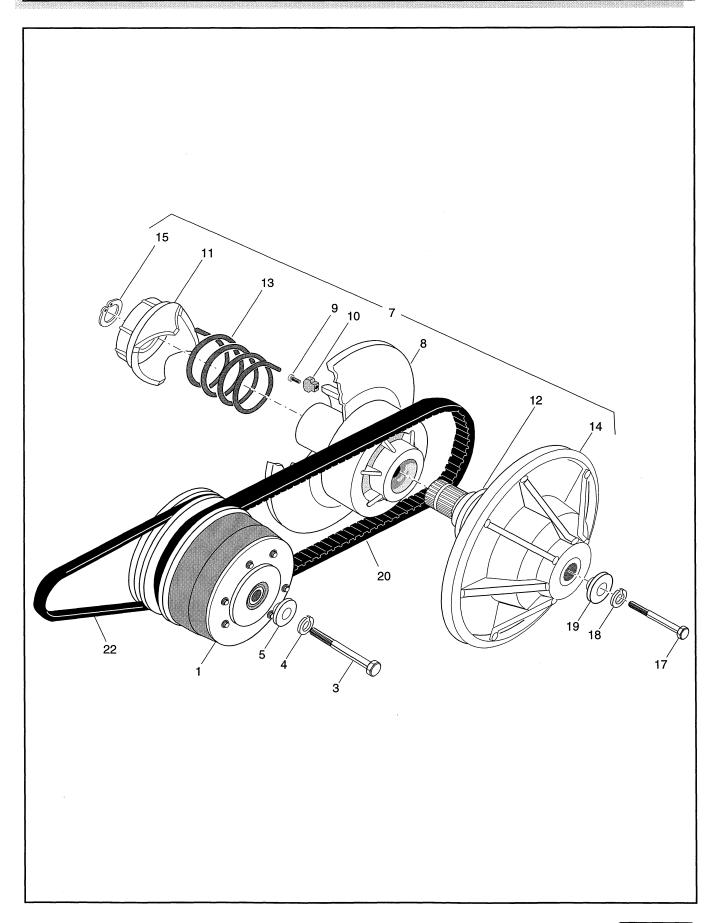
Gasoline Vehicle

CABS AND VAN BOX

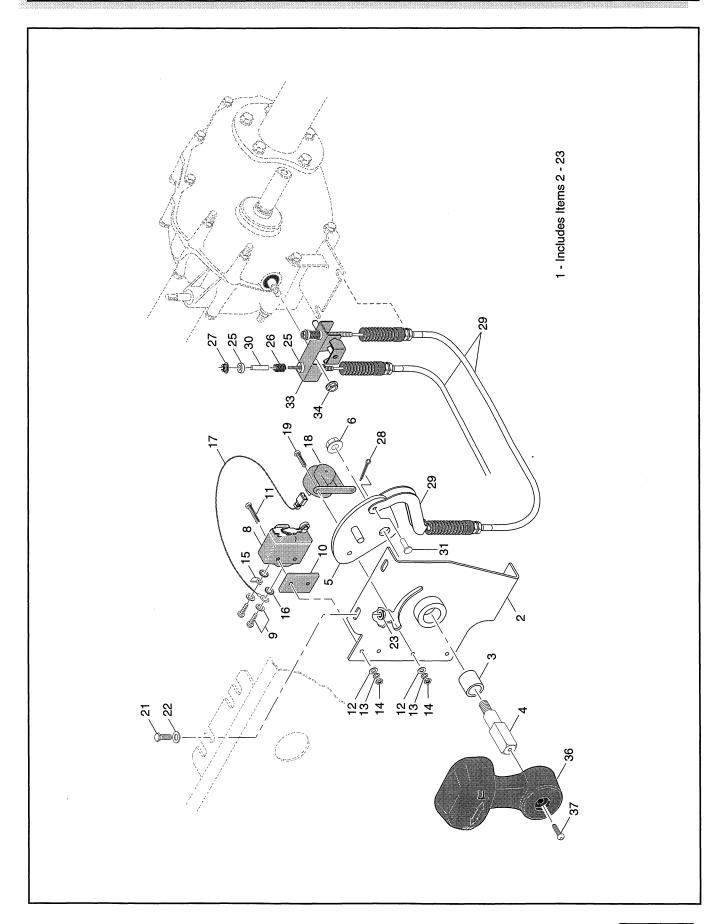
ITEM	PART NO.	1 2 3 4 5 DESCRIPTION	QTY.
151	1P002B	MOUNTING GASKET FOR REAR DOOR WINDOW	. 2
152	1P002C	REPLACEMENT FRONT PANEL WINDOW	. 1
153	1P002D	MOUNTING GASKET FOR FRONT PANEL WINDOW	. 1
154	1P002E	DOOR SEAL GASKET (196")	. 1
155	1P002F	FLOOR SEAL GASKET (123")	. 1
156			
157	9DHOS1	OUTSIDE DOOR HANDLE (KEY LOCKING)	. 1
158	9P001A	REPLACEMENT DOOR HINGE KIT (INCLUDING HARDWARE)	4
159	9P001B	DOOR LATCH RODS	2
160	9P001C	PLASTIC ROD GUIDES	. 2
161	9P001D	LATCH ROD SWIVEL CAM (WITH SET SCREW)	. 1
162			
163	6B01A	BOLT, 1/4-20 X 7/8" LG	10
164	6B01B	LOCK NUT, 1/4-20	10
165	6B01C	WASHER, 1/4"	20
166			
167	6E01A	BOLT, 3/8-18 X 7/8" LG	23
168	6E01B	WASHER, 3/8"	23
169	6E01C	LOCK NUT, 3/8-16	23



ITEM	PART NO.	1 2 3 4 5 DESCRIPTION	QTY.
1	72558-G01	CARBURETOR ASSEMBLY (INCLUDES ITEMS 2 - 16)	. 1
2	*	PILOT SCREW	. 1
3			
4	26649-G05	PILOT JET, #46P	. 1
5	26841-G01	PLUG	. 1
6	26731-G01	BOWL SCREEN GASKET	1
7	26647-G01	NEEDLE VALVE	1
8	26837-G01	MAIN NOZZLE	. 1
9	26646-G05	MAIN JET, #94	. 1
10	26648-G01	FLOAT	1
11	26840-G01	FLOAT PIN	. 1
12	26843-G01	FLOAT BOWL GASKET	. 1
13	26844-G01	FLOAT CHAMBER	. 1
14	26839-G01	BOWL SCREW	. 1
15	26730-G01	BOWL GASKET	. 1
16	*	DRAIN SCREW	1
17	•		
18	i		
19	26650-G01	VENT TUBE	2
20			
21	26726-G01	CARBURETOR MOUNT GASKET	1
22	26637-G01	INSULATOR	. 2
23	72306-G01	GASKET	1
24	26725-G01	CARBURETOR MOUNT GASKET	. 1



ITEM	PART NO.	1 2 3 4 5 DESCRIPTION	QTY.
1	26952-G01	DRIVE CLUTCH	. 1
2			
3	00473-G9	BOLT, 7/16-20 X 6 1/2" LG	. 1
4	00566-G2	LOCK WASHER, 7/16"	. 1
5	25757-G1	PILOT WASHER	. 1
6			
7	26301-G02	DRIVEN CLUTCH (INCLUDES ITEMS 8 - 15)	. 1
8	25626-G02	MOVABLE CAM SHEAVE (INCLUDES ITEMS 9 -10)	. 1
9	00979-G01	SCREW, #10-24 X 7/8" LG	. 3
10	26479-G01	RAMP BUTTON	. 3
11	26302-G01	FIXED CAM	1
12	24600-G1	SPACER	. 1
13	26304-G01	COMPRESSION SPRING	1
14	25643-G03	FIXED POST SHEAVE	. 1
15	27270-G01	HEAVY DUTY RETAINING RING	. 1
16			
17	00441-G8	BOLT, 5/16-18 X 4" LG	1
18	00565-G8	LOCK WASHER, 5/16"	. 4
19	25756-G1	RETAINING WASHER	. 1
20	72054-G01	DRIVE BELT	. 1
21			
22	26414-G01	STARTER / GENERATOR BELT	. 1



DIRECTION SELECTOR

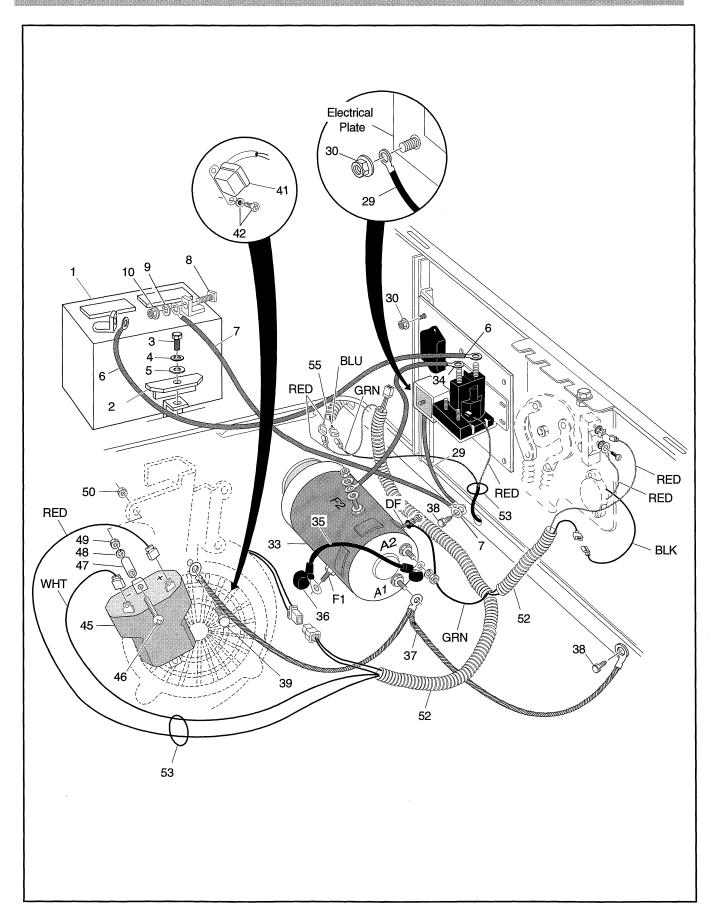
ITEM	PART NO.	1 2 3 4 5 DESCRIPTION	QTY.
1	70594-G02	DIRECTION SELECTOR ASSEMBLY (INCLUDES ITEMS 2 - 23)	. 1
2	25684-G01	DIRECTION SELECTOR BRACKET	. 1
3	25664-G1	BUSHING	. 1
4	27537-G01	DIRECTION SELECTOR SHAFT	. 1
5	25745-G01	DIRECTION SELECTOR CAM	. 1
6	14390-G1	LOCK NUT, 3/8 - 24	. 1
7			
8	10606-G1	MICRO SWITCH	. 1
9	*	SCREW AND WASHER ASSEMBLY	. 2
10	27151-G01	SPACER	. 1
11	00645-G2	SCREW, #6 - 32 X 1 1/4" LG	. 2
12	00559-G3	WASHER, #6	. 4
13	00565-G3	LOCK WASHER, #6	4
14	00525-G5	NUT, #6 - 32	4
15	14628-G1	FASTON TAB	. 1
16	00567-G3	LOCK WASHER, #6	. 2
17	25978-G234	18 GA. WIRE (RED)	1
18	73290-G02	REVERSE WARNING BUZZER	. 1
19	00138-G5	SCREW, #6 - 32 X 5/8" LG.	. 2
20			
21	00414-G6	SCREW, 1/4 - 20 X 3/4" LG	. 2
22	00559-G7	WASHER, 1/4"	. 2
23	11027-G2	LOCK NUT, 1/4 - 20	. 2
24			
25	25727-G01	CUP WASHER	. 4
26	27764-G01	SPRING	2
27	11098-G7	NUT, #10 - 24	2
28	10387-G8	COTTER PIN, 1/16" X 3/4" LG	2
29	72341-G01	SHIFTER CONTROL CABLE	2
30	23726-G5	SPACER	. 2

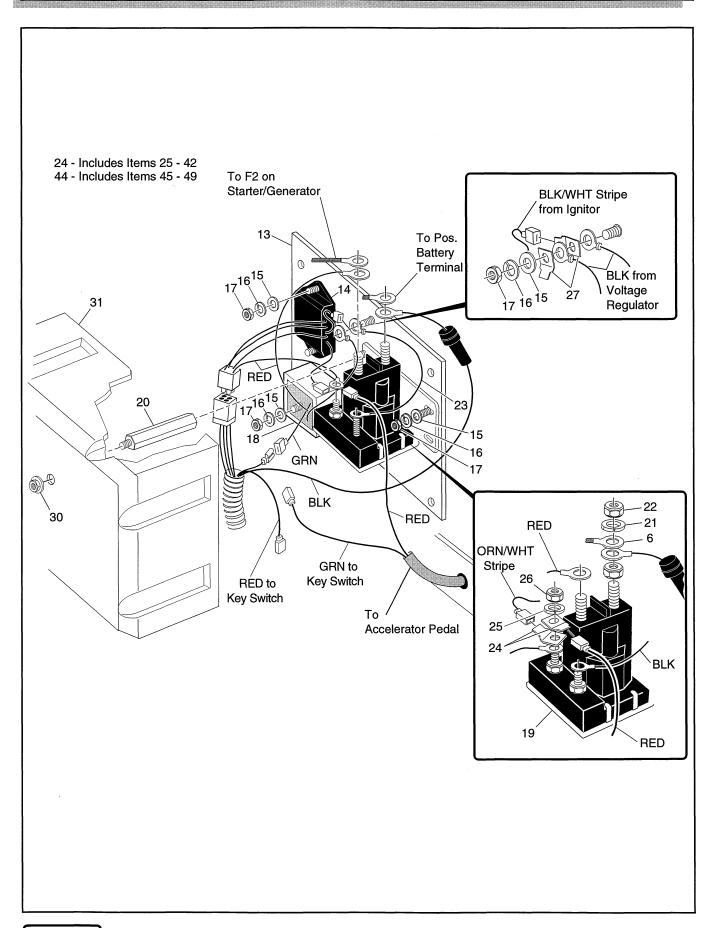
When ordering parts, please specify the model and serial number of the product. * Indicates a component that is not available as an individual part.

G** Indicates consult Customer Service Department for additional information.

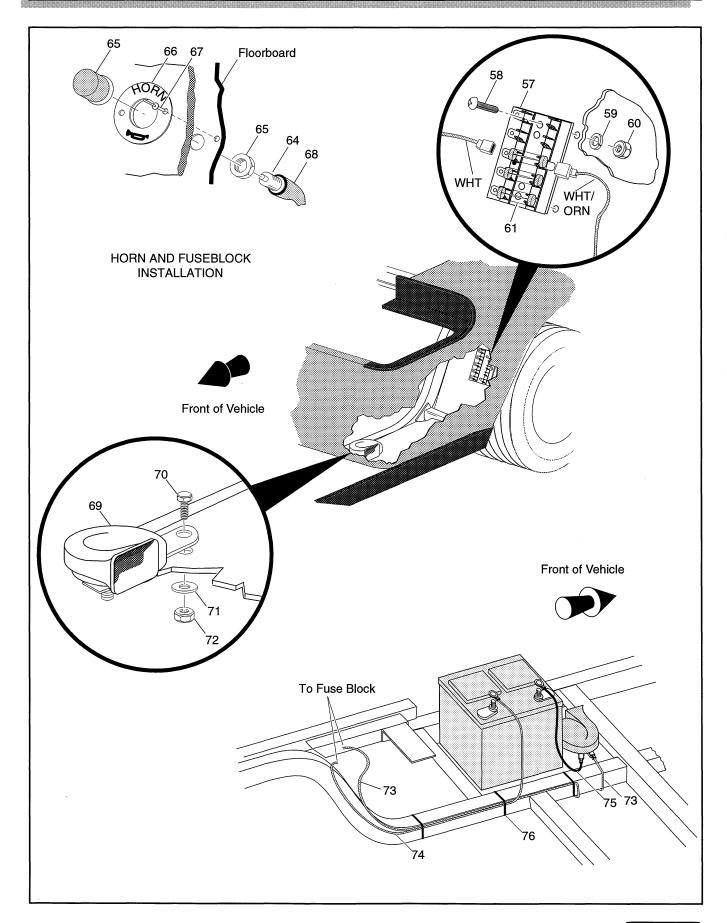
ITEM	PART NO.	1 2 3 4 5 DESCRIPTION	QTY.
31	23176-G1	CLEVIS PIN, 5/16" X 3/8" LG	2
32			
33	25946-G01	SHIFTER CONTROL PIVOT	1
34	26830-G01	SHIFTER LEVER NUT, M8 X 1.25 MM	1
35			
36	71205-G01	DIRECTION SELECTOR HANDLE	1
37	00740-G4	SCREW, #10 - 32 X 1/2" LG. (STAINLESS STEEL)	1
	·		

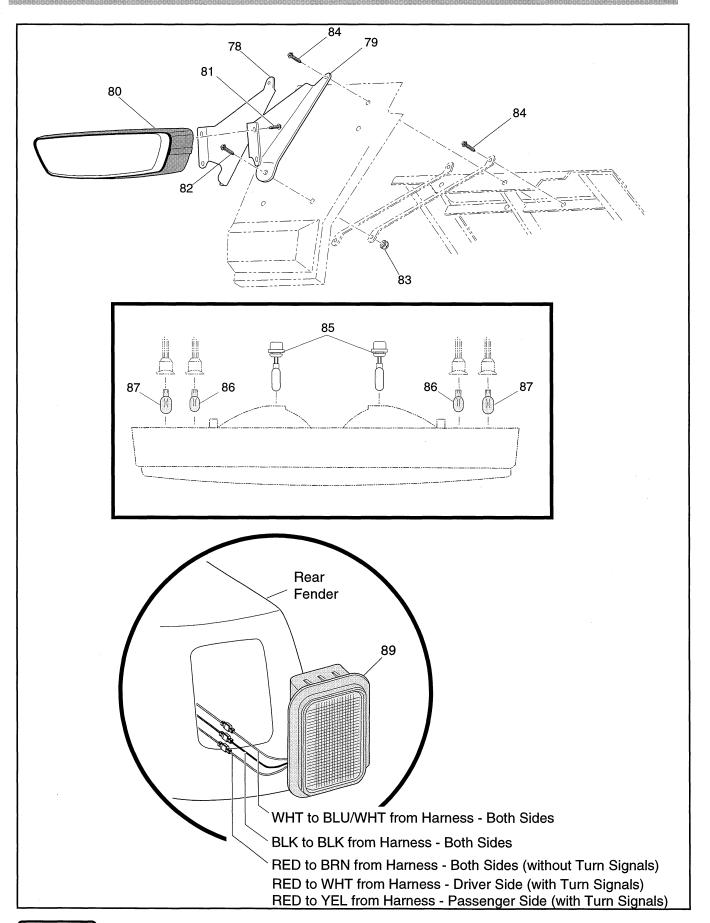


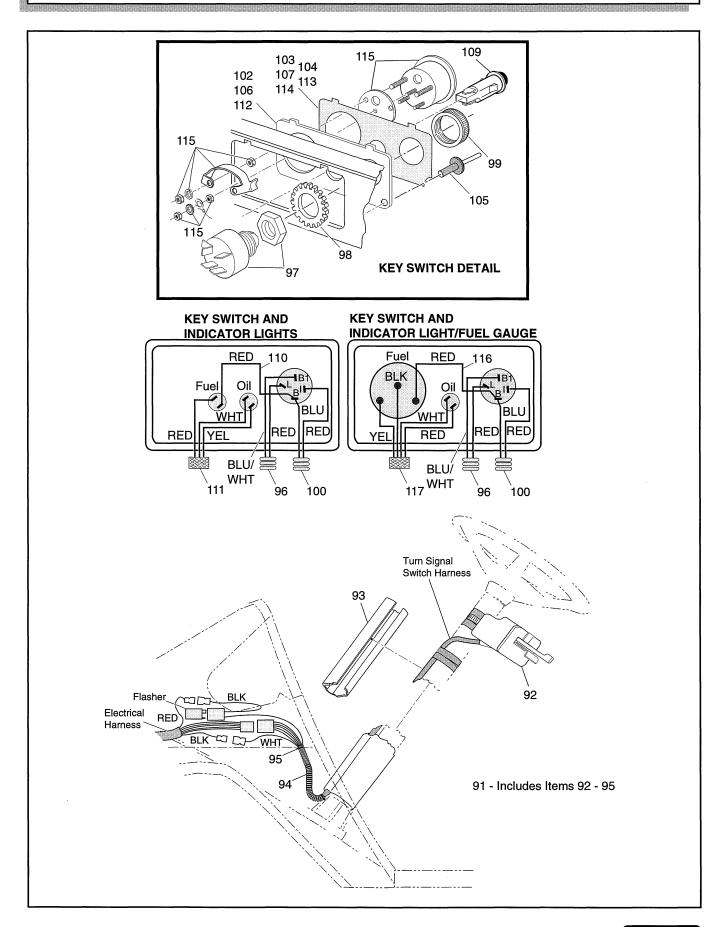


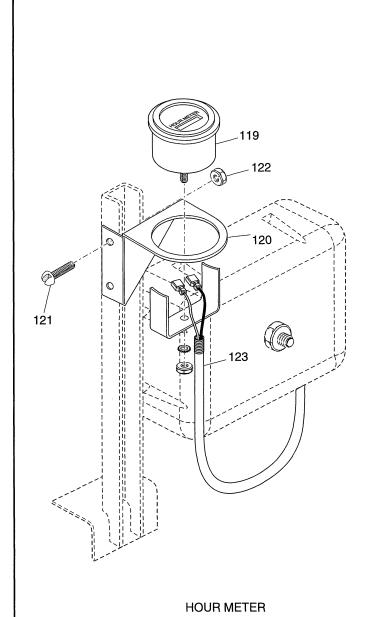


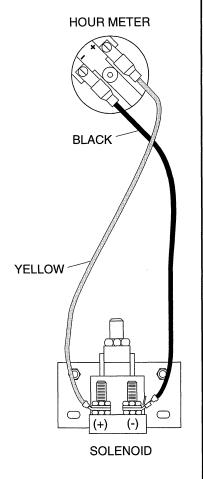
Gasoline Vehicle



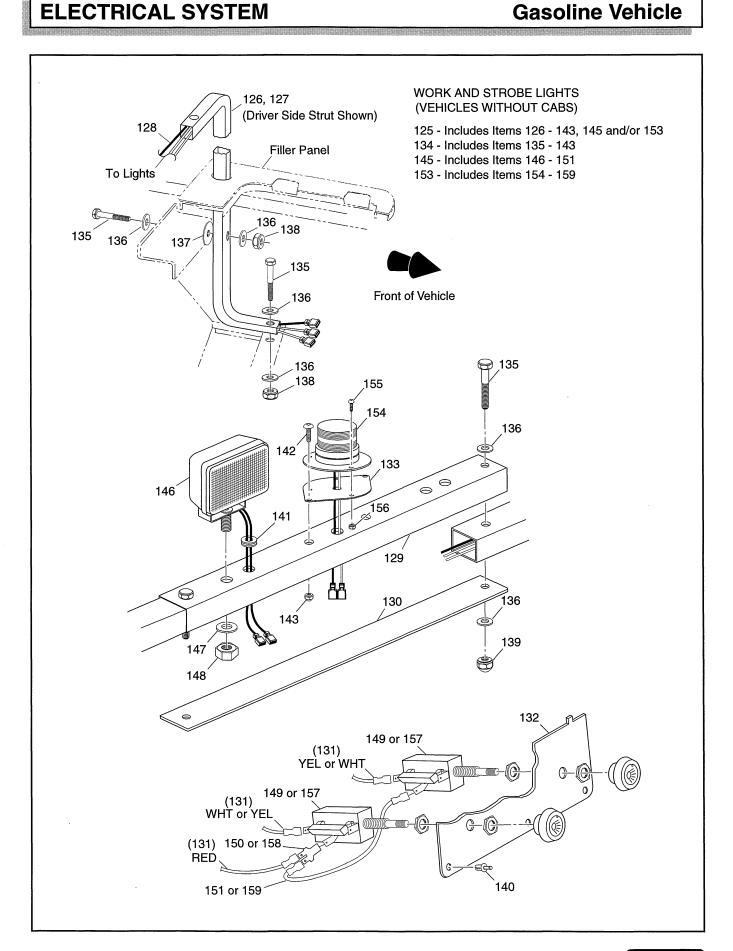








118 - Includes Items 119 - 123



When ordering parts, please specify the model and serial number of the product. * Indicates a component that is not available as an individual part.

G** Indicates consult Customer Service Department for additional information.

ITEM	PART NO.	1 2 3 4 5 DESCRIPTION	QTY.
1	24775-G**	12 VOLT BATTERY	1
2	72101-G01	BATTERY HOLD DOWN	1
3	00952-G6	BOLT, 5/16 - 18 X 3/4" LG	1
4	00565-G8	LOCK WASHER, 5/16"	1
5	00571-G2	WASHER, 5/16"	1
6	25972-G33	6 GA WIRE (BLACK 24", B+ - SOL)	1
7	25972-G12	6 GA WIRE (BLACK 16", B - GRD)	1
8	*	BOLT, 5/16 - 18 X 3/4" LG	2
9	*	LOCK WASHER, 5/16"	2
10	*	NUT, 5/16 - 18	2
11			
12	27740-G03	ELECTRICAL PLATE ASSEMBLY (INCLUDES ITEMS 13 - 27)	1
13	27738-G01	ELECTRICAL PLATE	1
14	27746-G01	IGNITOR	1
15	00650-G7	WASHER, 1/4"	6
16	00565-G7	LOCK WASHER, 1/4"	6
17	00532-G1	NUT, 1/4 - 20	5
18	27739-G01	VOLTAGE REGULATOR	1
19	27153-G01	SOLENOID	1
20	72003-G01	COVER SPACER	1
21	00565-G8	LOCK WASHER, 5/16"	2
22	00544-G4	NUT, 5/16 - 24	2
23	25978-G56	18 GA WIRE (BLACK 5 3/4")	1
24	12914-G1	FASTON TAB	2
25	00565-G5	LOCK WASHER, #10	2
26	00526-G4	NUT, #10 - 32	2
27	12914-G2	FASTON TAB	2
28			
29	25976-G11	14 GA WIRE (BLACK 6")	1
30	11027-G2	LOCK NUT, 1/4 - 20	3



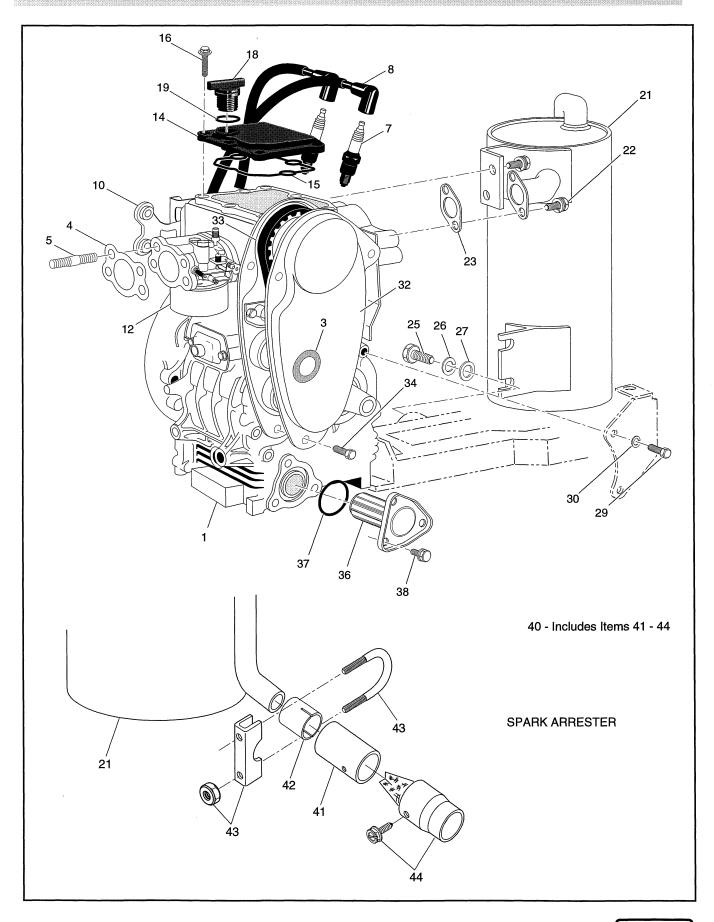
ITEM	PART NO.	1 2 3 4 5 DESCRIPTION	QTY.
31	72004-G01	COVER	1
32			
33	XXXXX-XX	STARTER / GENERATOR (SEE STARTER / GENERATOR SECTION)	х
34	25972-G58	6 GA WIRE (BLACK 26", SOL - F2)	1
35	25887-G01	6 GA WIRE (BLACK 6", F1 - A2)	1
36	16563-G1	RUBBER BOOT	3
37	20294-G3	GROUND CABLE	1
38	00715-G3	BOLT, 5/16 - 18 X 1 1/4" LG	2
39	26676-G01	BOLT, M6 X 1 X 23 MM LG	1
40			
41	26651-G02	IGNITION PICKUP ASSEMBLY (INCLUDES ITEM 42)	1
42	26707-G01	BOLT AND WASHER, M5 X 0.8 X 10 MM LG	1
43			
44	26652-G01	IGNITION COIL ASSEMBLY (INCLUDES ITEMS 45 - 49)	1
45	*	COIL	1
46	*	SCREW	1
47	*	SPACER	1
48	*	LOCK WASHER	1
49	*	NUT	1
50	13632-G1	NUT, M6 X 1 LG	2
51			
52	72344-G01	WIRE HARNESS (CONTROL)	1
53	17618-G1	WIRE TIE	2
54			
55	27778-G01	WIRE HARNESS (IGNITION SWITCH)	1
56			
57	22674-G1	FUSE BLOCK	1
58	00138-G4	SCREW, #6-32 X 1/2" LG	2
59	00565-G3	LOCK WASHER, #6	. 2
60	00525-G5	NUT, #6-32	. 2

ITEM	PART NO.	1 2 3 4 5 DESCRIPTION	QTY.
61	18392-G1	15 AMP FUSE	3
62			
63			
64	17318-G1	HORN SWITCH	1
65	17318-G2	HORN SWITCH CAP AND NUT	1
66	19233-G1	HORN SWITCH LABEL	1
67	14601-G7	RIVET, 3/16" X 11/16" LG (STAINLESS STEEL)	2
68	27068-G01	HORN SWITCH BOOT	1
69	32860-G1	HORN	1
70	00414-G5	BOLT, 1/4 - 20 X 5/8" LG	1
71	00559-G8	WASHER, 5/16"	1
72	00891-G2	LOCK NUT, 1/4 - 20	1
73	73214-G01	WIRE HARNESS (HORN)	1
74	25974-G22	10 GA WIRE (WHITE 34")	1
75	25977-G40	16 GA WIRE (BLACK 17")	1
76	17618-G1	WIRE TIE	5
77			
78	74002-G01	LIGHT BRACKET (PASSENGER SIDE)	1
79	74002-G02	LIGHT BRACKET (DRIVER SIDE)	1
80	74001-G01	HEADLIGHT AND TURN SIGNAL LIGHT	1
81	00114-G6	SCREW, 1/4 - 14 X 3/4" LG	4
82	00414-G6	BOLT, 1/4 - 20 X 3/4" LG.	2
83	11027-G2	LOCK NUT, 1/4 - 20	2
84	01028-G01	SCREW, 1/4 - 14 X 3/4" LG	4
85	74004-G01	HEADLIGHT BULB	A/R
86	74005-G01	MARKER LIGHT BULB	A/R
87	74006-G01	TURN LIGHT BULB	A/R
88			
89	32739-G2	TAILLIGHT	2
90			

ITEM	PART NO.	1 2 3 4 5 DESCRIPTION	QTY.
91	75107-G02	LIGHT AND TURN SIGNAL KIT (INCLUDES ITEMS 92 - 95)	1
92	17867-G1	TURN SIGNAL (WITH MOUNTING HARDWARE)	1
93	20965-G3	STEERING COLUMN COVER	1
94	32307-G3	FLEX LOOM, 3/8" X 8" LG	1
95	17618-G1	WIRE TIE	2
96	74042-G01	WIRE HARNESS (LIGHT)	1
97	33639-G*	IGNITION SWITCH, VEHICLE WITH LIGHTS	1
98	00568-G6	LOCK WASHER, 3/4"	1
99	17137-G1	FACE NUT, 3/4 - 20	1
100	27778-G01	WIRE HARNESS (IGNITION SWITCH)	1
101			
102	73030-G01	PLATE (IGNITION SWITCH ONLY)	1
103	71181-G01	DECAL (IGNITION SWITCH ONLY) WITH HEADLIGHTS	1
104	71181-G02	DECAL (IGNITION SWITCH ONLY) WITHOUT HEADLIGHTS	1
105	33623-G02	RIVET, 3/16" X 3/8" LG	2
106	73030-G03	PLATE (IGNITION SWITCH AND INDICATOR LIGHTS)	1
107	71183-G01	DECAL (IGNITION SWITCH AND INDICATOR LIGHTS) WITH HEADLIGHTS.	1
108			
109	23474-G1	INDICATOR LIGHT	2
110	25978-G74	18 GA WIRE (RED 6")	. 1
111	74020-G01	HARNESS (INDICATOR LIGHTS)	. 1
112	73030-G04	PLATE (IGNITION SWITCH, LOW OIL LIGHT AND FUEL GAUGE)	. 1
113	71127-G01	DECAL (IGNITION SWITCH, LOW OIL LIGHT AND FUEL GAUGE) WITH- OUT HEADLIGHTS	1
114	71131-G01	DECAL (IGNITION SWITCH, LOW OIL LIGHT AND FUEL GAUGE) WITH HEADLIGHTS	. 1
115	21553-G1	FUEL GAUGE	. 1
116	25978-G122	18 GA WIRE (RED 6")	. 1
117	74029-G01	WIRE HARNESS (FUEL GAUGE AND LOW OIL)	. 1
118	75114-G02	HOUR METER KIT (INCLUDES ITEMS 119 - 123)	. 1
119	21573-G1	HOUR METER	. 1

ITEM	PART NO.	1 2 3 4 5 DESCRIPTION	QTY.
120	74019-G01	HOUR METER BRACKET	1
121	00150-G4	SCREW, #10-24 - 1/2" LG	2
122	11098-G7	LOCK NUT, #10-24	2
123	75117-G01	WIRE HARNESS (HOUR METER)	1
124			
125	75354-G**	WORK LIGHT BAR WITH LIGHTS AND/OR STROBE (INCLUDES ITEMS 126 - 143, 145 AND/OR 153)	1
126	75352-G01	STRUT (PASSENGER SIDE)	1
127	75352-G02	STRUT (DRIVER SIDE)	1
128	75346-G01	WIRE HARNESS (WORK LIGHT)	1
129	75353-G01	BRACE	1
130	75363-G01	COVER PLATE	1
131	75347-G01	SWITCH HARNESS	1
132	71077-G**	LIGHT SWITCH PLATE	1
133	33201-G02	STROBE LIGHT MOUNT (USED ONLY WITH STROBE LIGHT)	1
134	75365-G01	HARDWARE KIT (INCLUDES ITEMS 135 - 143)	1
135	00685-G7	BOLT, 5/16 - 18 X 1 3/4" LG	6
136	00660-G8	WASHER, 5/16"	12
137	15121-G1	WASHER, 3/8" X 1 1/4"	2
138	11098-G6	LOCK NUT, 5/16 - 18	4
139	00918-G3	ACORN NUT, 5/16 - 18	2
140	33623-G02	RIVET, 3/16" X 3/8" LG	3
141	20367-G1	GROMMET	2
142	16705-G3	SCREW, 1/4 - 20 X 3/4" LG	2
143	14390-G4	LOCK NUT, 1/4 - 20	2
144			
145	20383-G2	WORK LIGHT KIT (INCLUDES ITEMS 146 - 151)	1
146	20209-G2	WORK LIGHT (RECTANGULAR)	2
147	00566-G3	LOCK WASHER, 1/2"	2
148	00533-G1	NUT, 1/2 - 13	2

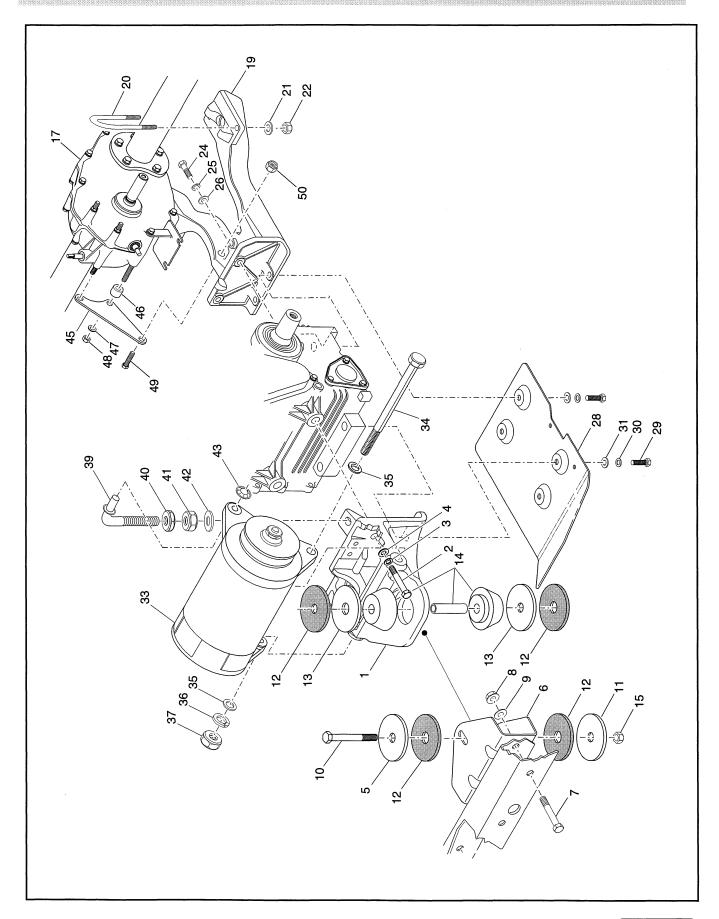
ITEM	PART NO.	1 2 3 4 5 DESCRIPTION	QTY.
149	17317-G1	LIGHT SWITCH	1
150	17902-G1	TAB ADAPTER	1
151	20053-G1	16 GA WIRE (RED, 5 3/8" LG.)	1
152			
153	20385-G2	STROBE LIGHT KIT (INCLUDES ITEMS 154 - 159)	1
154	20394-G1	STROBE LIGHT	1
155	00379-G4	SCREW, #10 - 24 x 1/2" LG	3
156	11098-G7	LOCK NUT, #10 - 24	3
157	17317-G1	LIGHT SWITCH	1
158	17902-G1	TAB ADAPTER	1
159	20053-G1	16 GA WIRE (RED, 5 3/8" LG.)	1



ENGINE AND MUFFLER

ITEM	PART NO.	1 2 3 4 5 DESCRIPTION	QTY.
1	72500-G04	ENGINE, 350cc	. 1
2			
3	26631-G01	TIMING BELT COVER GROMMET	. 1
4	26727-G01	CARBURETOR / AIR BOX GASKET	. 1
5	72307-G01	STUD	. 2
6			
7	25523-G4	SPARK PLUG (NGK BP5ES)	. 2
8	26733-G01	SPARK PLUG WIRE SET (2 WITH BOOTS)	. 1
9			
10	72305-G01	IGNITION COIL BRACKET	. 1
11		-	
12	XXXXX-XX	CARBURETOR (SEE SECTION E)	x
13			
14	26600-G01	VALVE COVER	. 1
15	26719-G01	VALVE COVER GASKET	. 1
16	26676-G01	FLANGED BOLT, M6 X 1 X 23 MM LG.	. 6
17			
18	26601-G01	OIL FILLER CAP	. 1
19	26720-G01	FILLER CAP 'O' RING	. 1
20			
21	72019-G01	MUFFLER	. 1
22	25532-G1	BOLT AND WASHER, M8 X 1.25 X 18 MM LG	. 4
23	25531-G1	EXHAUST GASKET	1
24			
25	00438-G8	BOLT, 5/16 - 18 X 1" LG	. 1
26	00565-G8	LOCK WASHER, 5/16"	1
27	00642-G8	WASHER, 5/16"	1
28			}
29	00276-G6	BOLT, 5/16 - 24 X 3/4" LG	. 2
30	00565-G8	LOCK WASHER, 5/16"	. 2

ITEM	PART NO.	1 2 3 4 5 DESCRIPTION	QTY
31			
32	26630-G01	TIMING BELT COVER	1
33	26626-G01	TIMING BELT	1
34	26678-G01	BOLT, M6 X 1 X 12 MM LG	з
35			
36	26591-G01	OIL FILTER	1
37	26710-G01	OIL FILTER "O" RING	. 1
38	26680-G01	BOLT AND WASHER, M6 X 1 X 12 MM LG	3
39			
40	25747-G01	SPARK ARRESTER (INCLUDES ITEMS 41 - 44)	. 1
41	25746-G01	ADAPTER TUBE	. 1
42	25388-G1	SLEEVE	1
43	25405-G1	TUBE CLAMP	. 1
44	25406-G1	SPARK ARRESTER	. 1



ENGINE AND STARTER MOUNTING

ITEM	PART NO.	1 2 3 4 5 DESCRIPTION	QTY.
1	72010-G01	FRONT ENGINE MOUNT	. 1
2	00463-G4	BOLT, 7/16 - 14 X 1 1/2" LG	. 2
3	00566-G2	LOCK WASHER, 7/16"	2
4	00922-G3	WASHER, 7/16"	. 2
5	15121-G1	WASHER, 1 1/4" X 3/8"	. 1
6	72044-G01	MOUNT BRACKET	. 1
7	00428-G6	BOLT, 3/8 - 16 X 2 3/4" LG	2
8	11098-G5	LOCK NUT, 3/8 - 16	. 2
9	00643-G1	WASHER, 3/8"	. 2
10	00430-G4	BOLT, 3/8 - 16 X 4 1/2" LG	1
11	72051-G02	WASHER, 2 1/2" X 11/32"	1
12	72050-G01	PLASTIC WASHER, 2 1/2" X 5/8"	. 4
13	72051-G01	WASHER, 2 1/2" X 5/8"	. 2
14	72015-G01	ISOLATION MOUNT	. 1
15	11098-G5	LOCK NUT, 3/8 - 16	. 1
16			
17	XXXXX-XX	REAR AXLE (SEE SECTION P)	X
18			
19	72011-G01	REAR ENGINE MOUNT	. 1
20	72035-G01	"U" BOLT, 7/16 - 14 X 1 3/8" X 3 7/8"	. 2
21	00922-G3	WASHER, 7/16"	. 4
22	00734-G1	LOCK NUT, 7/16 - 14	4
23			
24	00463-G4	BOLT, 7/16 - 14 X 1 1/2" LG	2
25	00566-G2	LOCK WASHER, 7/16"	2
26	00922-G3	WASHER, 7/16"	. 2
27			
28	27432-G02	ENGINE GUARD	1
29	00463-G4	BOLT, 7/16 - 14 X 1 1/2" LG	. 4
30	00566-G2	LOCK WASHER, 7/16"	. 4



ENGINE AND STARTER MOUNTING

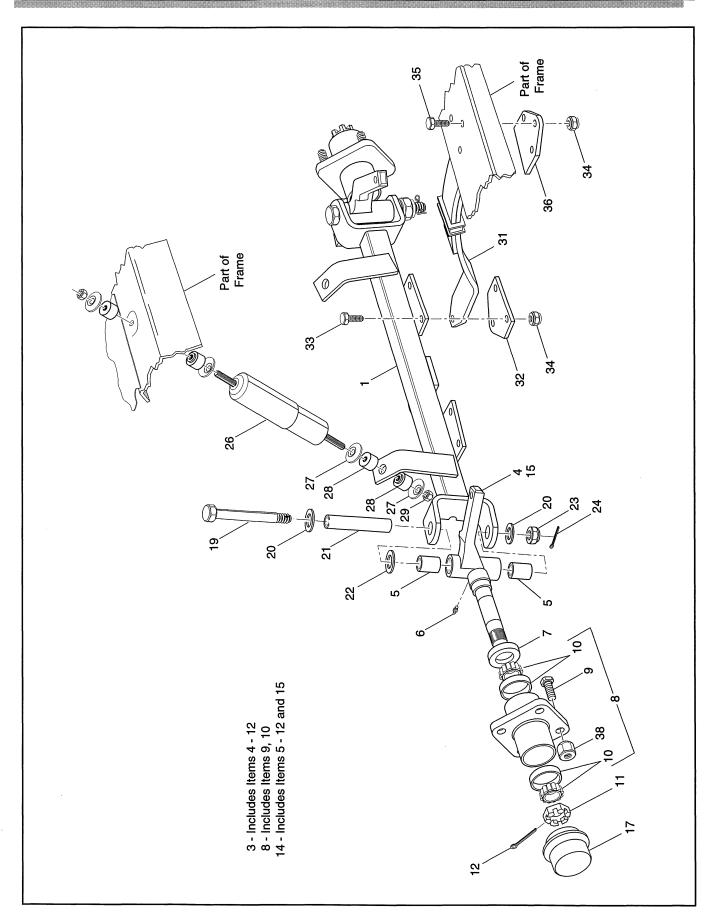
When ordering parts, please specify the model and serial number of the product. * Indicates a component that is not available as an individual part.

G** Indicates consult Customer Service Department for additional information.

ITEM	PART NO.	1 2 3 4 5 DESCRIPTION	QTY.
31	00922-G3	WASHER, 7/16"	4
32	İ		
33	XXXXX-XX	STARTER / GENERATOR (SEE SECTION S)	1
34	00938-G4	BOLT, 1/2 - 13 X 8" LG	1
35	00560-G3	WASHER, 1/2"	2
36	00566-G3	LOCK WASHER, 1/2"	1
37	00533-G1	NUT, 1/2 - 13	1
38			
39	72045-G01	STARTER / GENERATOR ADJUSTER	1
40	00544-G5	JAM NUT, 3/8 - 16	1
41	00532-G5	NUT, 3/8 - 16	1
42	00560-G1	WASHER, 3/8"	1
43	12064-G1	PUSH NUT, 5/16"	1
44			
45	72017-G01	AXLE BRACKET	1
46	75048-G01	SPACER, 1/2"	1
47	26826-G01	LOCK WASHER, 8MM	2
48	26827-G01	NUT, M8 X 1.25 MM	2
49	00439-G2	BOLT, 5/16 - 18 X 1 1/4" LG	1
50	11098-G6	LOCK NUT, 5/16 - 18	1
1			

ENGINE AND STARTER MOUNTING

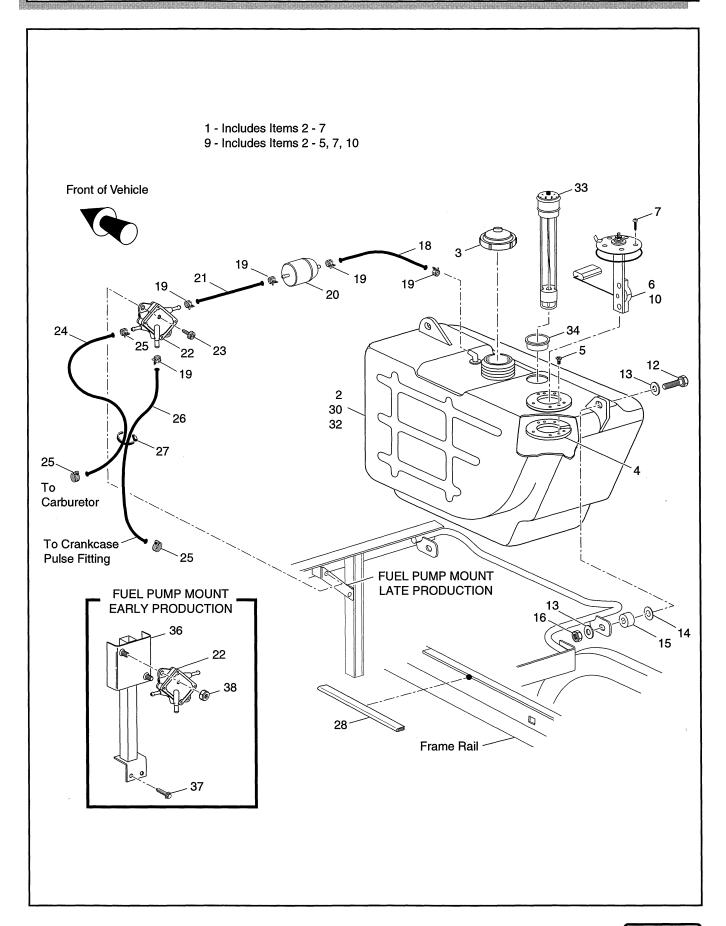




FRONT SUSPENSION

ITEM	PART NO.	1 2 3 4 5 DESCRIPTION	QTY.
1	70536-G01	FRONT AXLE	1
2			
3	70220-G01	SPINDLE ASSEMBLY (DRIVER SIDE) (INCLUDES ITEMS 4 - 12)	1
4	*	SPINDLE (DRIVER SIDE)	1
5	16623-G1	BEARING	2
6	10389-G3	GREASE FITTING, STRAIGHT	1
7	25146-G1	GREASE SEAL	1
8	19932-G1	WHEEL HUB ASSEMBLY (INCLUDES ITEMS 9, 10)	1
9	19862-G1	LUG BOLT, 1/2 - 20 X 1 7/32" LG	4
10	50892-G1	BEARING AND RACE ASSEMBLY (COMPLETE)	2
11	12093-G1	SLOTTED NUT, 1 - 14	1
12	00798-G8	COTTER PIN, 5/32" X 1 3/4" LG	1
13			
14	70221-G01	SPINDLE ASSEMBLY (PASSENGER SIDE) (INCLUDES ITEMS 5 - 12, 15)	1
15	*	SPINDLE (PASSENGER SIDE)	1
16			
17	12091-G2	SPINDLE CAP	2
18			
19	70327-G01	KING PIN, 1/2 - 13 X 5 1/2" LG	2
20	00571-G5	WASHER, 1/2"	4
21	70328-G01	KING PIN TUBE	2
22	16982-G1	THRUST WASHER, 7/8"	2
23	14390-G6	LOCK NUT, 1/2 - 13	. 2
24	10387-G2	COTTER PIN, 3/32 X 1" LG	2
25			
26	70324-G01	SHOCK ABSORBER	. 2
27	10435-G1	SHOCK ABSORBER WASHER	. 8
28	10194-G1	RUBBER SHOCK ABSORBER BUSHING	. 8
29	00532-G6	NUT, 3/8 - 24	. 4
30			

ITEM	PART NO.	1 2 3 4 5 DESCRIPTION	QTY.
31	70422-G01	LEAF SPRING (HEAVY DUTY)	2
32	70540-G02	SPRING PLATE	2
33	00463-G4	BOLT, 7/16 - 14 X 1 1/2" LG	6
34	00734-G1	LOCK NUT, 7/16 - 14	12
35	00463-G6	BOLT, 7/16 - 14 X 1 3/4" LG	6
36	70163-G02	SPRING PLATE	2
37			
38	14723-G1	LUG NUT, 1/2 - 20	8
,			

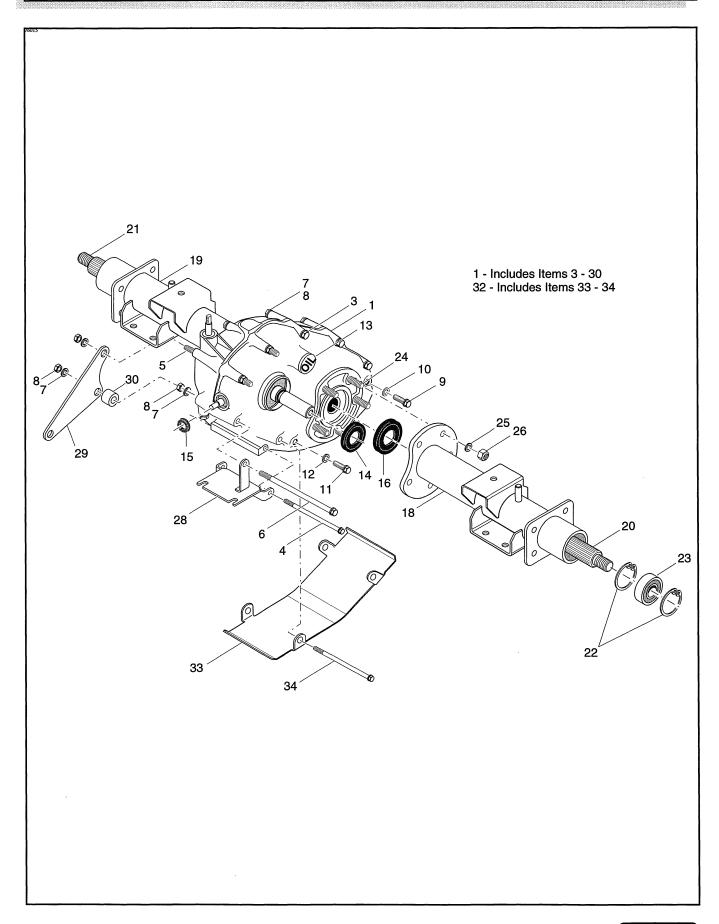


ITEM	PART NO.	1 2 3 4 5 DESCRIPTION	QTY.
1	72231-G01	FUEL TANK ASSEMBLY (INCLUDES ITEMS 2 - 7)	1
2	72092-G02	FUEL TANK (FOR ELECTRIC GAUGE / WARNING LIGHT)	1
3	72282-G01	FUEL TANK CAP	1
4	72229-G01	FUEL LEVEL SENDER ADAPTER	1
5	72230-G01	SCREW, #6 - 32 X 1/2" LG	2
6	20048-G2	FUEL LEVEL SENDER (ELECTRIC FUEL GAUGE)	1
7	72232-G01	SCREW, #10 - 32 X 3/4"	5
8			
9	72231-G02	FUEL TANK ASSEMBLY (INCLUDES ITEMS 2 - 5, 7, 10)	1
10	20048-G4	FUEL LEVEL SENDER (LOW FUEL WARNING LIGHT)	1
11			
12	00439-G1	BOLT, 5/16 - 18 X 1 1/8" LG	2
13	00559-G8	WASHER, 5/16"	4
14	15121-G1	WASHER, 1 1/4" X 3/8"	1
15	72234-G01	PLASTIC SPACER	1
16	11098-G6	LOCK NUT, 5/16 - 18	2
17			
18	17470-G1	FUEL SYSTEM TUBE, 2 5/8" LG. (BULK)	1
19	18292-G1	CLAMP	5
20	72084-G01	FUEL FILTER	1
21	17470-G1	FUEL SYSTEM TUBE, 4" LG. (BULK)	1
22	72021-G01	FUEL PUMP	1
23	00114-G6	SCREW, 1/4 - 14 X 3/4" LG. (LATE PRODUCTION)	2
24	17470-G1	FUEL SYSTEM TUBE, 26" LG. (BULK)	AR
25	11391-G4	HOSE CLAMP, 1/4"	3
26	27183-G01	PULSE TUBE, 26" LG. (BULK)	AR
27	17618-G1	WIRE TIE	3
28	22280-G1	VINYL TRIM, 14" LG. (BULK)	1
29			
30	72092-G01	FUEL TANK (FOR VEHICLES WITHOUT GAUGES)	1

When ordering parts, please specify the model and serial number of the product. * Indicates a component that is not available as an individual part. G** Indicates consult Customer Service Department for additional information.

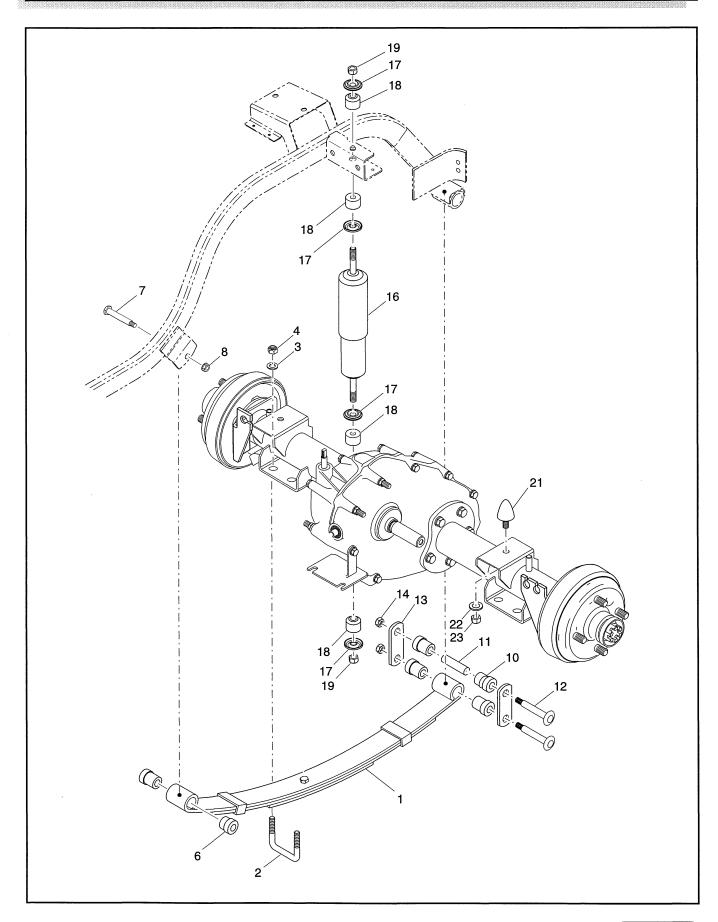
ITEM	PART NO.	1 2 3 4 5 DESCRIPTION	QTY.
31			
32	72092-G04	FUEL TANK (FOR MECHANICAL GAUGE)	. 1
33	72281-G01	FUEL GAUGE (MECHANICAL)	. 1
34	72280-G01	GROMMET	. 1
35			
36	72244-G01	FUEL PUMP MOUNT (EARLY PRODUCTION)	. 1
37	00715-G2	BOLT, 5/16 - 18 X 13/16" LG	. 2
38	11027-G2	LOCK NUT, 1/4 - 20	



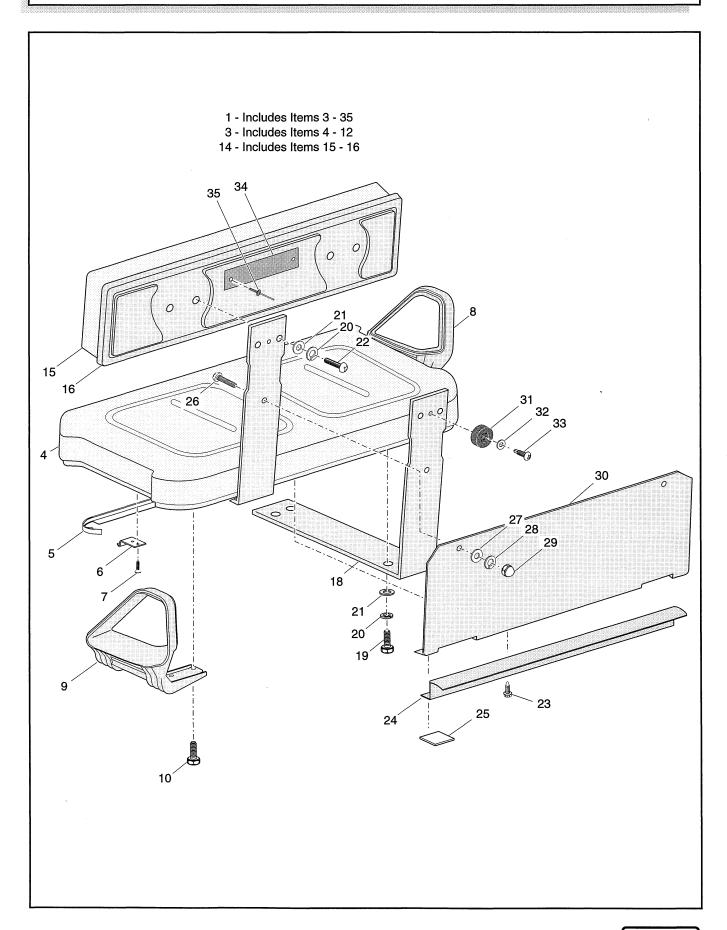


ITEM	PART NO.	1 2 3 4 5 DESCRIPTION	QTY.
1	72246-G01	REAR AXLE (13.32:1) (INCLUDES ITEMS 3 - 30)	1
2			
3	26823-G01	FLANGED BOLT, M8 X 1.25 X 100 MM LG.	7
4	26824-G01	FLANGED BOLT, M8 X 1.25 X 110 MM LG	1
5	72053-G01	BOLT, M8 X 1.25 X 120 MM LG.	1
6	72052-G01	FLANGED BOLT, M8 X 1.25 X 130 MM LG.	1
7	26826-G01	LOCK WASHER, 8MM	14
8	26827-G01	NUT, M8 X 1.25 MM	14
9	26768-G01	OIL CHECK PLUG	1
10	26769-G01	GASKET, 8 MM	1
11	26770-G01	OIL DRAIN PLUG	1
12	26771-G01	GASKET, 14 MM	1
13	26772-G01	OIL FILLER PLUG	1
14	26761-G01	INPUT SHAFT SEAL	1
15	26762-G01	SHIFTER SHAFT SEAL	1
16	26766-G01	AXLE SHAFT SEAL	2
17			
18	72249-G01	AXLE TUBE (DRIVER SIDE)	1
19	72248-G01	AXLE TUBE (PASSENGER SIDE)	1
20	72056-G01	AXLE SHAFT (DRIVER SIDE)	1
21	72057-G01	AXLE SHAFT (PASSENGER SIDE)	1
22	26814-G01	RETAINING RING	4
23	26811-G01	BALL BEARING	2
24	26667-G01	STUD, M10 X 1.5 X 40 MM LG	5
25	26828-G01	WASHER, 10 MM	10
26	26829-G01	NUT, 10 MM X 1.5 MM	10
27			
28	26815-G01	SHIFTER CABLE BRACKET	1
29	72017-G01	AXLE BRACKET	1
30	75048-G01	SPACER, 1/2"	1

ITEM	PART NO.	1 2 3 4 5 DESCRIPTION	QTY.
31			
32	72347-G01	DIFFERENTIAL SCUFF GUARD KIT (INCLUDES ITEMS 33 - 34)	1
33	72349-G01	DIFFERENTIAL SKID PLATE	1
34	72053-G01	BOLT, M8 X 1.25 X 120 MM LG	2
			Į.

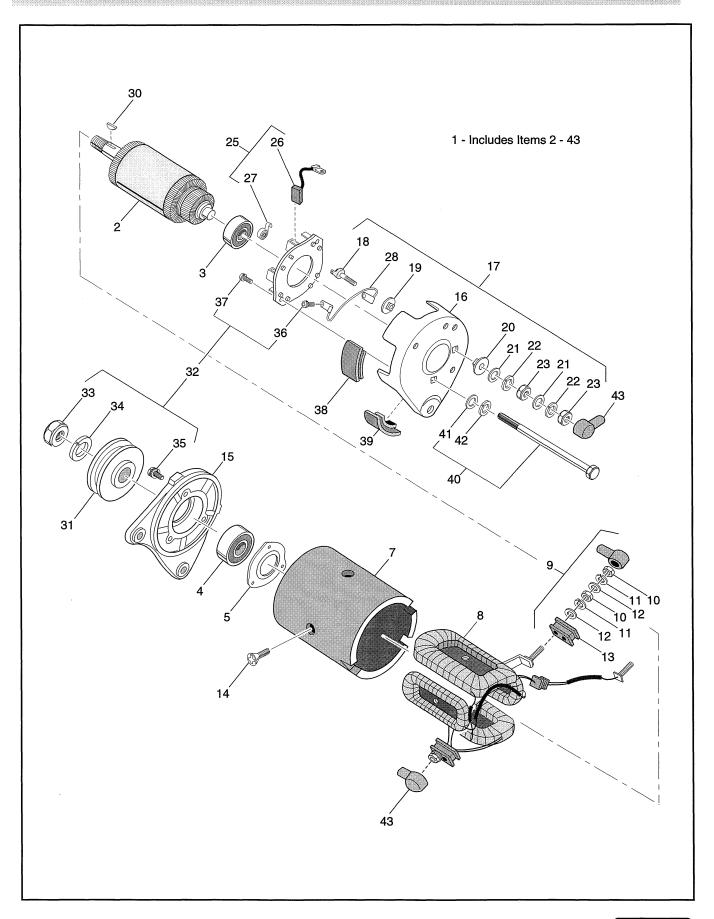


ITEM	PART NO.	1 2 3 4 5 DESCRIPTION	QTY.
1	70506-G01	LEAF SPRING SET	. 2
2	72029-G01	"U" BOLT, 3/8 - 16	. 4
3	00560-G1	WASHER, 3/8"	. 8
4	11098-G5	LOCK NUT, 3/8 - 16	. 8
5			
6	70291-G01	RUBBER BUSHING	. 12
7	14158-G1	SHOULDER BOLT, 3/8 - 16 x 3 1/4" LG	. 2
8	12262-G1	LOCK NUT, 3/8 - 16	. 2
9			
10	10194-G1	RUBBER BUSHING	. 8
11	70289-G02	SPACER	. 4
12	00429-G4	BOLT, 3/8 - 16 X 3 1/2" LG	. 4
13	70290-G01	SHACKLE PLATE	. 4
14	11098-G5	LOCK NUT, 3/8 - 16	. 1
15			
16	70324-G01	SHOCK ABSORBER	. 2
17	10435-G1	WASHER (SHOCK ABSORBER)	. 8
18	10194-G1	RUBBER BUSHING	. 8
19	00532-G6	NUT, 3/8 - 24	. 4
20			
21	70492-G01	RUBBER BUMPER	. 2
22	00968-G01	LOCK WASHER, 10MM	. 2
23	00974-G01	NUT, M10 X 1.5	. 2



ITEM	PART NO.	1 2 3 4 5 DESCRIPTION	QTY.
1	71665-G**	SEAT ASSEMBLY (INCLUDES ITEMS 3 - 35)	. 1
2			
3	71664-G**	SEAT BOTTOM ASSEMBLY (INCLUDES ITEMS 4 - 12)	. 1
4	71602-G**	VINYL SEAT BOTTOM COVER	. 1
5	71012-G01	VINYL TRIM (SEAT BOTTOM)	. 1
6	71610-G01	SEAT HINGE	. 2
7	00720-G08	SCREW, #12 - 14 X 1" LG	. 6
8	71701-G01	HIP RESTRAINT (PASSENGER SIDE)	. 1
9	71702-G01	HIP RESTRAINT (DRIVER SIDE)	. 1
10	71204-G01	BOLT, 1/4 - 20 X 7/8" LG	. 8
11			
12			
13			
14	27546-G**	SEAT BACK ASSEMBLY (INCLUDES ITEMS 15 - 16)	. 1
15	18144-G**	VINYL COVER	. 1
16	18868-G3	COVER (BLACK - PLASTIC)	. 1
17			
18	71662-G01	SEAT BACK SUPPORT BRACKET	. 2
19	00414-G8	BOLT, 1/4 - 20 X 1" LG	. 8
20	00567-G7	LOCK WASHER, 1/4"	. 12
21	00559-G7	WASHER, 1/4"	. 12
22	16705-G1	SCREW, 1/4-20 X 1" LG	. 4
23			
24	71762-G01	SEAL	. 1
25	17074-G1	BUMPER	2
26	16705-G3	SCREW, 1/4-20 X 3/4" LG	. 2
27	00559-G7	WASHER, 1/4"	. 2
28	00565-G7	LOCK WASHER, 1/4"	. 2
29	15158-G1	ACORN NUT, 1/4"	. 2
30	71783-G01	SEAT SHIELD	. 1

ITEM	PART NO.	1 2 3 4 5 DESCRIPTION	QTY.
31	13728-G1	RUBBER BUMPER	2
32	00559-G5	WASHER, #10	2
33	00106-G6	SELF THREADING SCREW, #12 - 24 X 3/4" LG	2
34	71211-G01	PLATE / LABEL (800LB)	1
35	14601-G10	RIVET, 5/32" X 7/16" LG	2
		·	
	:		



STARTER/GENERATOR

THE USE OF NON U.L. PARTS WILL VOID ANY U.L. LISTING. When ordering parts, please specify the model and serial number of the product. * Indicates a component that is not available as an individual part. G** Indicates consult Customer Service Department for additional information.

ITEM	PART NO.	1 2 3 4 5 DESCRIPTION	QTY.
1	27065-G01	STARTER / GENERATOR (INCLUDES ITEMS 2 - 43)	. 1
2	26870-G01	ARMATURE ASSEMBLY (INCLUDES ITEMS 3 - 5)	. 1
3	26871-G01	REAR BALL BEARING	. 1
4	26872-G01	FRONT BALL BEARING	. 1
5	26873-G01	BEARING HOLDER	. 1
6			
7			
8	26875-G01	FIELD COIL	. 1
9	26876-G01	INSULATING BRUSH ASSEMBLY('F') (INCLUDES ITEMS 10 - 13)	. 2
10	*	NUT	. 2
11	*	LOCK WASHER	. 2
12	*	WASHER	. 2
13	*	INSULATOR	. 1
14	26877-G01	POLE CORE SET SCREW	4
15	26878-G01	FRONT COVER	1
16	16885-G1	REAR COVER	1
17	26880-G01	TERMINAL ASSEMBLY ('A') (INCLUDES ITEMS 18 - 23)	2
18	*	TERMINAL	. 2
19	*	INSULATOR	. 2
20	*	INSULATOR	. 2
21	*	WASHER	4
22	*	LOCK WASHER	4
23	*	NUT	4
24			
25	26881-G01	BRUSH HOLDER ASSEMBLY (INCLUDES ITEMS 26 - 28)	1
26	26658-G01	BRUSH	4
27	26882-G01	BRUSH SPRING	4
28	26883-G01	BRUSH CONNECTOR	2
29			
30	26884-G01	KEY	1



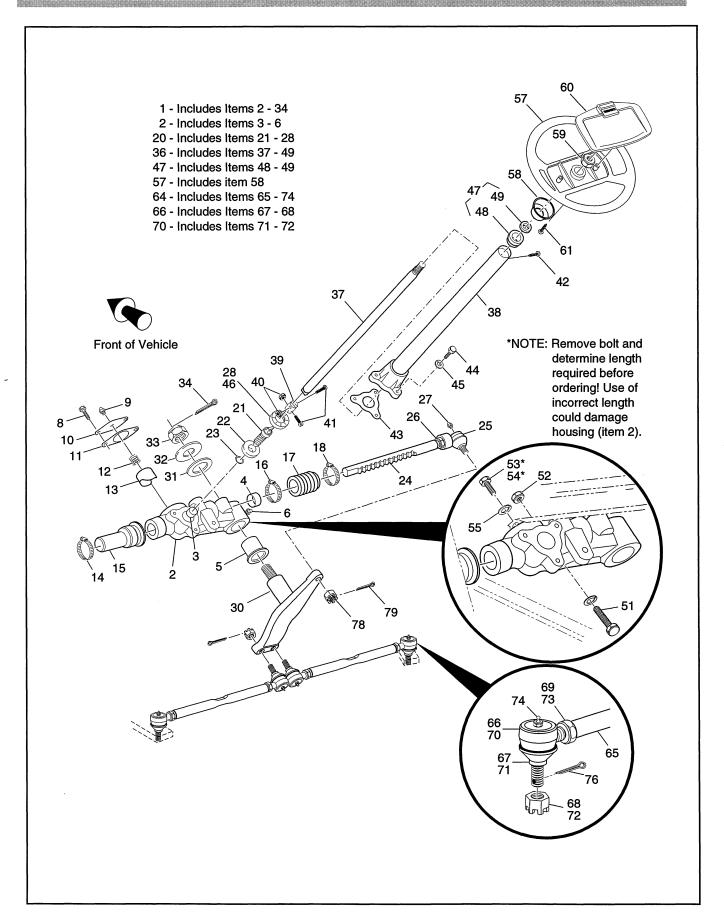
STARTER / GENERATOR

THE USE OF NON U.L. PARTS WILL VOID ANY U.L. LISTING.
When ordering parts, please specify the model and serial number of the product.
* Indicates a component that is not available as an individual part.
G** Indicates consult Customer Service Department for additional information.

ITEM	PART NO.	1 2 3 4 5 DESCRIPTION	QTY.
31	26885-G01	PULLEY	1
32	26886-G01	NUT AND SCREW ASSEMBLY (INCLUDES ITEMS 33 - 37)	1
33	*	NUT	1
34	*	LOCK WASHER	1
35	*	SCREW	3
36	*	SCREW	4
37	*	SCREW	2
38	26887-G01	BRUSH 1 COVER	2
39	26888-G01	BRUSH 2 COVER	3
40	26889-G01	BOLT AND WASHER ASSEMBLY (INCLUDES ITEMS 41, 42)	2
41	*	WASHER	2
42	*	LOCK WASHER	2
43	16896-G1	TERMINAL COVER	4

STARTER/GENERATOR

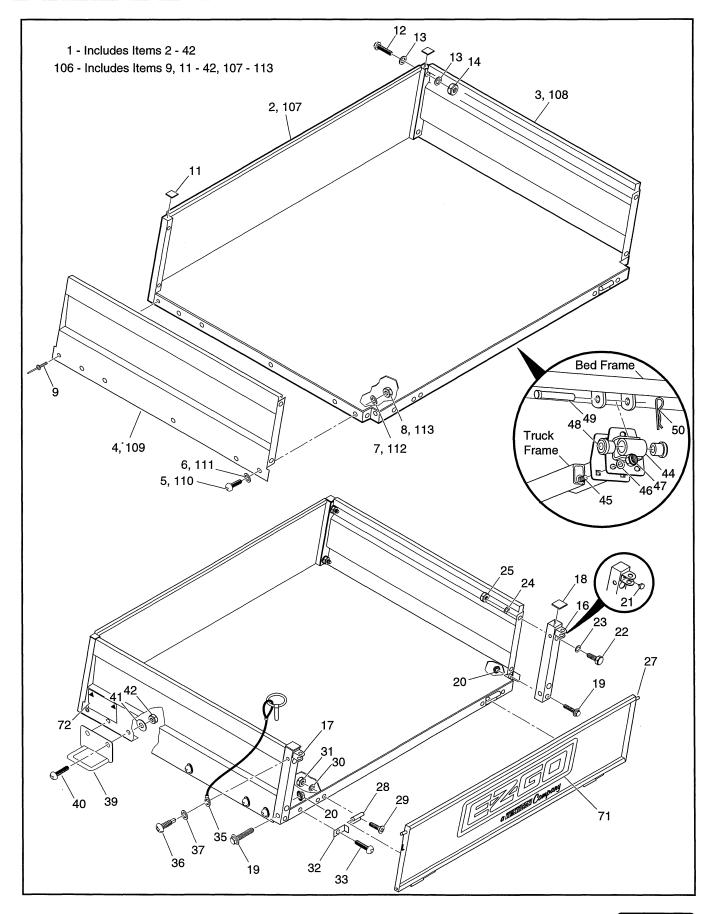


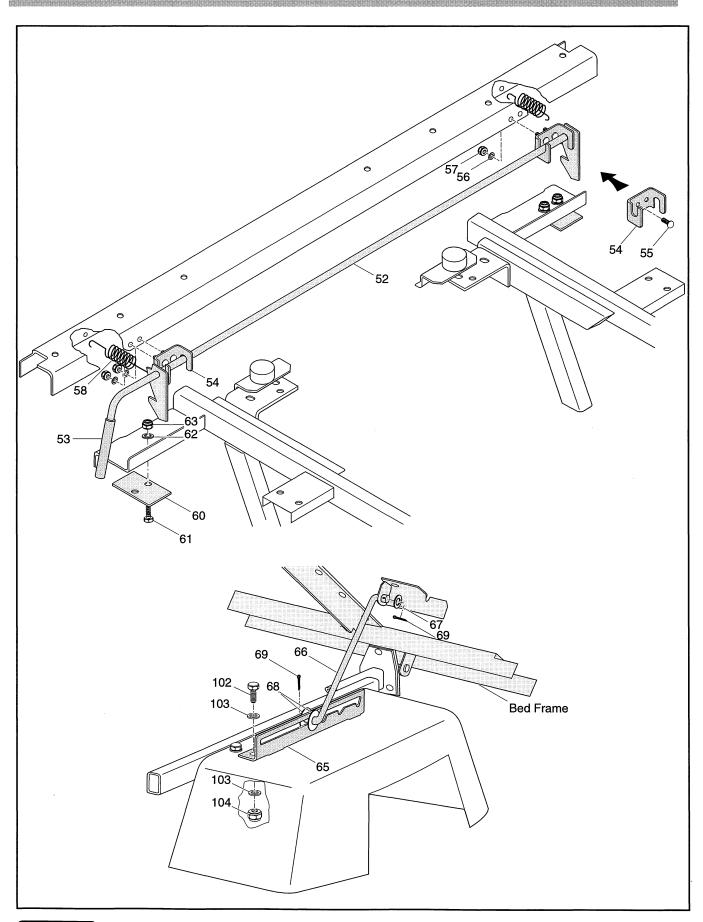


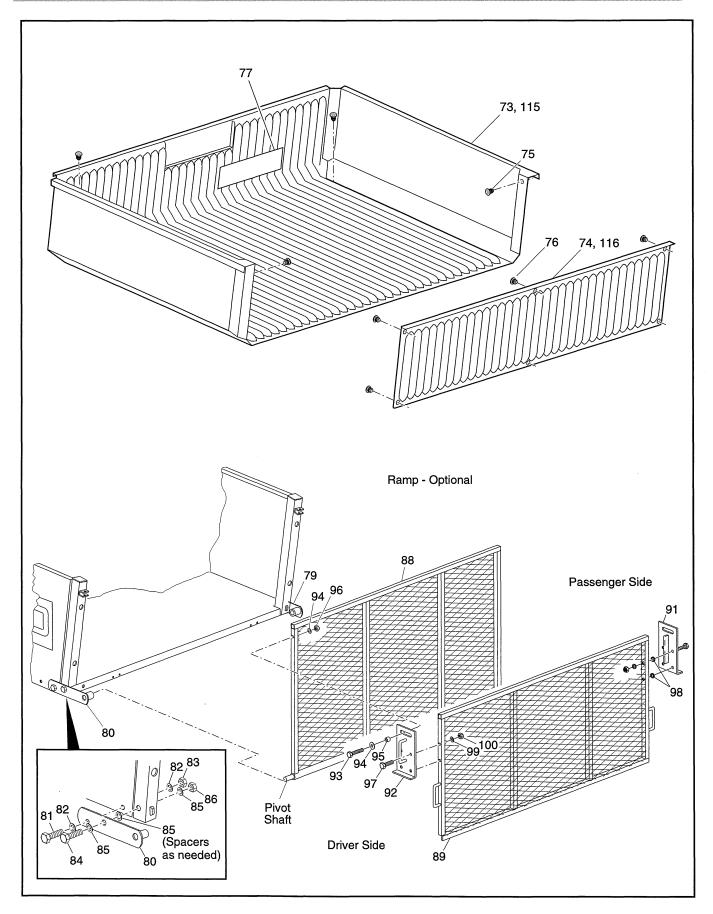
ITEM	PART NO.	1 2 3 4 5 DESCRIPTION	QTY.
1	70314-G02	STEERING BOX ASSEMBLY (COMPLETE) (INCLUDES ITEMS 2 - 34)	1
2	75364-G01	STEERING HOUSING (INCLUDES ITEMS 3 - 6)	1
3	*	SLEEVE BEARING	1
4	*	SLEEVE BEARING	1
5	*	FLANGED BEARING	1
6	10389-G3	GREASE FITTING, STRAIGHT	1
7	:		
8	00426-G6	BOLT, 3/8 - 16 X 3/4" LG	2
9	18456-G1	GREASE FITTING, 90°	1
10	70177-G01	RACK GUIDE COVER	1
11	70225-G01	GASKET	1
12	70178-G01	COMPRESSION SPRING	1
13	70179-G01	RACK GUIDE	1
14	11391-G1	HOSE CLAMP, 1 1/4"	1
15	70041-G01	RACK COVER	1
16	11391-G1	HOSE CLAMP, 1 1/4"	1
17	70183-G01	BELLOWS	1
18	11391-G5	HOSE CLAMP, 3/4"	1
19			
20	70299-G01	STEERING GEAR KIT (INCLUDES ITEMS 21 - 28)	1
21	70297-G01	GEAR PINION	1
22	15112-G1	BALL BEARING	1
23	70190-G01	EXTERNAL RETAINING RING	1
24	70298-G01	STEERING RACK	1
25	70192-G01	RACK BALL END	1
26	00532-G8	NUT, 7/16 - 20	1
27	18456-G1	GREASE FITTING, 90°	1
28	70466-G01	RETAINER	1
29			
30	70184-G01	IDLER	1

ITEM	PART NO.	1 2 3 4 5 DESCRIPTION	QTY.
31	70216-G01	THRUST WASHER, 1 1/2"	1
32	70195-G01	THRUST WASHER, 7/8"	1
33	00734-G6	LOCK NUT, 7/8 - 9	1
34	00798-G8	COTTER PIN, 5/32" X 1 3/4" LG	1
35			
36	70360-G01	STEERING SHAFT/COLUMN KIT (INCLUDES ITEMS 37 - 49)	1
37	14322-G3	STEERING SHAFT	1
38	70333-G01	STEERING COLUMN	1
39	70558-G01	COUPLING	1
40	00550-G1	LOCK NUT, 1/4 - 20	2
41	70227-G01	BOLT, 1/4 - 20 X 7/8" LG	2
42	01022-G01	SCREW, #6 - 20 X 5/16" LG	1
43	70223-G01	GASKET	1
44	01034-G01	BOLT, 3/8 - 16 X 1 1/2" LG. WITH PATCHLOCK	3
45	00878-G1	LOCK WASHER, 3/8"	3
46	70466-G01	RETAINER	1
47	17161-G1	BUSHING AND SEAL KIT (INCLUDES ITEMS 48, 49)	1
48	*	STEERING COLUMN BUSHING	1
49	*	SHAFT SEAL	1
50			
51	00470-G4	BOLT, 7/16 - 20 X 2 1/2" LG	1
52	00734-G3	LOCK NUT, 7/16 - 20	1
53	01033-G01	BOLT, 7/16 - 14 X 1 1/4" LG. WITH PATCHLOCK (PROD. SINCE 4-98)	2
54	01033-G02	BOLT, 7/16 - 14 X 7/8" LG. WITH PATCHLOCK (PRIOR TO 4-98 PROD.)	2
55	00566-G2	LOCK WASHER, 7/16"	3
56			
57	18325-G1	STEERING WHEEL (INCLUDES ITEM 58)	1
58	*	HUB	1
59	14390-G2	LOCK NUT, 5/8 - 18	1
60	27102-G01	CLIPBOARD	1

ITEM	PART NO.	1 2 3 4 5 DESCRIPTION	QTY.
61	00999-G01	SCREW, #8 - 18 X 7/8" LG	2
62			
63			
64	70074-G01	TIE ROD ASSEMBLY (INCLUDES ITEMS 65 - 74)	2
65	70583-G02	THREADED TUBE WITH FLAT	1
66	27205-G01	TIE ROD END (LEFT HAND THREAD) (INCLUDES ITEMS 67 - 68)	1
67	50641-G1	RUBBER BOOT	1
68	50209-G2	SLOTTED NUT, 7/16 - 20	1
69	18434-G3	JAM NUT, 9/16 - 18 (LEFT HAND THREAD)	1
70	27205-G02	TIE ROD END (RIGHT HAND THREAD) (INCLUDES ITEMS 71 - 72)	1
71	50641-G1	RUBBER BOOT	1
72	50209-G2	SLOTTED NUT, 7/16 - 20	1
73	18434-G4	JAM NUT, 9/16 - 18 (RIGHT HAND THREAD)	1
74	10389-G3	GREASE FITTING, STRAIGHT	2
75			
76	10387-G2	COTTER PIN, 3/32" X 1" LG	2
77			
78	50209-G2	SLOTTED NUT, 7/16 - 20	1
79	10387-G2	COTTER PIN, 3/32" X 1" LG	1
		·	







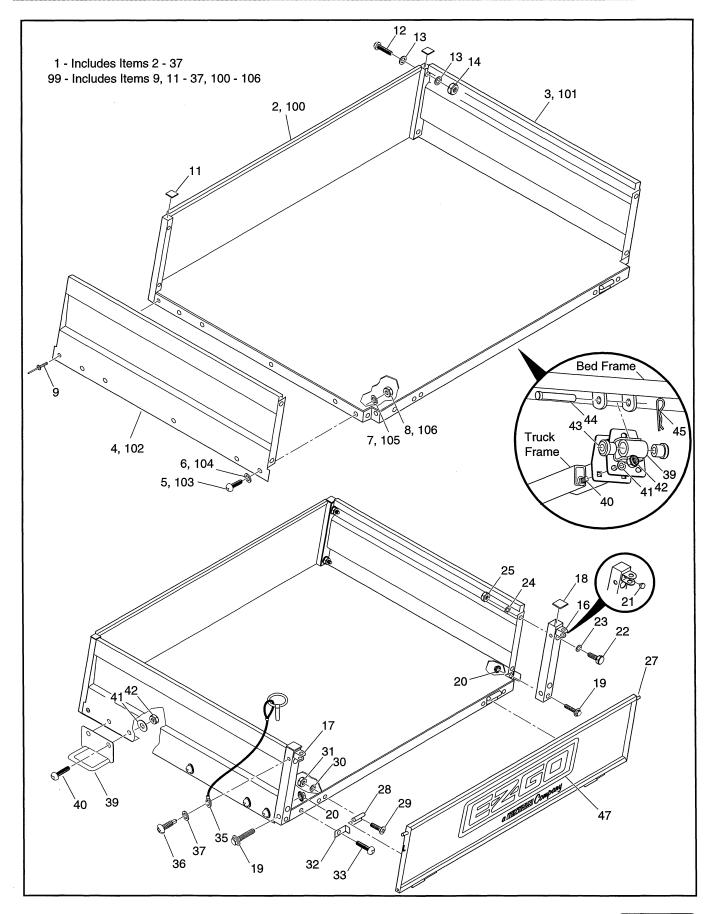
ITEM	PART NO.	1 2 3 4 5 DESCRIPTION	QTY.
1	71711-G03	TRUCK BED ASSEMBLY, 40" (MANUAL DUMP) (INCLUDES ITEMS 2 - 42)	1
2	71719-G01	BED FRAME, 40"	1
3	71714-G01	SIDE PANEL, 40" (PASSENGER SIDE)	1
4	71714-G02	SIDE PANEL, 40" (DRIVER SIDE)	1
5	16705-G3	SCREW, 1/4-20 X 3/4" LG	8
6	00915-G1	BONDED WASHER, 1/4"	8
7	00559-G7	WASHER, 1/4"	8
8	14390-G4	LOCK NUT, 1/4-20	8
9	14601-G8	RIVET, 3/8" X 11/16" LG (ALUMINUM)	2
10			
11	71717-G01	END CAP 1"	2
12	16705-G6	SCREW, 1/4-20 X 1 3/4" LG	4
13	00915-G1	BONDED WASHER, 1/4"	8
14	14390-G4	LOCK NUT, 1/4-20	4
15			
16	71837-G01	POST (PASSENGER SIDE)	1
17	71837-G02	POST (DRIVER SIDE)	1
18	71718-G01	TUBE CAP, 1 1/2"	2
19	13437-G8	LOCK SCREW, 3/8-16	4
20	11027-G5	LOCK NUT, 3/8-16	4
21	71838-G01	BUMPER	2
22	16705-G3	SCREW, 1/4-20 X 3/4" LG	4
23	00915-G1	WASHER, 1/4"	4
24	00559-G7	WASHER, 1/4"	4
25	14390-G4	LOCK NUT, 1/4-20	4
26			
27	71732-G01	TAILGATE	. 1
28	27666-G01	HINGE	. 2
29	01002-G08	BOLT, 1/4-20 X 1" LG	4
30	00559-G7	WASHER, 1/4"	. 4

ITEM	PART NO.	1 2 3 4 5 DESCRIPTION	QTY.
31	14390-G4	LOCK NUT, 1/4 - 20	4
32	71748-G01	TAILGATE KEEPER	1
33	16705-G3	SCREW, 1/4-20 X 3/4" LG	1
34			
35	71083-G01	TAILGATE CABLE	2
36	00106-G6	SELF-TAPPING SCREW, #12 - 24 X 3/4" LG	2
37	00915-G1	WASHER, 1/4"	2
38			
39	71794-G01	LIFT HANDLE	1
40	00976-G08	SCREW, 5/16 - 18 X 1" LG	2
41	00559-G8	WASHER, 5/16"	2
42	11098-G6	LOCK NUT, 5/16 - 18	2
43			
44	70396-G01	BED PIVOT	2
45	00764-G2	CARRIAGE BOLT, 5/16 X 1" LG	6
46	00559-G8	WASHER, 5/16"	. 6
47	11098-G6	LOCK NUT, 5/16-18	6
48	70291-G01	RUBBER BUSHING	. 4
49	21682-G1	CLEVIS PIN, 1/2" X 2 7/8" LG	
50	21683-G1	COTTER PIN, 15/32" X 2 11/16"	
51			
52	71831-G01	BED LATCH	. 1
53	71704-G01	HANDLE GRIP	. 1
54	71827-G01	LATCH BRACKET	. 2
55	01014-G03	CARRIAGE BOLT, 1/4 - 20 X 3/4" LG	. 4
56	00559-G7	WASHER, 1/4"	. 4
57	14390-G4	LOCK NUT, 1/4 - 20	. 4
58	71707-G01	EXTENSION SPRING	. 2
59			
60	71766-G01	CATCH BRACKET	. 2

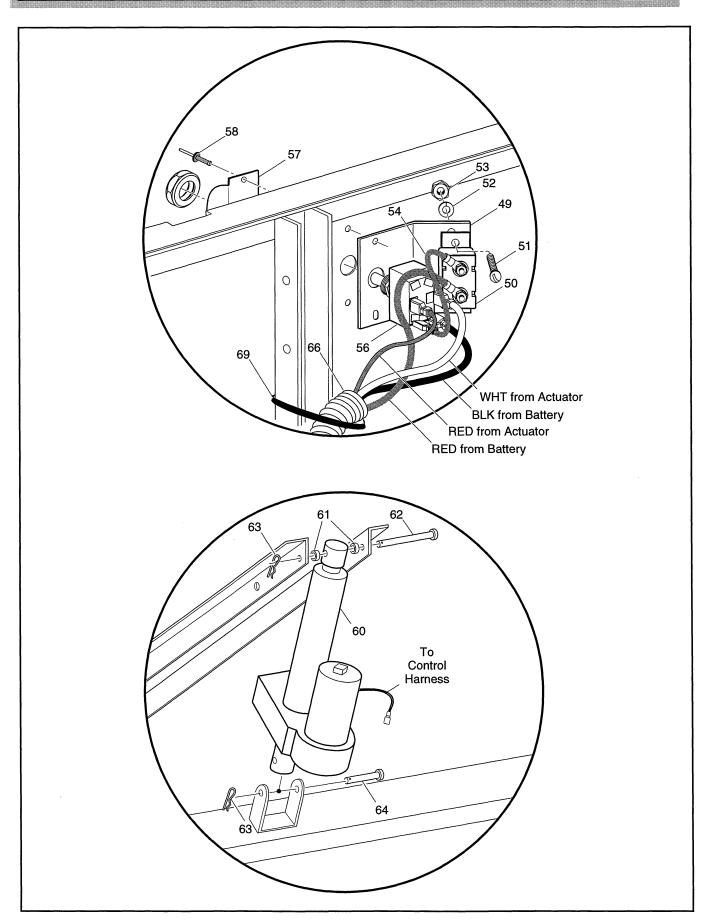
ITEM	PART NO.	1 2 3 4 5 DESCRIPTION	QTY.
61	00414-G6	BOLT, 1/4 - 20 X 3/4" LG	4
62	00559-G7	WASHER, 1/4"	4
63	14390-G4	LOCK NUT, 1/4-20	4
64			
65	71673-G01	PROP BRACKET	1
66	71657-G01	PROP ROD	1
67	00560-G3	WASHER, 1/2"	1
68	15121-G1	WASHER, 1 1/4" X 3/8"	2
69	10387-G3	COTTER PIN, 3/32 X 3/4" LG	2
70			
71	71901-G01	E-Z-GO DECAL (E-Z-GO)	1
72	71771-G01	LABEL (TILT WARNING)	1
73	74234-G01	BED LINER, 40"	1
74	74235-G01	TAILGATE LINER	1
75	18436-G1	RIVET, 1/4" X 1/2" LG	4
76	14601-G10	RIVET, 5/32" X 7/16" LG	6
77	71517-G03	BED CAPACITY DECAL	1
78			
79	28331-G01	RAMP SUPPORT (PASSENGER SIDE)	1
80	28331-G02	RAMP SUPPORT (DRIVER SIDE)	1
81	00438-G8	BOLT, 5/16 - 18 X 1" LG	2
82	00559-G8	WASHER, 5/16"	4
83	11098-G6	LOCK NUT, 5/16 - 18	2
84	00428-G6	BOLT, 3/8 - 16 X 2 3/4" LG	2
85	00562-G1	WASHER, 3/8"	
86	11098-G5	LOCK NUT, 3/8 - 16	2
87			
88	20264-G1	UPPER RAMP	1
89	20257-G2	LOWER RAMP	1
90			

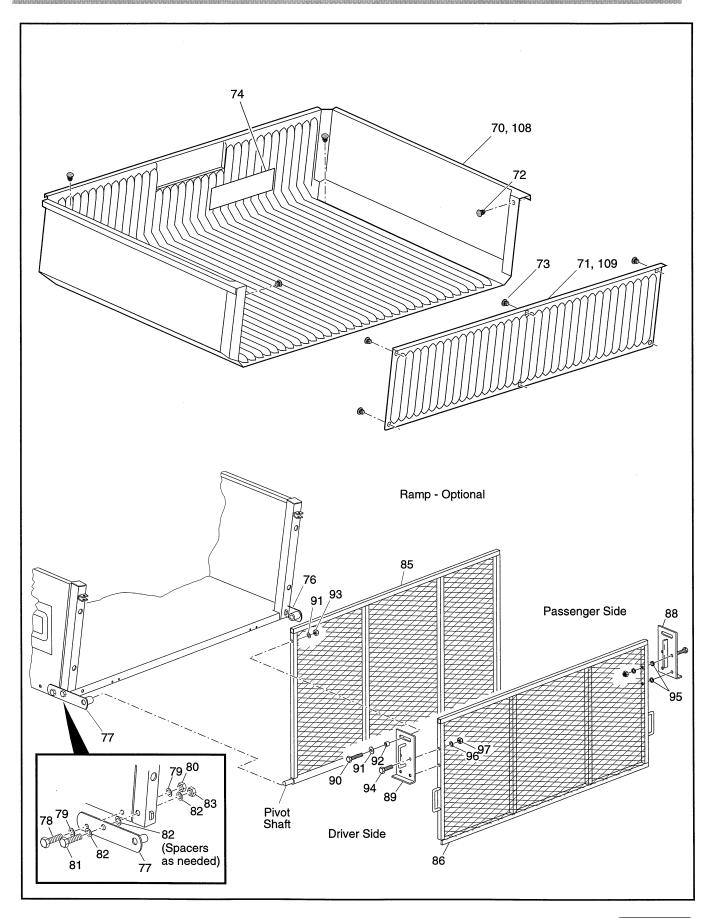
When ordering parts, please specify the model and serial number of the product. * Indicates a component that is not available as an individual part. G** Indicates consult Customer Service Department for additional information.

ITEM	PART NO.	1 2 3 4 5 DESCRIPTION	QTY.
91	20252-G1	PIVOT (PASSENGER SIDE)	1
92	20252-G2	PIVOT (DRIVER SIDE)	1
93	00427-G8	BOLT, 3/8 - 16 X 2" LG	2
94	00562-G1	WASHER, 3/8"	4
95	20275-G1	PIVOT SPACER	2
96	11098-G5	LOCK NUT, 3/8 - 16	2
97	00439-G6	BOLT, 5/16 - 18 X 1 3/4" LG	4
98	00569-G2	WASHER, 5/16"	4
99	00559-G8	WASHER, 5/16"	4
100	11098-G6	LOCK NUT, 5/16 - 18	4
101			
102	XXXXX-XX	BOLT, 1/4 - 20 X 7/8" LG (SEE BODY SECTION)	
103	XXXXX-XX	WASHER, 1/4" (SEE BODY SECTION)	
104	XXXXX-XX	LOCK NUT, 1/4 - 20 (SEE BODY SECTION)	
105			
106	71711-G04	TRUCK BED ASSEMBLY, 48" (MANUAL DUMP) (INCLUDES ITEMS 9, 11- 42, 107 - 113)	1
107	71719-G02	BED FRAME, 48"	
108	71742-G01	SIDE PANEL, 48" (PASSENGER SIDE)	
109	71742-G02	SIDE PANEL, 48" (DRIVER SIDE)	
110	16705-G3	SCREW, 1/4 - 20 X 3/4" LG	10
111	00915-G1	BONDED WASHER, 1/4"	10
112	00559-G7	WASHER, 1/4"	10
113	14390-G4	LOCK NUT, 1/4 - 20	10
114			
115	74033-G02	BED LINER, 48"	1
116	74036-G01	TAILGATE LINER, 48"	. 1
		,	



TRUCK BED, ELECTRIC LIFT





TRUCK BED, ELECTRIC LIFT

ITEM	PART NO.	1 2 3 4 5 DESCRIPTION	QTY.
1	71711-G01	TRUCK BED ASSEMBLY, 40" (ELECTRIC DUMP) (INCLUDES ITEMS 2-37)	1
2	71719-G01	BED FRAME, 40"	1
3	71714-G01	SIDE PANEL, 40" (PASSENGER SIDE)	1
4	71714-G02	SIDE PANEL, 40" (DRIVER SIDE)	1
5	16705-G3	SCREW, 1/4-20 X 3/4" LG	10
6	00915-G1	BONDED WASHER, 1/4"	10
7	00559-G7	WASHER, 1/4"	10
8	14390-G4	LOCK NUT, 1/4-20	10
9	14601-G8	RIVET, 3/8" X 11/16" LG (ALUMINUM)	2
10			
11	71717-G01	END CAP, 1"	2
12	16705-G6	SCREW, 1/4-20 X 1 3/4" LG	4
13	00915-G1	WASHER, 1/4"	8
14	14390-G4	LOCK NUT, 1/4-20	4
15			
16	71837-G01	POST (PASSENGER SIDE)	1
17	71837-G02	POST (DRIVER SIDE)	1
18	71718-G01	END CAP, 1 1/2"	2
19	13437-G8	LOCK SCREW, 3/8-16 X 2" LG	
20	11027-G5	LOCK NUT, 3/8-16	
21	71838-G01	BUMPER	. 2
22	16705-G3	SCREW, 1/4-20 X 3/4" LG	. 4
23	00915-G1	BONDED WASHER, 1/4"	. 4
24	00559-G7	WASHER, 1/4"	. 4
25	14390-G4	LOCK NUT, 1/4-20	
26			
27	71732-G01	TAILGATE	. 1
28	27666-G01	HINGE	
29	01002-G08	BOLT, 1/4-20 X 1" LG	. 4
30	00559-G7	WASHER, 1/4"	. 4

ITEM	PART NO.	1 2 3 4 5 DESCRIPTION	QTY.
31	14390-G4	LOCK NUT, 1/4-20	4
32	71748-G01	TAILGATE KEEPER	1
33	16705-G3	SCREW, 1/4-20 X 3/4" LG	1
34			
35	71083-G01	TAILGATE CABLE	2
36	00106-G6	SELF-THREADING SCREW, #12-24 X 3/4" LG	2
37	00915-G1	WASHER, 1/4"	2
38			
39	70396-G01	BED PIVOT	2
40	00764-G1	CARRIAGE BOLT, 5/16 - 18 X 3/4" LG	6
41	00559-G8	WASHER, 5/16"	6
42	11098-G6	LOCK NUT, 5/16-18	6
43	70291-G01	RUBBER BUSHING	4
44	21682-G1	CLEVIS PIN, 1/2" X 2 7/8" LG	2
45	21683-G1	COTTER PIN, 15/32" X 2 11/16" LG	2
46			
47	71901-G01	E-Z-GO DECAL (E-Z-GO)	1
48			
49	74165-G01	CIRCUIT BREAKER MOUNTING BRACKET	1
50	21320-G3	CIRCUIT BREAKER, 30 AMP, 12V	1
51	00150-G4	SCREW, #10-24 X 1/2" LG	2
52	00565-G5	LOCK WASHER, #10	2
53	00526-G3	NUT, #10-24	2
54	25976-G14	14 GA WIRE (RED 5")	1
55			
56	27680-G01	TOGGLE SWITCH	1
57	27447-G01	TOGGLE GUARD	1
58	10570-G9	RIVET, 1/8" X 11/32" LG	2
59			
60	27612-G02	ELECTRIC ACTUATOR	1

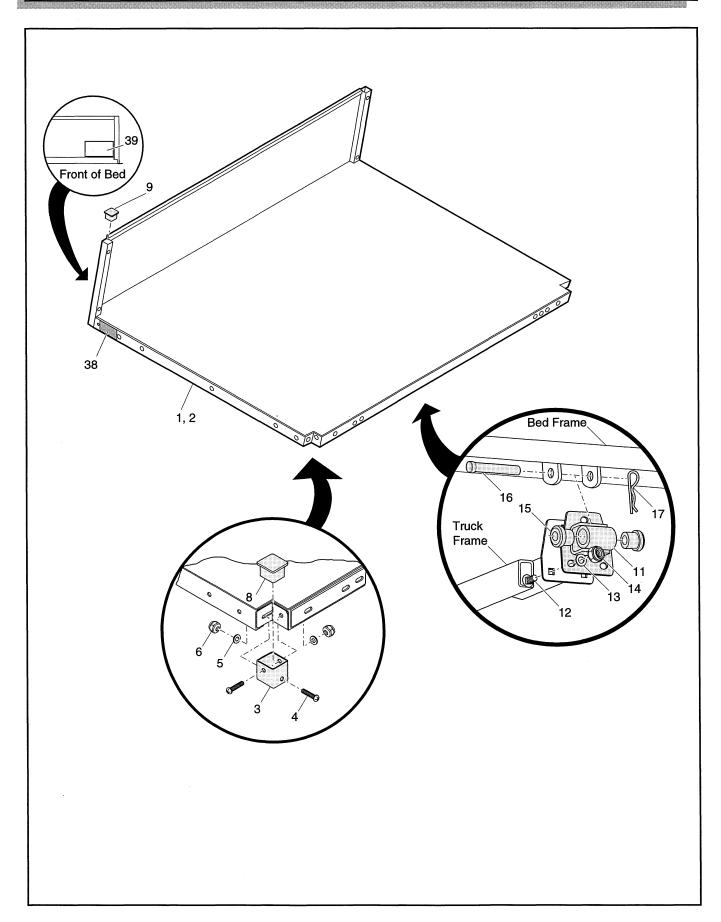
TRUCK BED, ELECTRIC LIFT

ITEM	PART NO.	1 2 3 4 5 DESCRIPTION	QTY.
61	27613-G01	SPACER	2
62	14443-G10	CLEVIS PIN, 1/2" X 3" LG	1
63	21683-G1	COTTER PIN, 2 11/16" LG	2
64	14443-G11	CLEVIS PIN, 1/2" X 1 7/8" LG	1
65			
66	74163-G01	WIRE HARNESS	1
67	11845-G3	CABLE CLIP	2
68	00532-G3	NUT, 5/16-18	2
69	17618-G1	WIRE TIE	8
70	74234-G01	BED LINER, 40"	1
71	74235-G01	TAILGATE LINER	1
72	18436-G1	RIVET, 1/4" X 1/2" LG	4
73	14601-G10	RIVET, 5/32" X 7/16" LG	6
74	71517-G03	BED CAPACITY DECAL	1
75			
76	28331-G01	RAMP SUPPORT (PASSENGER SIDE)	1
77	28331-G02	RAMP SUPPORT (DRIVER SIDE)	1
78	00438-G8	BOLT, 5/16-18 X 1" LG	2
79	00559-G8	WASHER, 5/16"	4
80	11098-G6	LOCK NUT, 5/16 - 18	2
81	00428-G6	BOLT, 3/8 - 16 X 2 3/4" LG	2
82	00562-G1	WASHER, 3/8"	6
83	11098-G5	LOCK NUT, 3/8-16	2
84			
85	20264-G1	UPPER RAMP	1
86	20257-G2	LOWER RAMP	1
87			
88	20252-G1	PIVOT (PASSENGER SIDE)	1
89	20252-G2	PIVOT (DRIVER SIDE)	1
90	00427-G8	BOLT, 3/8-16 X 2" LG	2

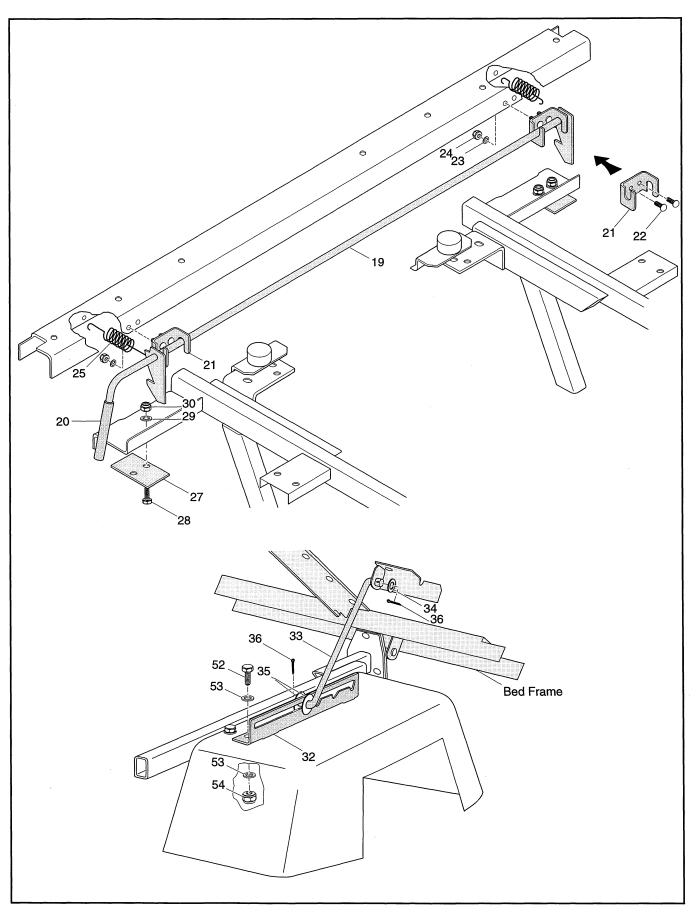
ITEM	PART NO.	1 2 3 4 5 DESCRIPTION	QTY.
91	00562-G1	WASHER, 3/8"	4
92	20275-G1	PIVOT SPACER	2
93	11098-G5	LOCK NUT, 3/8-16	2
94	00439-G6	BOLT, 5/16-18 X 1 3/4" LG	4
95	00569-G2	WASHER, 5/16"	4
96	00559-G8	WASHER, 5/16"	4
97	11098-G6	LOCK NUT, 5/16-18	4
98			
99	71711-G02	TRUCK BED ASSEMBLY, 48" (ELECTRIC DUMP) (INCLUDES ITEMS 9, 11- 37, 100 - 106)	1
100	71719-G02	BED FRAME, 48"	1
101	71742-G01	SIDE PANEL, 48", (PASSENGER SIDE)	1
102	71742-G02	SIDE PANEL, 48", (DRIVER SIDE)	1
103	16705-G3	SCREW, 1/4-20 X 3/4" LG	12
104	00915-G1	BONDED WASHER, 1/4"	12
105	00559-G7	WASHER, 1/4"	12
106	14390-G4	LOCK NUT, 1/4-20	
107			
108	74033-G02	BED LINER, 48"	1
109	74036-G01	TAILGATE LINER, 48"	1

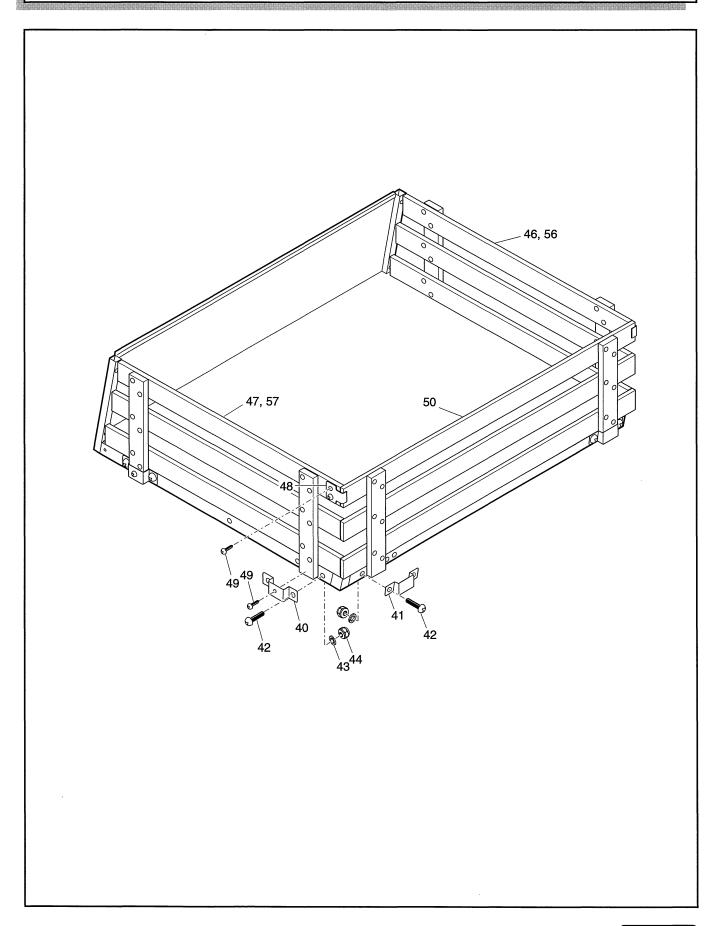
Gasoline Vehicle	
	!





TRUCK BED, FLAT & CARGO



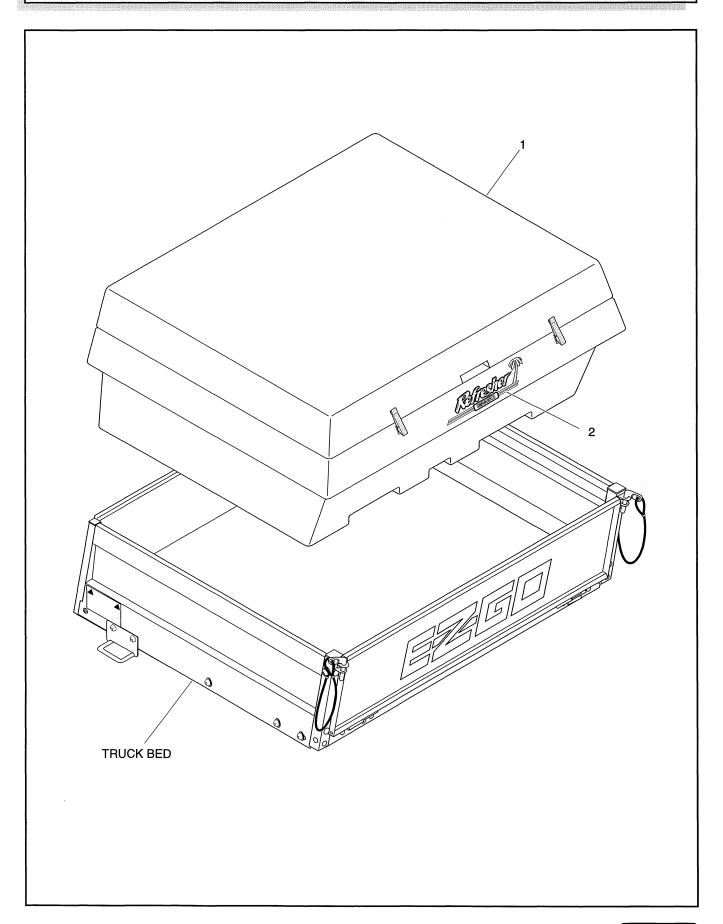


TRUCK BED, FLAT & CARGO

ITEM	PART NO.	1 2 3 4 5 DESCRIPTION	QTY.
1	71719-G01	FLAT BED, 40"	1
2	71719-G02	FLAT BED, 48"	1
3	71772-G01	CORNER TUBE	2
4	00762-G9	SCREW, 5/16 - 18 X 2 1/2" LG	4
5	00559-G8	WASHER, 5/16"	4
6	00550-G3	NUT, 5/16 - 18	4
7			
8	71718-G01	END CAP, 1 1/2"	2
9	71717-G01	END CAP, 1"	2
10			
11	70396-G01	BED PIVOT	2
12	00764-G2	CARRIAGE BOLT, 5/16 - 18 X 1" LG	6
13	00559-G8	WASHER, 5/16"	6
14	11098-G6	LOCK NUT, 5/16-18	6
15	70291-G01	RUBBER BUSHING	4
16	21682-G1	CLEVIS PIN, 1/2" X 3" LG	2
17	21683-G1	COTTER PIN, 15/32" X 2 11/16" LG	2
18			
19	71831-G01	BED LATCH	1
20	71704-G01	HANDLE GRIP	1
21	71827-G01	LATCH BRACKET	2
22	01014-G03	CARRIAGE BOLT, 1/4-20 X 3/4" LG	4
23	00559-G7	WASHER, 1/4"	4
24	14390-G4	LOCK NUT, 1/4-20	4
25	71707-G01	EXTENSION SPRING	2
26			
27	71766-G01	CATCH BRACKET	2
28	00414-G6	BOLT, 1/4-20 X 3/4" LG	4
29	00559-G7	WASHER, 1/4"	4
30	14390-G4	LOCK NUT, 1/4-20	4

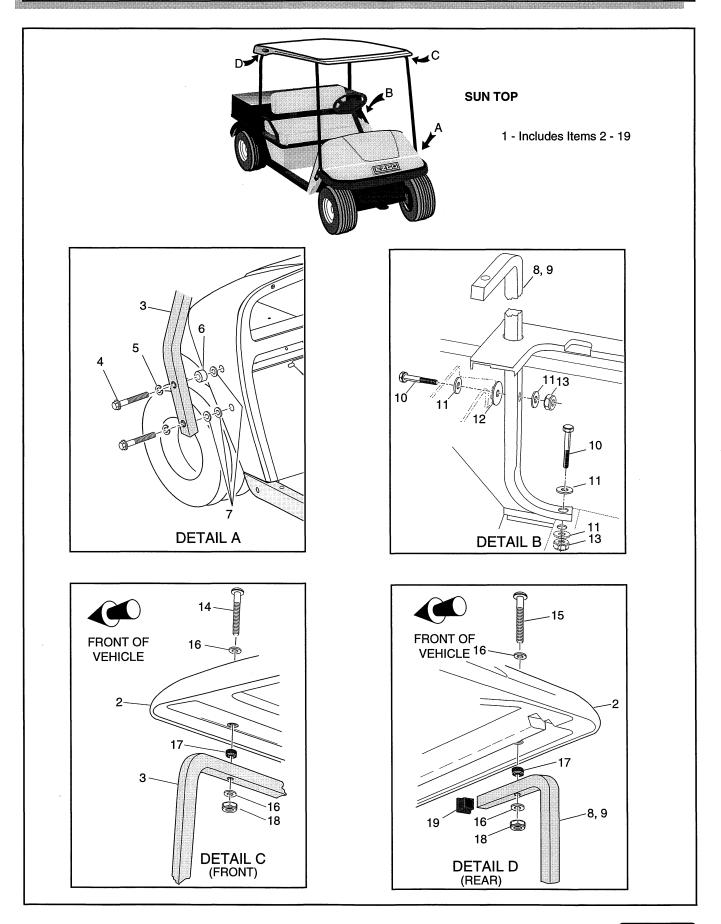


ITEM	PART NO.	1 2 3 4 5 DESCRIPTION	QTY.
31			
32	71673-G01	PROP BRACKET	1
33	71657-G01	PROP ROD	1
34	00560-G3	WASHER, 1/2"	1
35	15121-G1	WASHER, 1 1/4" X 3/8"	2
36	10387-G3	COTTER PIN, 3/32 X 3/4" LG	
37			
38	71777-G01	DECAL (WARNING)	1
39	71200-G01	LABEL (LOAD WARNING)	1
40	74157-G01	SIDE RAIL SUPPORT	4
41	74161-G01	BACK RAIL SUPPORT	2
42	16705-G1	SCREW, 1/4-20 X 1" LG	12
43	00559-G7	WASHER, 1/4"	12
44	14390-G4	NUT, 1/4-20	12
45			
46	74167-G01	SIDE CARGO RACK, 40" (PASSENGER SIDE)	1
47	74167-G02	SIDE CARGO RACK, 40" (DRIVER SIDE)	
48	74079-G01	TAILGATE RETAINER BRACKET	2
49	00666-G6	SCREW, #10 - 12 X 3/4" LG	8
50	74162-G03	REAR CARGO RACK	
51			
52	XXXXX-XX	BOLT, 1/4 - 20 X 7/8" LG (SEE BODY SECTION)	
53	XXXXX-XX	WASHER, 1/4" (SEE BODY SECTION)	
54	XXXXX-XX	LOCK NUT, 1/4 - 20 (SEE BODY SECTION)	
55			
56	74168-G01	SIDE CARGO RACK, 48" (PASSENGER SIDE)	. 1
57	74168-G02	SIDE CARGO RACK, 48" (DRIVER SIDE)	1
58			

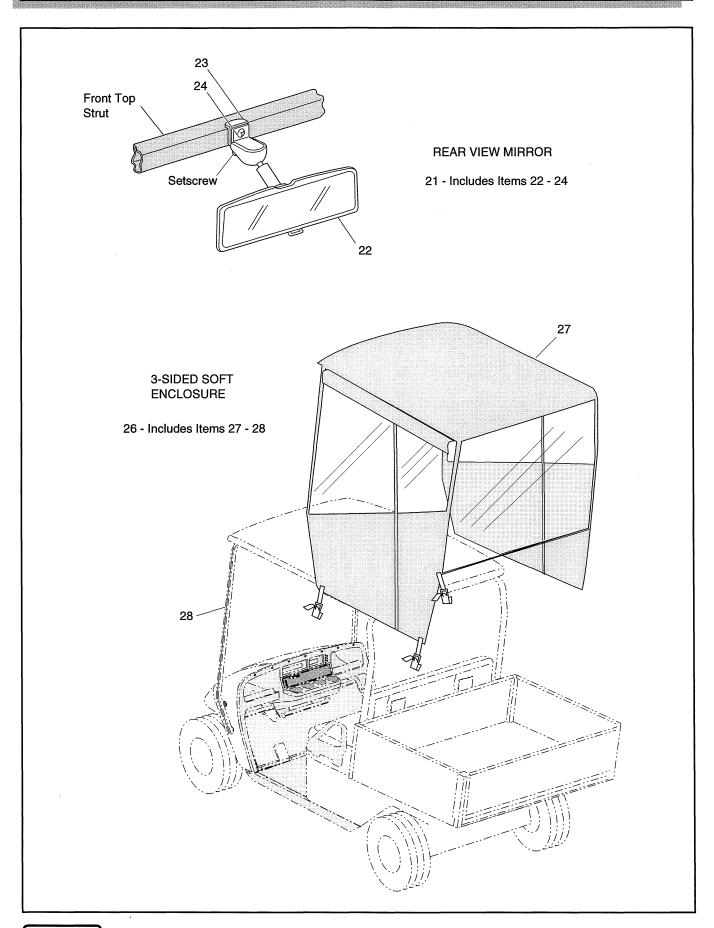


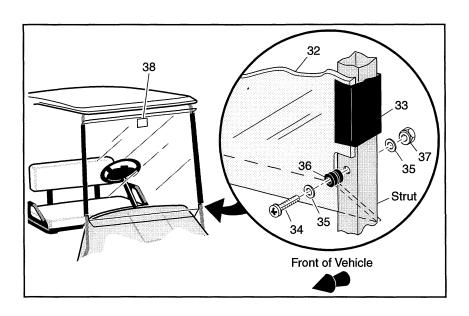
ITEM	PART NO.	1 2 3 4 5 DI	SCRIPTION	YTÇ.
1	75420-G02	REFRESHER COOLER		1
2	28093-G01	REFRESHER DECAL		1
i				
			·	
				-

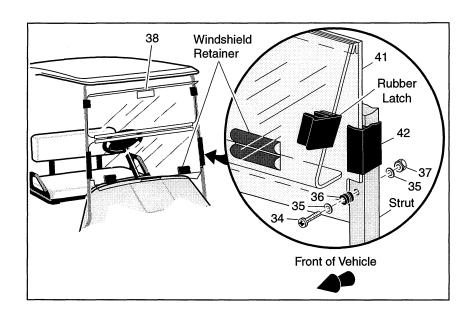
Gasoline Vehicle



WEATHER PROTECTION







WEATHER PROTECTION

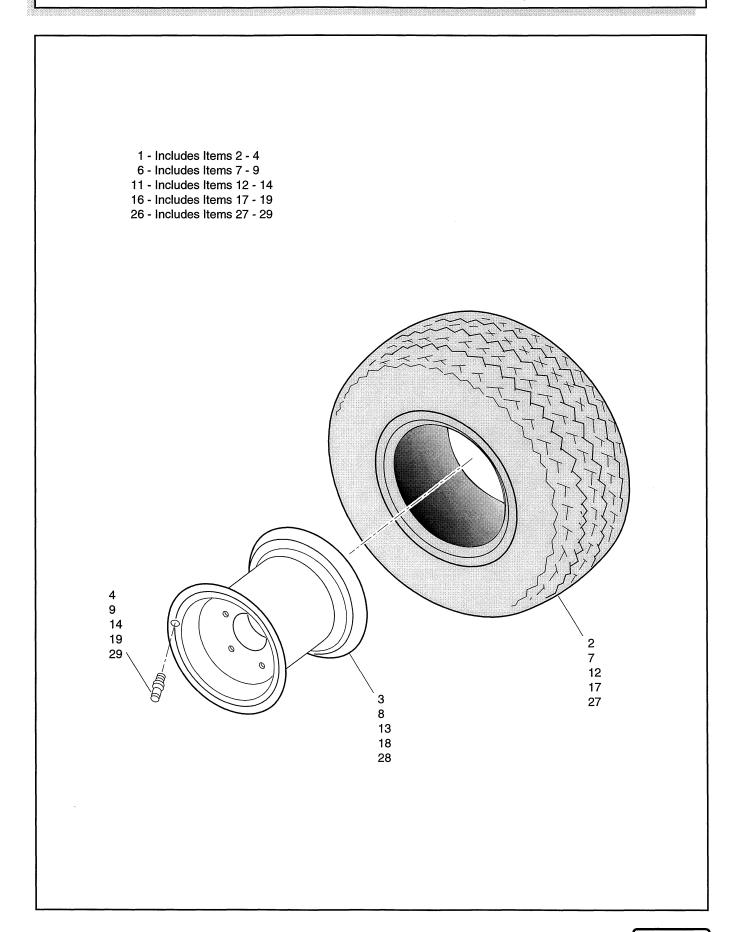
ITEM	PART NO.	1 2 3 4 5 DESCRIPTION	QTY.
1	75350-G**	SUN TOP KIT (INCLUDES ITEMS 2 - 19)	1
2	27069-G**	SUN TOP	1
3	75045-G01	FRONT STRUT	1
4	01035-G01	BOLT, 5/16 - 18 X 2 1/4" LG	
5	00905-G8	LOCK WASHER, 5/16"	4
6	75048-G01	SPACER, 1/2"	2
7	00570-G2	WASHER, 5/16"	6
8	75343-G01	REAR STRUT (PASSENGER SIDE)	
9	75343-G02	REAR STRUT (DRIVER SIDE)	1
10	00439-G6	BOLT, 5/16 - 18 X 1 3/4" LG	4
11	00571-G2	WASHER, 5/16"	8
12	15121-G1	WASHER, 3/8"	2
13	11098-G6	LOCK NUT, 5/16 - 18	4
14	00753-G5	SCREW, 1/4 - 20 X 2" LG (STAINLESS STEEL)	2
15	00753-G6	SCREW, 1/4 - 20 X 2 1/4" LG (STAINLESS STEEL)	
16	00559-G7	WASHER, 1/4"	8
17	75051-G01	SPACER	
18	00891-G2	LOCK NUT, 1/4 - 20	4
19	19853-G1	END CAP, 1"	
20			
21	19528-G2	REAR VIEW MIRROR KIT (REQUIRES SUN TOP) (INCLUDES ITEMS 22 - 24)	1
22	19496-G1	REAR VIEW MIRROR	1
23	19502-G2	SUPPORT BRACKET	1
24	19527-G1	SCREW, #8 - 32 X 5/8" LG (STAINLESS STEEL)	1
25			l :
26	75367-G03	3 SIDED SOFT ENCLOSURE (REQUIRES SUN TOP) (INCL ITEMS 27 - 28)	1
27	*	ENCLOSURE	1
28	*	VELCROR	Α/


Gasoline Vehicle

Replacement parts for the windshield may be obtained from Eagle Parts, Inc. 1811 Wilkinson Rd. Augusta, GA 30904. Telephone (706) 729-9911 or FAX (706) 729-9955
* Indicates a component that is not available as an individual part.


G** Indicates consult Customer Service Department for additional information.

ITEM	PART NO.	1 2 3 4 5 DESCRIPTION	QTY.	
29				
30				
31	75524-G01	WINDSHIELD KIT (FLAT) (INCLUDES ITEMS 32 - 38)		
32	EGWFX03	WINDSHIELD (FLAT) (30/70 DURAYL)		
33	EGWHC12	SASH, 26" LG		
34	EGWHS12	BOLT, 1/4 - 20 X 1 3/4' LG. (STAINLESS STEEL)	2	
35	EGWHW12	WASHER, 1/4" (STAINLESS STEEL)	4	
36	EGWHG13	RUBBER GROMMET	2	
37	EGWHN12	LOCK NUT, 1/4 - 20 (STAINLESS STEEL)	. 2	
38	EGWHL14	SAFETY LABEL	. 1	
39				
40	75525-G01	WINDSHIELD KIT (SPLIT) (INCLUDES ITEMS 41, 42, 34 - 38)		
41	EGWSX03	WINDSHIELD (SPLIT) (30/70 DURAYL)	. 1	
42	EGWHC10	SASH, 12" LG	. 2	
İ				
;				





6" CHROME HUBCAP 22



GOLD / SILVER SPOKE HUBCAP 23, 24



8" CHROME HUBCAP 21

WHEELS AND TIRES

When ordering parts, please specify the model and serial number of the product.

* Indicates a component that is not available as an individual part.

G** Indicates consult Customer Service Department for additional information.

ITEM	PART NO.	1 2 3 4 5 DESCRIPTION	QTY.	
1	27772-G09	WHEEL AND TIRE ASSEMBLY, LINKS 1 (INCLUDES ITEMS 2 - 4)	AR	
2	27772-G10	CARLISLE TIRE (LINKS 1 18 X 8.5 - 8)	AR	
3	15169-G1	WHEEL RIM (4 LUG)	AR	
4	11657-G1	VALVE STEM		
5				
6	27772-G03	WHEEL AND TIRE ASSEMBLY, TURF SAVER (INCLUDES ITEMS 7 - 9)		
7	27772-G07	CARLISLE TIRE (TURF SAVER 18 X 8.5 - 8)		
8	15169-G1	WHEEL RIM (4 LUG)		
9	11657-G1	VALVE STEM	AR	
10				
11	27775-G01	WHEEL AND TIRE ASSEMBLY, USA TRAIL (INCLUDES ITEMS 12 - 14)	AR	
12	27775-G02	CARLISLE TIRE (USA TRAIL 6 PLY 18.5 X 8.5 - 8)	AR	
13	15169-G1	WHEEL RIM (4 LUG)	AR	
14	11657-G1	VALVE STEM	AR	
15				
16	27784-G01	WHEEL AND TIRE ASSEMBLY, USA TRAIL (INCLUDES ITEMS 17 - 19)	AR	
17	27784-G03	CARLISLE TIRE (USA TRAIL 5.70 - 8)	AR	
18	33678-G01	WHEEL RIM (4 LUG)	AR	
19	26482-G01	VALVE STEM (METAL)		
20				
21	14913-G*	8" CHROME HUBCAP (OPTIONAL)	AR	
22	16042-G*	6" CHROME HUBCAP (OPTIONAL)	AR	
23	19241-G*	GOLD SPOKE HUBCAP (OPTIONAL)	AR	
24	19241-G*	SILVER SPOKE HUBCAP (OPTIONAL)	AR	
25				
26	27772-G01	WHEEL AND TIRE ASSEMBLY, LINKS (INCLUDES ITEMS 27 - 29)	AR	
27	27772-G05	CARLISLE TIRE (LINKS 18 X 8.5 - 8)	AR	
28	15169-G1	WHEEL RIM (4 LUG)	AR	
29	11657-G1	VALVE STEM	AR	
	<u> </u>	L		

SPECIALTY PRODUCTS

SPECIALTY PRODUCTS

SPECIALTY PRODUCTS

SPECIAL TOOLS	Part No.
DRIVE CLUTCH PULLER	19779-G2
FLYWHEEL PULLER	27111-G01
CAM PULLEY TOOL	27851-G01
TACHOMETER	72526-G01
FEELER GAUGE	72525-G01
COMPRESSION TESTER	72524-G01
ENGINE REBUILD MANUAL	27615-G01
REAR AXLE REBUILD MANUAL	27660-G01
CURRENT INDICATOR	16489-G1
DIGITAL MULTI-METER	27481-G01
CRIMPING TOOL	27765-G01
SLIDE HAMMER (AXLE/HUB REMOVAL)	15947-G1
SLIDE HAMMER (AXLE REMOVAL ONLY)	18753-G1
PERFORMANCE PRODUCTS	
BATTERY PROTECTOR, 14 OZ AEROSOL	75500-G01
CARBURETOR & CHOKE CLEANER, 15 OZ AEROSOL	75501-G01
WHITE LITHIUM GREASE, 14 OZ AEROSOL	
PENETRANT/LUBRICANT, 15 OZ AEROSOL	75503-G01
MULTI-PURPOSE CLEANER & DEGREASER, 14 OZ AEROSOL	75504-G01
MULTI-PURPOSE HAND CLEANER, 32 OZ LIQUID	75505-G01
BATTERY CLEANER, 32 OZ W/TRIGGER SPRAYER	75506-G01
BIODEGRADEABLE CLEANER, 32 OZ W/TRIGGER SPRAYER	75507-G01
MULTI-PURPOSE VALUE PACK	75508-G01
•BATTERY PROTECTOR, 4 OZ AEROSOL	
•PENETRANT/LUBRICANT, 4 OZ AEROSOL	
•WHITE LITHIUM GREASE, 4 OZ AEROSOL	
•CARBURETOR & CHOKE CLEANER, 4 OZ AEROSOL	
PAINT	
HUNTER GREEN - TOUCH-UP PEN	28432-G02
INDUSTRIAL YELLOW - TOUCH-UP PEN	28432-G03
HUNTER GREEN - 12 OZ. AEROSOL	28140-G09
INDUSTRIAL YELLOW - 12 OZ. AEROSOL	28140-G14
ENGINE OIL	
4-CYCLE ENGINE OIL, 10W-30, 5 GALLON	25730-G03
4-CYCLE ENGINE OIL, 10W-30, 12 QUART CASE	25730-G04
4-CYCLE ENGINE OIL, 10W-30, QUART BOTTLE	25730-G06

ACCESSORIES

ACCESSORIES LIST



ACCESSORIES

	Kit	Manual
ACCESSORY LIST	Number	Section
ASHTRAY KIT	75109-G02	BODY
BED LINER KIT (40")	74035-G03	TRUCKBED
BED LINER KIT (48")	74035-G04	TRUCKBED
CAB, STEEL (WITHOUT DOORS)	74240-G0*	CAB & VAN BOX
DOME LIGHT	20495-G2	CAB & VAN BOX
DOOR SET (STEEL)	74241-G0*	CAB & VAN BOX
DOOR SET (VINYL)	74242-G01	CAB & VAN BOX
DUMP KIT, ELECTRIC	74164-G02	TRUCKBED
ENCLOSURE, SOFT, 3 SIDED	75367-G0*	WEATHER PROTECTION
FAN, COOLING / DEFROSTING	74242-G01	CAB & VAN BOX
HEATER	22559-G2	CAB & VAN BOX
HITCH KIT (BALL)	75326-G02	BODY
HITCH KIT ("C")	75327-G02	BODY
HOUR METER KIT	75114-G02	ELECTRICAL SYSTEM
MIRROR, RECTANGULAR, SIDE MOUNTED	27924-G01	WEATHER PROTECTION
MIRROR KIT, INSIDE REAR VIEW	19528-G2	WEATHER PROTECTION
MIRROR KIT, ROUND, SIDE MOUNTED (6" CONVEX)	75400-G01	WEATHER PROTECTION
RAMP KIT	28334-G01	TRUCKBED
SPARK ARRESTOR KIT	25747-G01	ENGINE & MUFFLER
STROBE LIGHT, CAB MOUNTED	74245-G01	CAB & VAN BOX
STROBE LIGHT, STRUT MOUNTED	75354-G02	ELECTRICAL SYSTEM
SUN TOP KIT	75350-G0*	WEATHER PROTECTION
SWITCH PANEL KIT	74250-G01	CAB & VAN BOX
TURN SIGNAL KIT	75107-G02	ELECTRICAL SYSTEM
VAN BOX	28361-G01	CAB & VAN BOX
WHEEL COVERS 6" CHROME	16042-G*	WHEELS & TIRES
WHEEL COVERS 8" CHROME	14913-G*	WHEELS & TIRES
WHEEL COVERS, GOLD SPOKE	19241-G*	WHEELS & TIRES
WHEEL COVERS, SILVER SPOKE	19241-G*	WHEELS & TIRES
WINDSHIELD KIT (REQUIRES SUN TOP KIT)	75524-G01	WEATHER PROTECTION
SPLIT WINDSHIELD KIT (REQUIRES SUN TOP KIT)	75525-G01	WEATHER PROTECTION
WINDSHIELD WIPER	74244-G01	CAB & VAN BOX
WORK LIGHTS, CAB MOUNTED	74247-G01	CAB & VAN BOX
WORK LIGHTS, STRUT MOUNTED		
WORK LIGHTS AND STROBE, STRUT MOUNTED	75354-G03	ELECTRICAL SYSTEM



a TEXTRON Company

E-Z-GO Division of Textron Inc.

P.O. Box 388 Augusta, Georgia USA 30903-0388

Inside USA Phone: 1-800-227-7029, FAX: 1-800-752-6175

Outside USA Phone: 010-1-706-798-4311, FAX: 010-1-706-771-4601

Copyrighted Material This manual may not be reproduced in whole or in part without the express permission of E-Z-GO Division of Textron Inc. Technical Communications Department