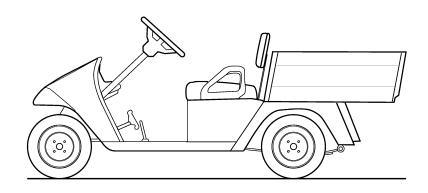






# SERVICE PARTS MANUAL



# ELECTRIC POWERED UTILITY VEHICLE (800 SERIES)

MODEL YEAR: 1998

REVISED: 6/99

## **SERVICE PARTS MANUAL**





# ELECTRIC POWERED UTILITY VEHICLE

E-Z-GO Division of Textron reserves the right to make design changes without obligation to make these changes on units previously sold and the information contained in this manual is subject to change without notice.

E-Z-GO Division of Textron is not liable for errors in this manual or for incidental or consequential damage that result from the use of material in this manual.

SERVICE PARTS DEPARTMENT INSIDE USA PHONE 1-800-227-7029 FAX 1-800-752-6175
OUTSIDE USA PHONE 010-1-706-798-4311 FAX 010-1-706-771-4601

E-Z-GO DIVISION OF TEXTRON, INC., P.O.BOX 388, AUGUSTA, GEORGIA 30903-0388



#### **LIMITED WARRANTY**

## **WARRANTY**

TO OBTAIN A COPY OF THE LIMITED WARRANTY THAT IS APPLICABLE TO YOUR VEHICLE, CALL OR WRITE YOUR LOCAL DISTRIBUTOR, BRANCH OR THE E-Z-GO WARRANTY DEPARTMENT.

THE USE OF NON E-Z-GO PARTS AND HARDWARE MAY VOID YOUR WARRANTY.

OVERFILLING OF BATTERIES MAY VOID YOUR VEHICLE WARRANTY



SECTIONSPag	ge No.
How to use the <b>E-Z-GO</b> Service Manual	vii
Illustration Page	ge No.
ACCELERATOR	
Accelerator Pedal, Pedal Box	Δ-1
BATTERY CHARGER	.,
	D 1
PowerWise™ Battery Charger	.D-1
BODY	
Front Cowl, Instrument Panel, Floor Panel, Front Shield	
Front Cowl (Metal), Instrument Panel, Floor Panel     Cost From Bottom Trey Color Bonels, Floormat, Cost Wan, Side Bonels, Bonels	
<ul> <li>Seat Frame, Battery Tray, Splash Panels, Floormat, Seat Wrap, Side Panels, Rocker Panels</li> <li>Seat Filler Panels, Rear Fenders, Rear Panel, Front Bumper</li> </ul>	
Ash Tray, Ball Hitch, "C" Hitch	
	0 0
BRAKES  Product Product (with hypothes)	D 4
Brake Pedal (with brake lights)      Brake Pedal (without brake lights)	
Brake Linkage	
Wheel Brake	
CAB & ACCESSORIES	
• Cab	E_1
Cab Mounts, Windshield Wiper	
Doors, Strobe Light	
Control Panel, Fan, Work Light	
DIRECTION SELECTOR	
Direction Selector	F-1
ELECTRIC MOTOR	
Electric Motor	. G-1
ELECTRICAL SYSTEM	
Batteries	. H-1
Charger Receptacle, Fuse Block	. H-2
Ignition Switch, State of Charge Meter, Horn	H-3
Headlight	. H-4
Brake Pedal & Taillight Connections	. H-5



#### **Illustrated Parts Breakdown:**

Illustration	Page No
Turn Signal, Hour Meter	H-6
Work Lights, Strobe Light	H-7
ELECTRONIC SPEED CONTROL - HD	
Electronic Speed Control, Cover, Solenoid	J-1
Electronic Speed Control Wiring, Solenoid Wiring	J-2
FRONT SUSPENSION	
Front Axle, Spindle, Wheel Hub, Shock Absorber, Spring	K-1
REAR AXLE	
Differential Cover, Drain Plug, Vent, Differential Guard	L-1
REAR SUSPENSION	
Spring, Shock Absorber	M-1
SEATING	
Seat Bottom, Seat Back, Hip Restraint	N-1
STEERING	
Steering Box, Steering Shaft/Column/Wheel, Tie Rods	P-1
TRUCKBED	
Manual Dump Bed, Tailgate, Decals	Q-1
Tilt Latch, Bed Stop Cable	Q-2
Bed Liner, Bed Pivot Frame	Q-3
Flat Bed	Q-4
Electric Dump Bed, Tailgate, Decals	Q-9
Bed Liner, Bed Pivot Frame	Q-10
Actuator, Battery Connections, Toggle Switch	Q-11
WEATHER PROTECTION	
Sun Top	
Windshield, Side Mirror	
Inside mirror, 3-Sided Soft Enclosure	R-3
WHEELS AND TIRES	
Tire and Wheel Assembly, Wheel Rim, Valve Stem	
• Hubcaps	S-2

SPECIALTY PRODUCTSA	ppendix A
---------------------	-----------

- Special Tools
- Paint
- Performance Products

ACCESSORIES ...... Appendix B

Accessory Listing



Notes:	
	4100-
	A



#### HOW TO USE THE E-Z-GO SERVICE PARTS MANUAL

This manual is divided into several sections:

- GENERAL INFORMATION
- ILLUSTRATED PARTS BREAKDOWN
- APPENDIX

The first section, GENERAL INFORMATION, contains the following information:

- WARRANTY INFORMATION
- GENERAL INDEX
- HOW TO USE THE E-Z-GO SERVICE PARTS MANUAL

The second section, ILLUSTRATED PARTS BREAKDOWN, contains illustrations and parts lists for all systems of your vehicle.

The third section, APPENDIX, contains a list of Specialty Products and Accessories.

#### **USE OF THE MANUAL**

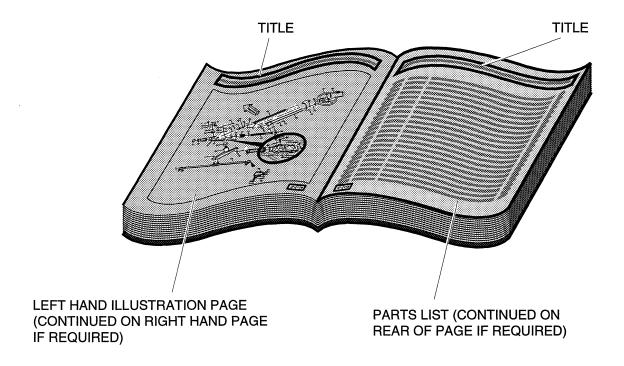
To use this manual, consult the GENERAL INDEX to locate the information or illustration required.

Introduction of some revisions varies due to supply of components; therefore, it is possible that various combinations of components may be found that are not directly reflected by each illustration. Consult the illustration that best suits your situation and then contact the Service Parts Department. It is important that the serial number of your vehicle and its model number be supplied to Service Parts when ordering any replacement components.

Locate the serial number plate (see Body located in the ILLUSTRATED PARTS BREAKDOWN section of this manual for its location) and note the complete number shown on the plate.



#### HOW TO USE THE E-Z-GO SERVICE PARTS MANUAL



#### 1. WHEN THE PART NUMBER IS NOT KNOWN

- Determine the function and application of the part required. Turn to the General Index and select the most appropriate title.
- Turn to the page number indicated and locate the desired part on the illustration.
- From the illustration, obtain the item number assigned to the desired part. Refer to the accompanying description for specific information regarding the part.

#### 2. IF YOU KNOW THE PART NUMBER

Locate the part number or description in the appropriate column on the parts list page.

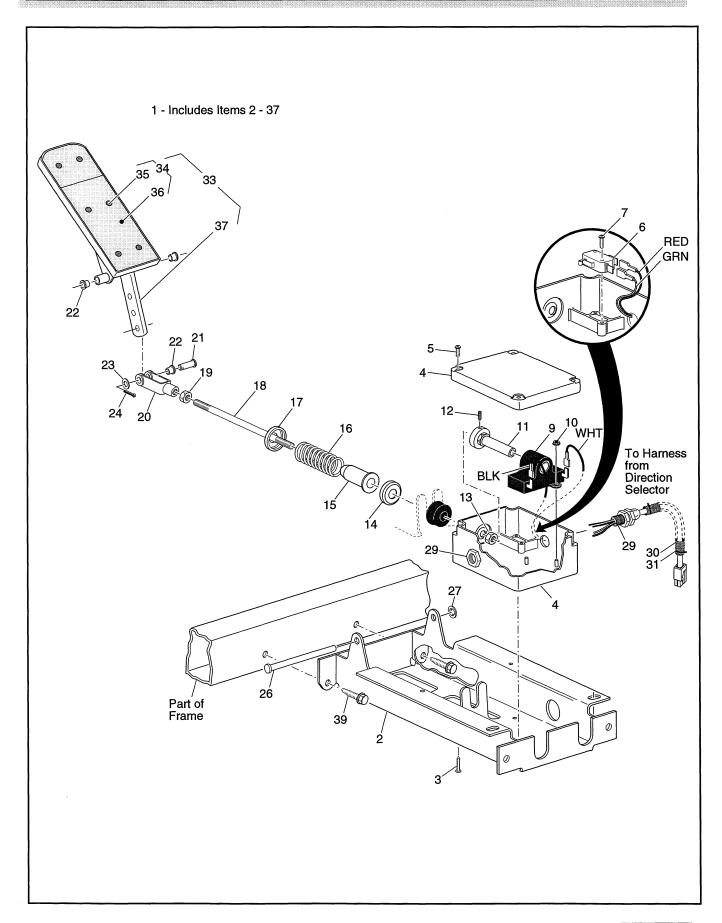
NOTE: It is suggested that you confirm that the part selected is correct by verifying it with the pictorial representation on the illustrated page.

Should an asterisk (\*) appear in the part number column on the parts list page, read upwards until a part number is found. The part number is the lowest assembly sold by E-Z-GO and the asterisk (\*) indicates that the part depicted is not available for sale by E-Z-GO.

NOTE: Descriptions are indented under the assembly that they are used on. That assembly is, in turn listed under the assembly that it is used on. This process is repeated until the highest final assembly is reached.

To facilitate the maintenance and repair of the vehicle, a Technician's Repair and Service Manual will be available from the E-Z-GO Service Parts Department.





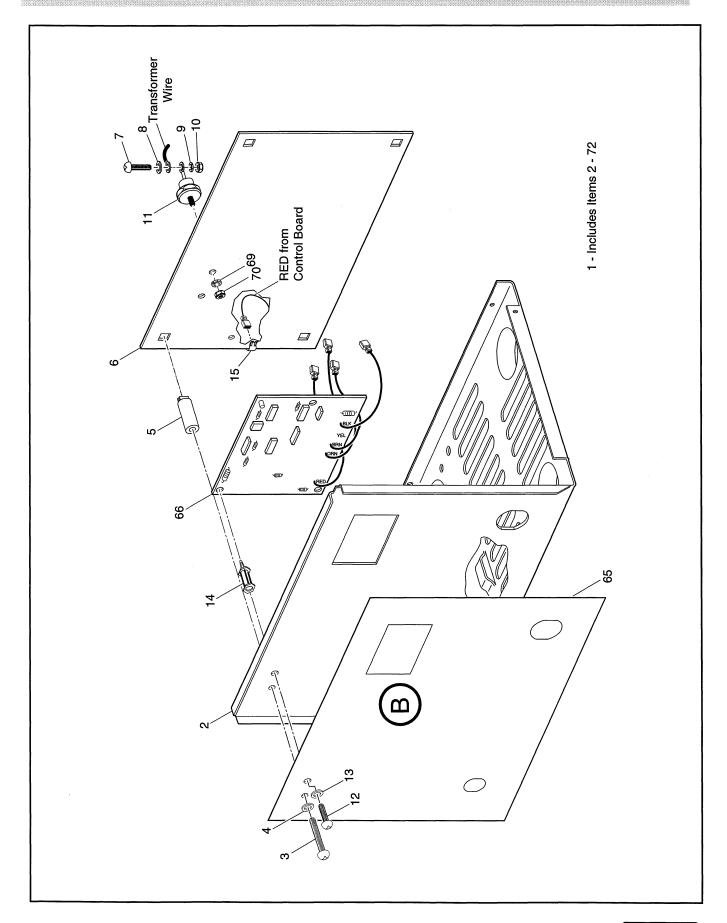
THE USE OF NON UL PARTS WILL VOID ANY UL LISTING.
When ordering parts, please specify the model and serial number of the product.
\* Indicates a component that is not available as an individual part.

G\*\* Indicates consult Customer Service Department for additional information.

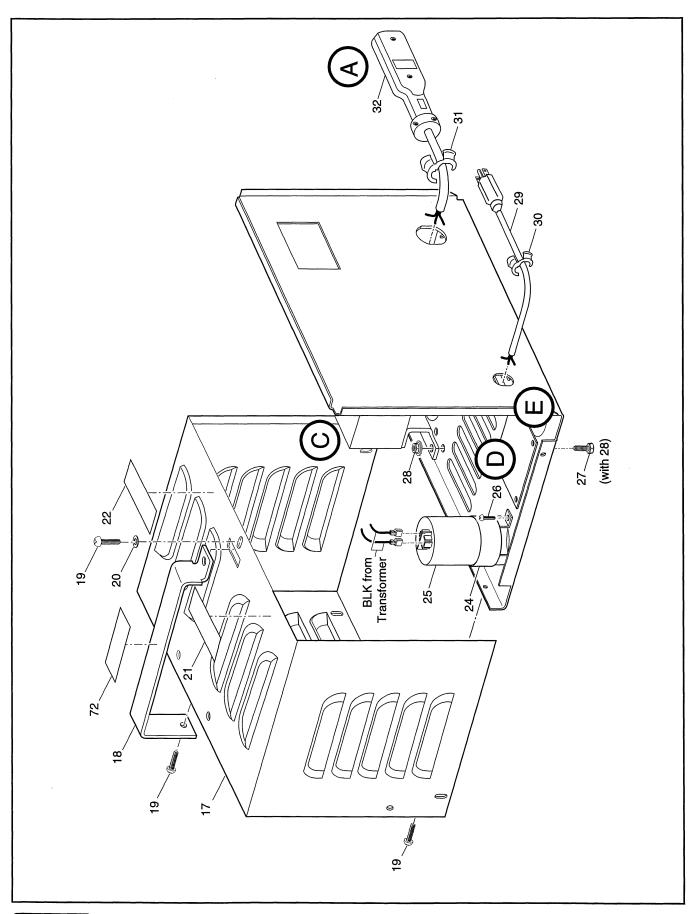
ITEM	PART NO.	1 2 3 4 5 DESCRIPTION	QTY.
1	25870-G03	PEDAL BOX ASSEMBLY (INCLUDES ITEMS 2 - 37)	. 1
2	70116-G01	ACCELERATOR PEDAL BRACKET	. 1
3	00984-G01	SCREW, #8 - 10 X 1/2" LG	. 4
4	25853-G01	PEDAL BOX AND COVER	. 1
5	00684-G6	SCREW, #8 - 32 X 3/4" LG	. 4
6	25861-G01	MICRO SWITCH	. 1
7	00982-G01	SCREW, #4 - 14 X 5/8" LG	2
8			
9	25854-G01	INDUCTIVE THROTTLE SENSOR	1
10	00983-G01	SELF THREADING NUT, 3/16"	. 2
11	26551-G01	PLUNGER	. 1
12	00486-G2	SETSCREW, #8 - 32 X 1/8" LG	. 1
13	00550-G2	LOCK NUT, 1/4 - 28	. 1
14	17677-G1	SPRING RETAINER, 1/2"	. 1
15	17979-G1	BUSHING	. 1
16	73046-G01	COMPRESSION SPRING	. 1
17	17677-G2	SPRING RETAINER, 3/8"	. 1
18	25859-G01	ACCELERATOR ROD	. 1
19	00532-G4	LOCK NUT, 5/16 - 24	. 1
20	10385-G4	CLEVIS YOKE (ADJUSTABLE)	. 1
21	10386-G3	CLEVIS PIN, 5/16" X 1" LG	. 1
22	17838-G1	NYLON BUSHING	3
23	17255-G1	TEFLON WASHER, 5/16"	. 1
24	10387-G3	COTTER PIN, 3/32" X 3/4" LG	. 1
25	•		
26	70134-G01	PEDAL PIVOT PIN	. 1
27	00986-G01	PUSH NUT, 9/32"	1
28			
29	25879-G03	WIRING HARNESS (PEDAL BOX ASSEMBLY)	1
30	17313-G1	LOOM FLEX, 3/8" X 6" LG (BULK)	l . 1

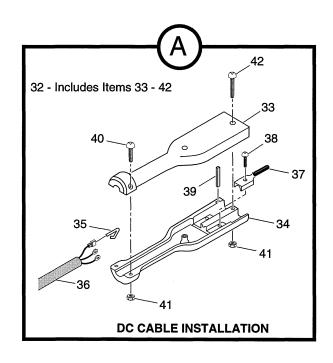
THE USE OF NON UL PARTS WILL VOID ANY UL LISTING.

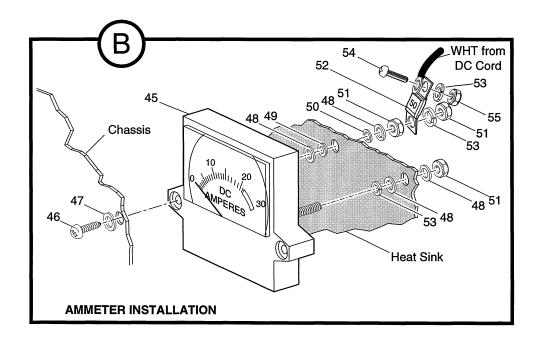
ITEM	PART NO.	1 2 3 4 5 DESCRIPTION Q1	TY.
31	17618-G1	WIRE TIE	2
32			
33	25799-G01	ACCELERATOR PEDAL ASSEMBLY (INCLUDES ITEMS 34 - 37)	1
34	27844-G01	ACCELERATOR PEDAL PAD KIT (INCLUDES ITEMS 35 - 36)	1
35	15766-G1	OVAL RIVET, 3/16" X 3/8" LG	6
36	27512-G01	ACCELERATOR PEDAL PAD	1
37	*	ACCELERATOR PEDAL	1
38			
39	00715-G2	BOLT, 5/16 - 18 X 13/16" LG	4
Í			
,			

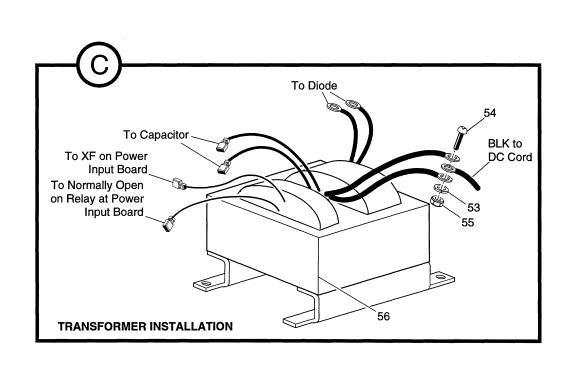


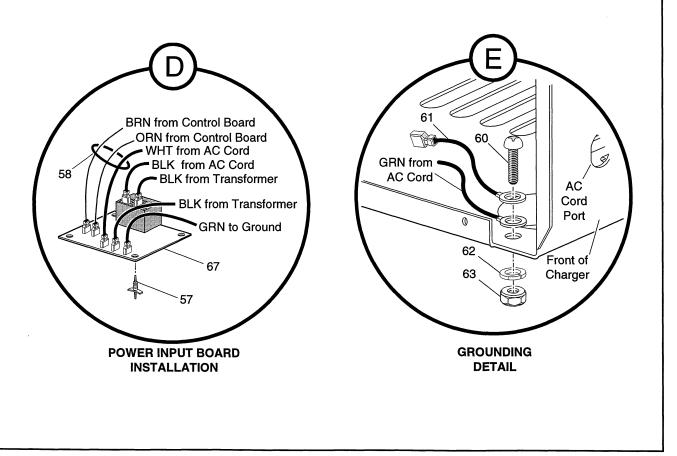
#### **BATTERY CHARGER**











#### **BATTERY CHARGER**

THE USE OF NON UL PARTS WILL VOID ANY UL LISTING.

ITEM	PART NO.	1 2 3 4 5 DESCRIPTION	QTY.
1	28115-G04	POWERWISE™ CHARGER (INCLUDES ITEMS 3 - 72)	1
2	*	CHASSIS	1
3	00513-G6	SCREW, #8 - 18 X 1 3/4" LG	2
4	00559-G4	WASHER, #8	2
5	11572-G3	EXPANSION NUT	2
6	28104-G01	HEAT SINK	1
7	00138-G3	SCREW, #6 - 32 X 3/8" LG.	2
8	00559-G3	WASHER, #6	2
9	00567-G3	LOCK WASHER, #6	2
10	00525-G5	NUT, #6 - 32	2
11	18488-G1	DIODE	2
12	01005-G01	SCREW, #6 - 19 X 5/16" LG	3
13	00559-G3	WASHER, #6	3
14	28111-G01	SUPPORT SPACER	3
15	28110-G01	ELECTRICAL CLIP	1
16			
17	*	COVER	1
18	28102-G01	HANDLE	1
19	00614-G4	SCREW, #8 - 18 X 1/2" LG	6
20	00559-G4	WASHER, #8	1
21	28136-G01	LABEL (VENTILATION)	1
22	28136-G02	LABEL (DC CORD CONDITION)	1
23			
24	26979-G01	CAPACITOR BRACKET	1
25	28109-G01	CAPACITOR	1
26	00969-G01	SCREW, #8 - 32 X 3/8" LG	3
27	00414-G5	BOLT, 1/4 - 20 X 5/8" LG	3
28	11027-G2	LOCK NUT, 1/4 - 20	3
29	19388-G4	AC CORD	. 1
30	13557-G2	STRAIN RELIEF (AC)	1

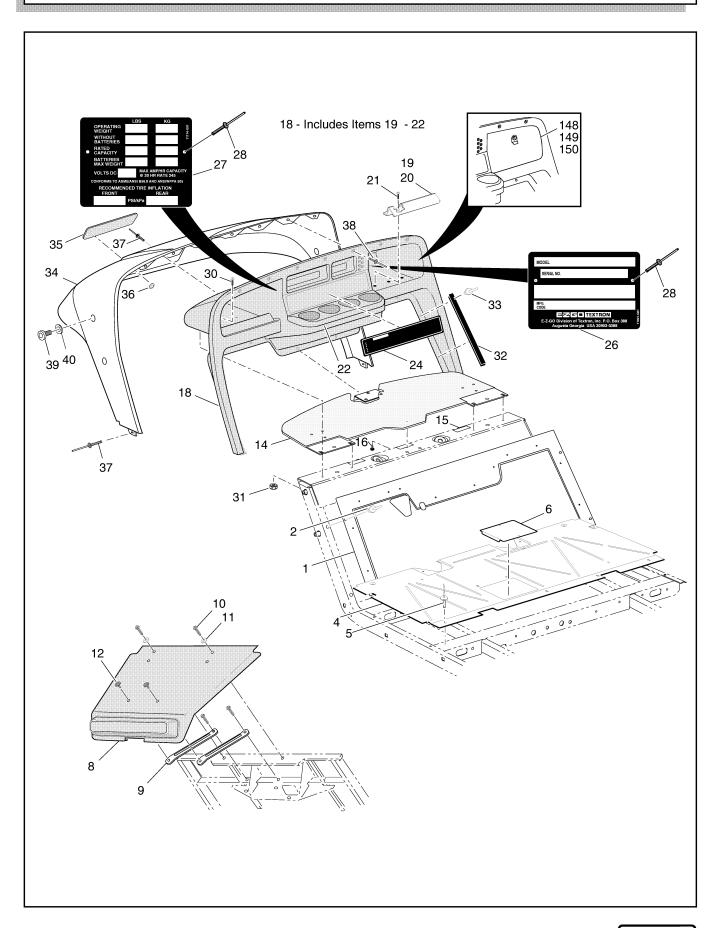
#### **BATTERY CHARGER**

THE USE OF NON UL PARTS WILL VOID ANY UL LISTING.
When ordering parts, please specify the model and serial number of the product.
\* Indicates a component that is not available as an individual part.
G\*\* Indicates consult Customer Service Department for additional information.

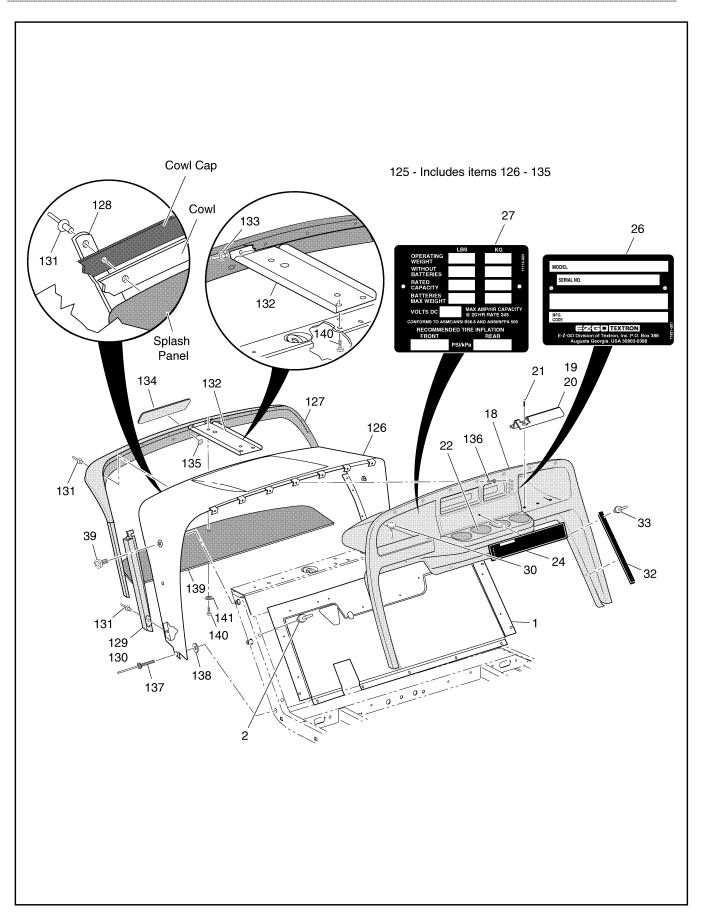
ITEM	PART NO.	1 2 3 4 5 DESCRIPTION	QTY.
31	13557-G3	STRAIN RELIEF (DC)	1
32	28137-G01	DC CORD AND HANDLE ASSEMBLY (INCLUDES ITEMS 33 - 42)	1
33	73051-G11	PLUG (TOP HALF)	1
34	73051-G12	PLUG (BOTTOM HALF)	1
35	73051-G13	AUXILARY CONTACT	1
36	28114-G01	DC CORD	1
37	73051-G14	MALE PIN	2
38	73051-G08	SCREW, #10 - 32 X 1/2" LG (BRASS)	2
39	73051-G15	MAGNET	1
40	73051-G16	SCREW, #6 - 32 X 1/2" LG (STAINLESS STEEL)	2
41	73051-G10	LOCK NUT, #6 - 32	4
42	73051-G17	SCREW, #6 - 32 X 1" LG (STAINLESS STEEL)	2
43			
44			
45	28105-G01	AMMETER	1
46	00984-G01	SCREW, #8 - 10 X 1/2" LG	2
47	00559-G4	WASHER, #8	2
48	01003-G01	BRASS WASHER, #10	4
49	22589-G2	SHOULDER WASHER, #10	1
50	00771-G6	NYLON WASHER, #10	1
51	00528-G4	NUT, #10 - 32	3
52	28106-G01	50 AMP FUSE	1
53	00565-G5	LOCK WASHER, #10	4
54	00378-G4	SCREW, #10 - 24 X 1/2" LG	2
55	00526-G3	NUT, #10 - 24	2
56	28103-G01	TRANSFORMER	1
57	27877-G01	SPACER SUPPORT	4
58	17618-G1	WIRE TIE	2
59			
60	00372-G3	SCREW, #8 - 32 X 3/8" LG	1

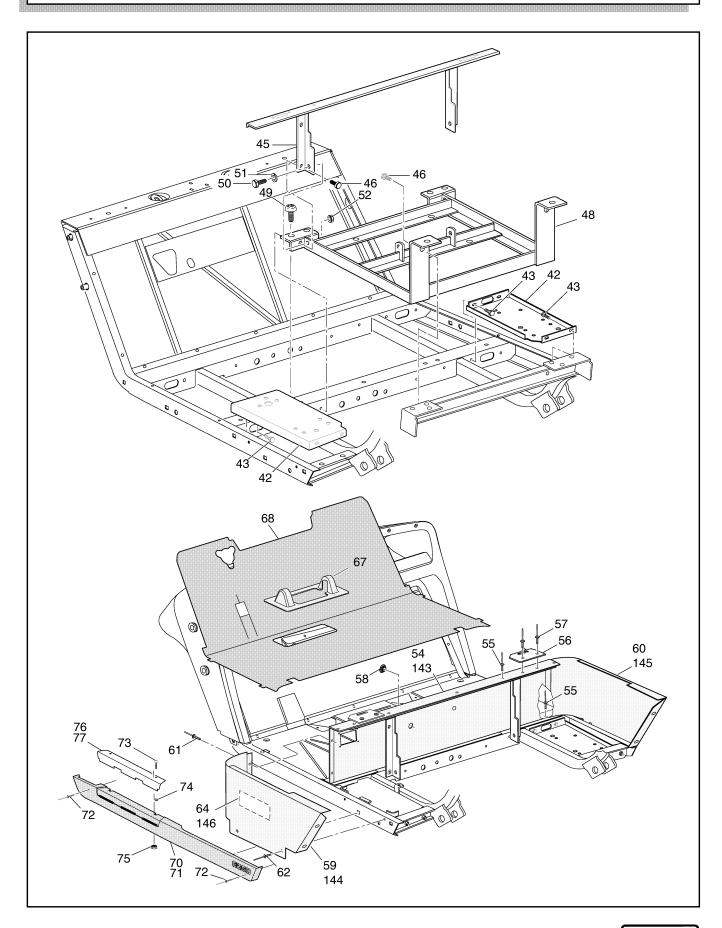
THE USE OF NON UL PARTS WILL VOID ANY UL LISTING.
When ordering parts, please specify the model and serial number of the product.
\* Indicates a component that is not available as an individual part.
G\*\* Indicates consult Customer Service Department for additional information.

TEM	PART NO.	1 2 3 4 5 DESCRIPTION	QT
61	25977-G32	16 GA WIRE (GREEN 4" LG)	1
62	00565-G4	LOCK WASHER, #8	1
63	00526-G1	NUT, #8 - 32	1
64			
65	*	LABEL (POWERWISE™)	1
66	28126-G01	CONTROL BOARD (POWERWISE™)	1
67	28126-G03	POWER INPUT BOARD (POWERWISE™)	1
68			
69	00565-G7	LOCK WASHER, 1/4"	2
70	00532-G2	NUT, 1/4 - 28	2
71			
72	71785-G01	LABEL (REMOVE BATTERY)	1
			İ

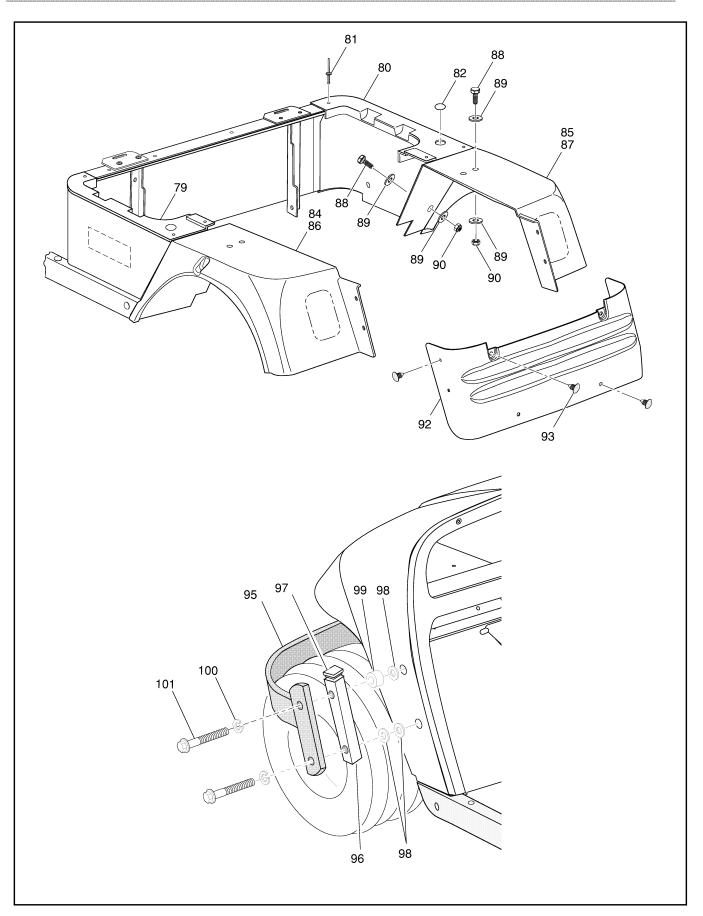


Electric Vehicle BODY

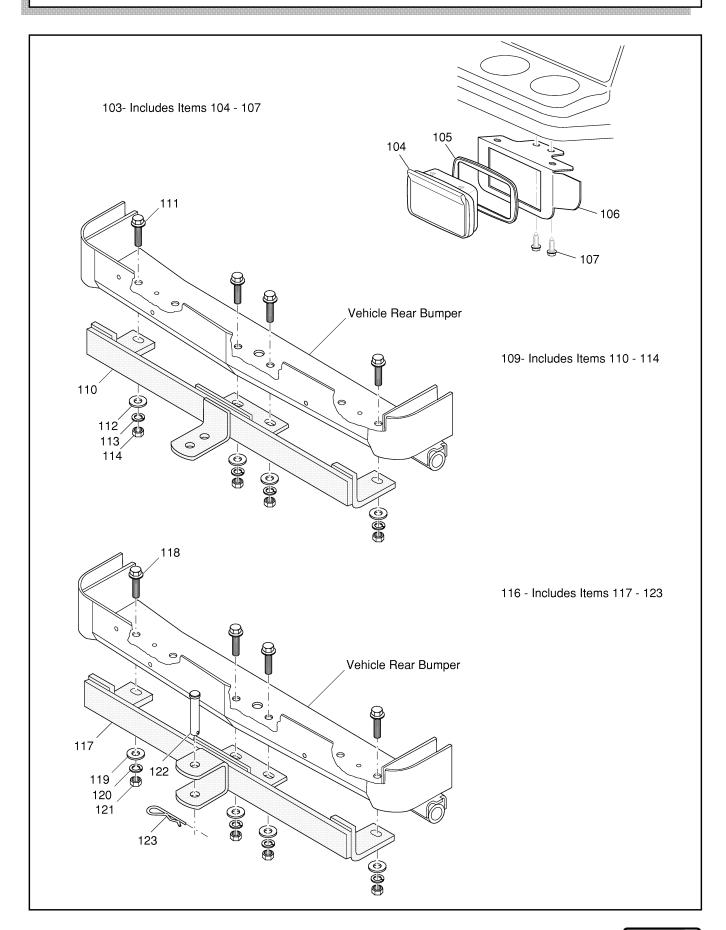




Electric Vehicle BODY



## **Electric Vehicle**



**Electric Vehicle BODY** 

ITEM	PART NO.	1 2 3 4 5 DESCRIPTION	QTY.
1	70047-G01	UPPER FLOORPAN	1
2	14601-G11	RIVET, 3/16" X 9/16" LG	9
3			
4	70451-G01	LOWER FLOORPAN	1
5	14601-G11	RIVET, 3/16" X 9/16" LG	7
6	70452-G01	ACCESS COVER	1
7			
8	27166-G02	FRONT SHIELD	1
9	71015-G01	FRONT SHIELD BRACE	2
10	01038-G01	SCREW, 1/4 - 20 X 1/2" LG	4
11	16469-G7	WASHER, 1/4"	2
12	16816-G2	RATCHET FASTENER, 1/4" X 3/4"	2
13			
14	71143-G01	SPLASH PANEL ASSEMBLY	1
15	27919-G02	FOAM TAPE, 3/4" X 2" LG	3
16	16816-G2	RATCHET FASTENER, 1/4" X 3/4"	1
17			
18	71151-G01	INSTRUMENT PANEL ASSEMBLY (INCLUDES ITEMS 19 - 22)	1
19	71153-G01	DEFLECTOR (PASSENGER SIDE)	1
20	71154-G01	DEFLECTOR (DRIVER SIDE)	1
21	00614-G5	SCREW, #8 - 18 X 5/8" LG	6
22	71158-G01	INSTRUMENT PANEL INSERT (FOUR CUP)	1
23			
24	71179-G03	LABEL (SAFETY)	1
25			
26	*	SERIAL NUMBER PLATE	1
27	*	CAPACITY PLATE	1
28	10570-G9	RIVET, 1/8" X 11/32" LG	4
29			
30	01036-G01	SCREW, #10 - 24 X 3/4" LG	4



ITEM	PART NO.	1 2 3 4 5 DESCRIPTION	QTY.
31	11098-G7	NUT, #10 - 24	4
32	71115-G01	VINYL TRIM	2
33	14601-G13	RIVET, 5/32" X 9/16" LG	10
34	71051-G**	COWL	1
35	71037-G02	NAMEPLATE (E-Z-GO)	1
36	12064-G3	PUSHNUT, 3/16"	2
37	14601-G13	RIVET, 5/32" X 9/16" LG	2
38	71055-G01	RIVET, 3/16" X 3/8" LG	7
39	71056-G01	BOLT, 5/16 - 18 X 5/8" LG	4
40	00570-G2	WASHER, 5/16"	4
41			
42	70244-G02	SPLASH PANEL	2
43	00715-G2	BOLT, 5/16 - 18 X 13/16" LG	8
44			
45	70441-G01	SEAT FRAME	1
46	00715-G2	BOLT, 5/16 - 18 X 13/16" LG	4
47			
48	70046-G01	BATTERY RACK	1
49	70200-G01	SCREW, 3/8 - 16 X 1 1/4" LG	2
50	00438-G6	BOLT, 5/16 - 18 X 3/4" LG	2
51	00559-G8	WASHER, 5/16"	2
52	11098-G6	LOCK NUT, 5/16 - 18	2
53			
54	71379-G**	SEAT WRAP PANEL	1
55	10570-G10	RIVET, 5/32" X 9/16" LG	8
56	71609-G01	SEAT HINGE PLATE	2
57	10570-G11	RIVET, 3/16" X 3/4" LG	4
58	20271-G2	HOLE PLUG, 1/2"	1
59	71259-G01	SIDE PANEL (DRIVER SIDE)	1
60	71259-G02	SIDE PANEL (PASSENGER SIDE)	1

**Electric Vehicle BODY** 

ITEM	PART NO.	1 2 3 4 5 DESCRIPTION	QTY.
61	10570-G10	RIVET, 5/32" X 9/16" LG	4
62	10570-G12	RIVET, 1/4" X 1/2" LG	4
63			
64	34904-G01	DECAL (WORKHORSE <sup>®</sup> 800E)	2
65			
66			
67	70135-G01	PEDAL PIVOT COVER	1
68	70048-G**	FLOORMAT	1
69			
70	71502-G01	ROCKER PANEL (DRIVER SIDE)	1
71	71501-G01	ROCKER PANEL (PASSENGER SIDE)	1
72	15058-G6	RIVET, 3/16" X 3/4" LG	4
73	16705-G1	SCREW, 1/4 - 20 X 1" LG	4
74	23726-G4	SPACER	4
75	00891-G2	LOCK NUT, 1/4 - 20	4
76	71507-G02	SILL PLATE (DRIVER SIDE)	1
77	71507-G01	SILL PLATE (PASSENGER SIDE)	1
78			
79	71588-G01	SEAT FILLER PANEL (DRIVER SIDE)	1
80	71588-G02	SEAT FILLER PANEL (PASSENGER SIDE)	1
81	14601-G10	RIVET, 5/32" X 7/16" LG	6
82	20271-G3	HOLE PLUG, 2" (VEHICLES WITHOUT TOP)	2
83			
84	71224-G01	FENDER (DRIVER SIDE)	1
85	71224-G02	FENDER (PASSENGER SIDE)	1
86	71224-G03	FENDER WITH TAILLIGHT (DRIVER SIDE)	1
87	71224-G04	FENDER WITH TAILLIGHT (PASSENGER SIDE)	1
88	00414-G6	BOLT, 1/4 - 20 X 3/4" LG	8
89	00642-G7	WASHER, 1/4"	16
90	00891-G2	LOCK NUT, 1/4 - 20	8

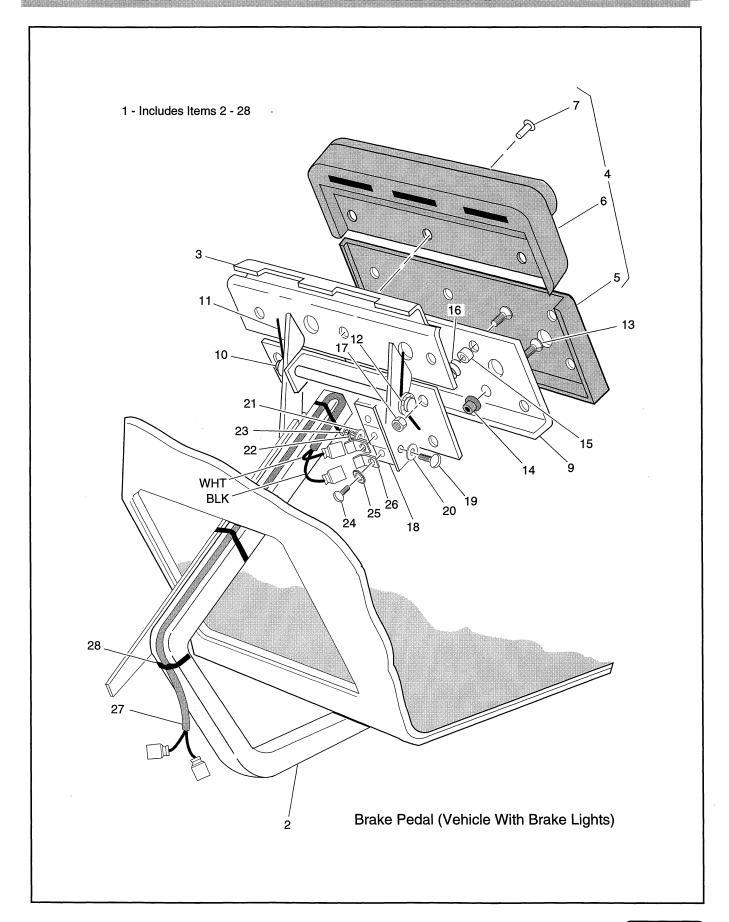


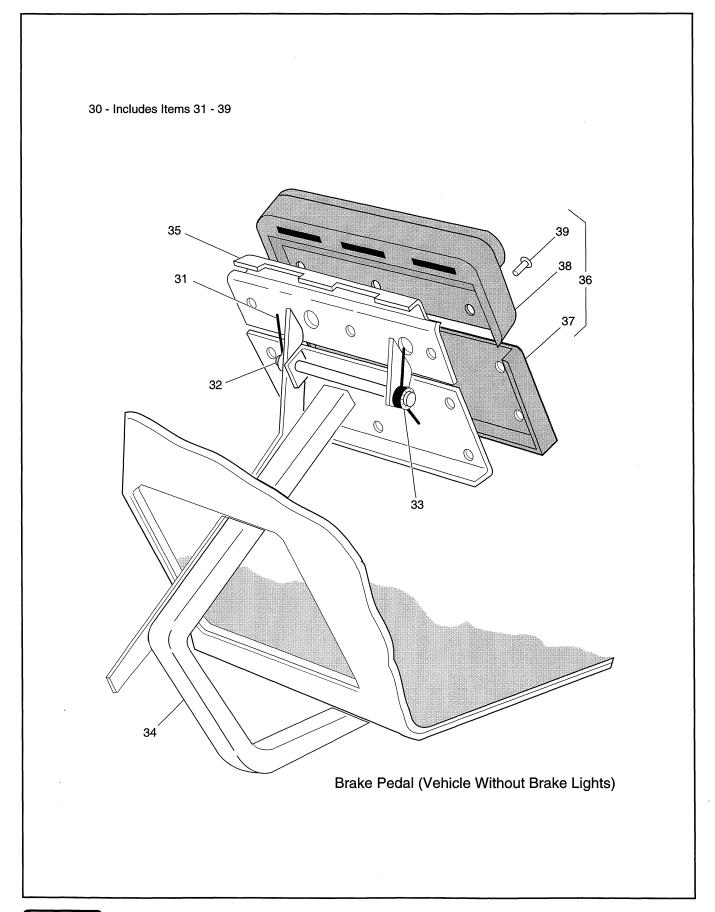
ITEM	PART NO.	1 2 3 4 5 DESCRIPTION	QTY.
91			
92	71225-G01	REAR PANEL	1
93	16816-G2	RATCHET FASTENER, 1/4" X 3/4"	8
94			
95	74040-G01	BUMPER	1
96	74037-G01	SPACER TUBE	2
97	19859-G1	END CAP, 3/4"	2
98	00570-G2	WASHER, 5/16"	6
99	75048-G01	SPACER, 1/2"	2
100	00905-G8	LOCK WASHER, 5/16"	4
101	01035-G02	BOLT, 5/16 - 18 X 2 1/2" LG	4
102			
103	75109-G02	ASH TRAY KIT (INCLUDES ITEMS 104 - 107)	1
104	27731-G01	ASH TRAY	1
105	27736-G01	GASKET	1
106	75108-G01	BRACKET	1
107	00100-G4	SCREW, #10 - 16 X 1/2" LG	4
108			
109	75326-G02	BALL HITCH KIT (INCLUDES ITEMS 110 - 114)	1
110	75324-G01	HITCH	1
111	13437-G5	LOCK SCREW, 3/8-16 X 1 1/2" LG	4
112	00571-G3	WASHER, 3/8"	4
113	00566-G1	LOCK WASHER, 3/8"	4
114	00532-G5	NUT, 3/8-16	4
115			
116	75327-G02	CLEVIS HITCH KIT (INCLUDES ITEMS 117 - 123)	1
117	75325-G01	HITCH	1
118	13437-G5	LOCK SCREW, 3/8-16 X 1 1/2" LG	4
119	00571-G3	WASHER, 3/8"	4
120	00566-G1	LOCK WASHER, 3/8"	4

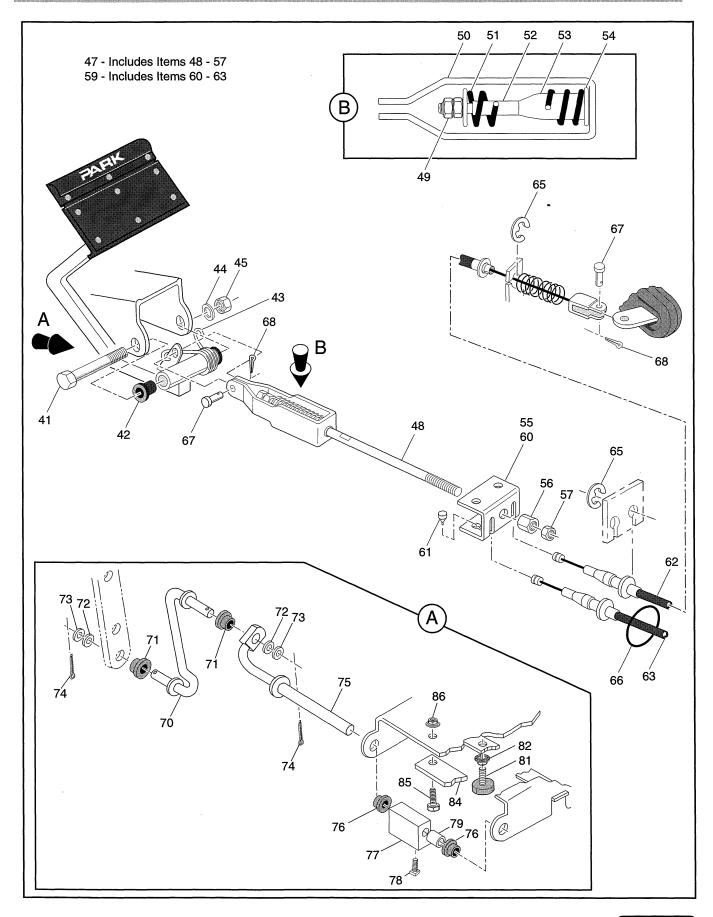
**Electric Vehicle BODY** 

ITEM	PART NO.	1 2 3 4 5 DESCRIPTION	QTY.
121	00532-G5	NUT, 3/8-16	4
122	14443-G7	CLEVIS PIN,1/2" X 2 1/2" LG	1
123	19314-G1	COTTER PIN, 2 1/2" LG	1
124			
125	71025-G02	COWL ASSEMBLY (EMBOSSED) (INCLUDES ITEMS 126 - 135)	1
126	71071-G**	COWL (EMBOSSED)	1
127	71030-G01	COWL CAP	1
128	71076-G01	TAB	2
129	71035-G01	FENDER FLANGE (PASSENGER SIDE)	1
130	71036-G01	FENDER FLANGE (DRIVER SIDE)	1
131	14601-G10	RIVET, 5/32" X 7/16" LG	16
132	71101-G01	COWL SUPPORT BRACKET	1
133	10570-G10	RIVET, 5/32" X 9/16" LG	2
134	71037-G02	E-Z-GO (GOLD)	1
135	12064-G3	PUSHNUT, 3/16"	3
136	14601-G10	RIVET, 5/32" X 7/16" LG	7
137	10570-G11	RIVET, 3/16" X 3/4" LG	2
138	15121-G3	WASHER, 1 1/4" X 7/32"	2
139	71117-G01	FRONT COWL SPLASH PANEL	1
140	71102-G02	BOLT, 1/4 - 20 X 1/2" LG	4
141	16469-G7	WASHER, 1/4"	1
142			
143	71379-G29	SEAT WRAP (EMBOSSED)	1
144	71259-G13	SIDE PANEL (EMBOSSED) (DRIVER SIDE)	1
145	71259-G14	SIDE PANEL (EMBOSSED) (PASSENGER SIDE)	1
146	34918-G01	LABEL (INDUSTRIAL 800E)	2
147			
148	75459-G01	GLOVE BOX DOORS (BOTH SIDES)	1
149	75459-G02	GLOVE BOX DOOR (DRIVER SIDE)	1
150	75459-G03	GLOVE BOX DOOR (PASSENGER SIDE)	1

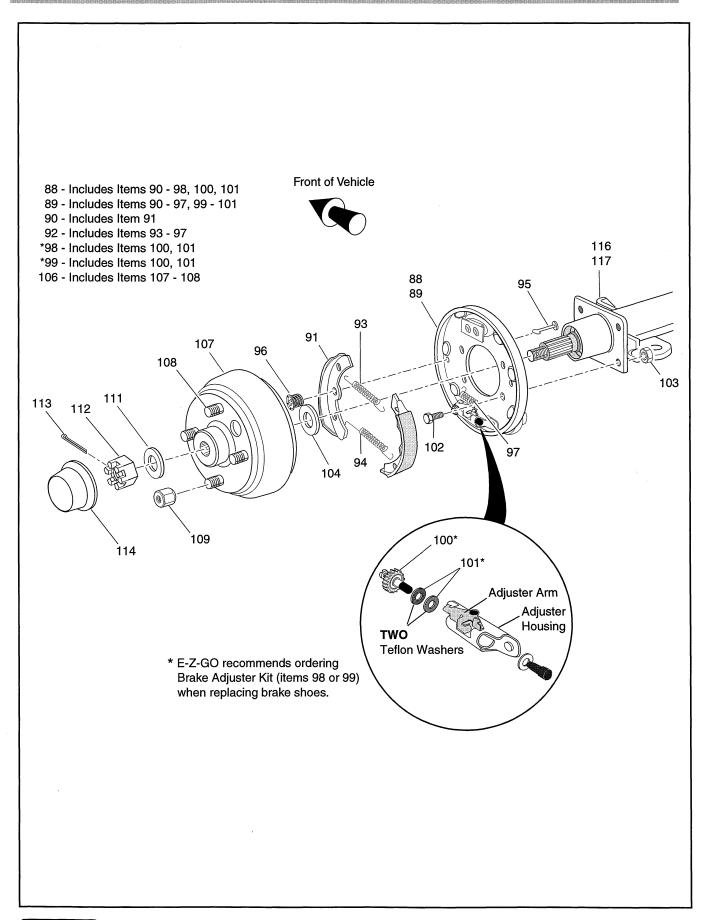








Electric Vehicle BRAKES

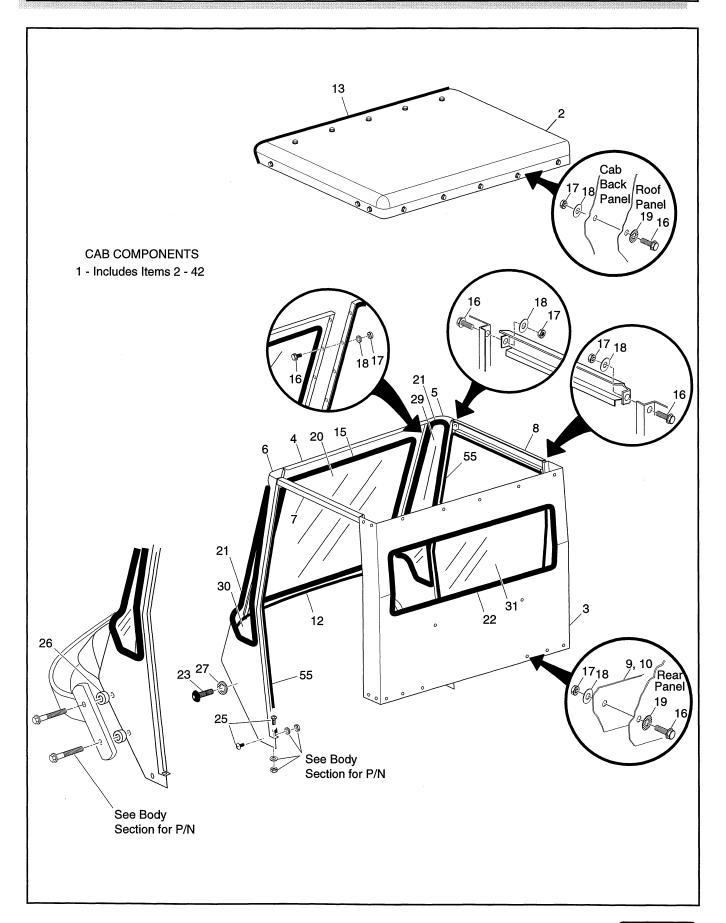


ITEM	PART NO.	1 2 3 4 5 DESCRIPTION	QTY.
1	70263-G01	BRAKE PEDAL ASSEMBLY (WITH BRAKE LIGHTS)	1
0	*	(INCLUDES ITEMS 2 - 28) BRAKE PEDAL	
2			
3	70265-G01	PARK BRAKE PEDAL BAR KIT (INCLUDED ITEMS 5 - 7)	l
4	70274-G01 *	BRAKE/PARK BRAKE PEDAL PAD KIT (INCLUDES ITEMS 5 - 7)	Į
5	<u> </u>	SERVICE BRAKE PAD	ł
6	*	PARK BRAKE PAD	1
7	15766-G1	OVAL RIVET, 3/16 x 3/8" LG	. 9
8			
9	*	SERVICE BRAKE PEDAL PLATE	1
10	15932-G2	PIVOT PIN	l
11	11737-G1	TORSION SPRING	
12	12064-G1	PUSHNUT, 5/16"	,
13	00737-G8	SCREW, #10 - 24 X 1" LG	4
14	00739-G1	RUBBER NUT, #10 - 24	. 2
15	22362-G3	BRAKE PEDAL STANDOFF	. 2
16	27137-G01	CONICAL SPRING	. 2
17	11098-G7	LOCK NUT, #10 - 24	. 2
18	10606-G8	MICRO SWITCH	. 1
19	00645-G2	SCREW, #6 - 32 X 1 1/4" LG	. 2
20	00559-G5	WASHER, #10	. 2
21	00559-G3	WASHER, #6	. 2
22	00565-G3	LOCK WASHER, #6	. 2
23	00525-G5	NUT, #6 - 32	. 2
24	*	BRASS SCREW	. 2
25	00567-G3	LOCK WASHER, #6	. 6
26	14628-G1	FASTON TAB	. 2
27	24605-G1	WIRE HARNESS (BRAKE LIGHT)	. 1
28	17618-G1	WIRE TIE	. 3
29			

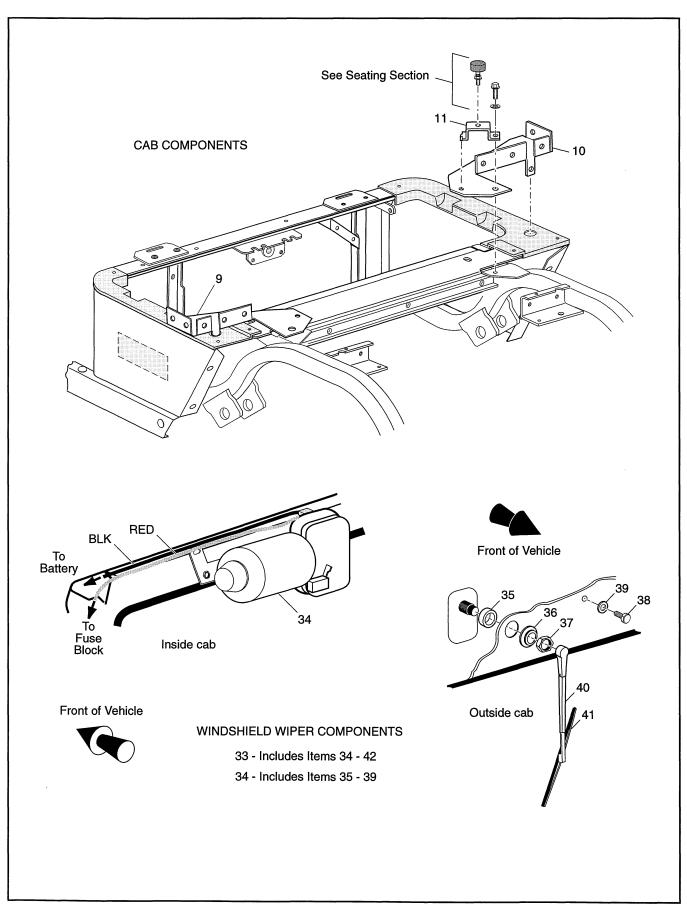
ITEM	PART NO.	1 2 3 4 5 DESCRIPTION	QTY.
30	70264-G01	BRAKE PEDAL ASSEMBLY (WITHOUT BRAKE LIGHTS) (INCLUDES ITEMS 31 - 39)	1
31	11737-G1	TORSION SPRING	2
32	15932-G2	PIVOT PIN	1
33	12064-G1	PUSHNUT, 5/16"	1
34	*	BRAKE PEDAL	1
35	70265-G01	PARK BRAKE PEDAL	1
36	70274-G01	BRAKE/PARK BRAKE PEDAL PAD KIT (INCLUDES ITEMS 37 - 39)	1
37	*	SERVICE BRAKE PAD	1
38	*	PARK BRAKE PEDAL PAD	1
39	15766-G1	OVAL RIVET, 3/16" X 3/8" LG	9
40			
41	70582-G01	SHOULDER BOLT, 3/8 - 16 X 4" LG	1
42	70581-G01	FLANGED BUSHING	2
43	70138-G01	TORSION SPRING	1
44	00643-G1	WASHER, 3/8"	1
45	11098-G5	LOCK NUT, 3/8 - 16	1
46			
47	70272-G04	COMPENSATOR ASSEMBLY (INCLUDES ITEMS 48 - 57)	1
48	25882-G04	LINKAGE ROD	1
49	00532-G4	NUT, 5/16 - 24	2
50	*	YOKE	1
51	23463-G1	COMPRESSION SPRING	1
52	23061-G2	COMPENSATOR STOP TUBE	1
53	17979-G1	BUSHING	1
54.	15121-G1	WASHER, 3/8"	2
55	28082-G01	EQUALIZER BRACKET	1
56	00963-G01	SPHERICAL NUT, 5/16 - 24	1
57	11098-G9	LOCK NUT, 5/16 - 24	1
58			

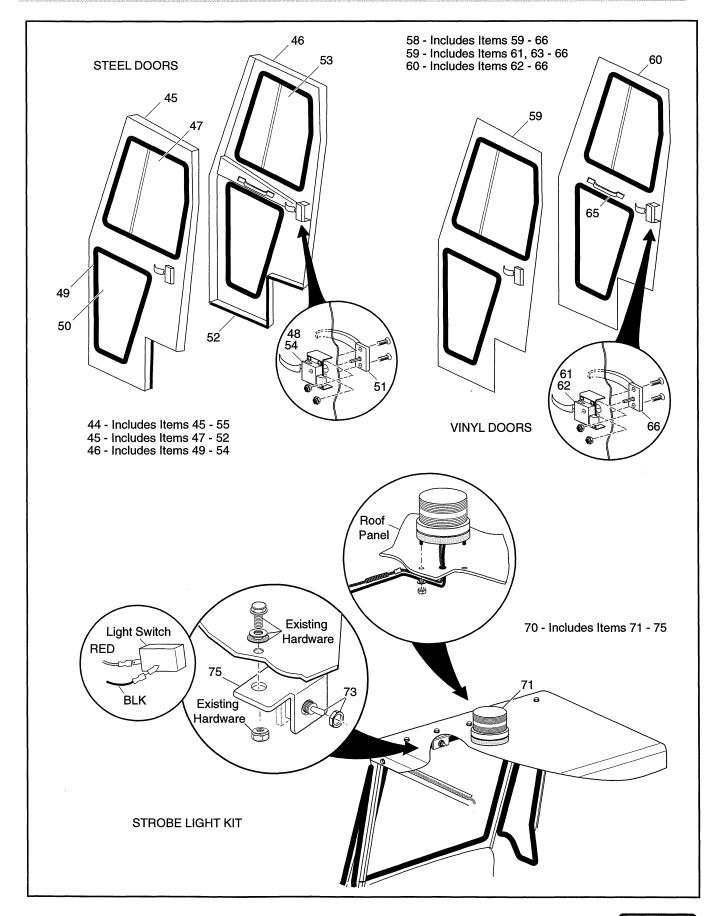
ITEM	PART NO.	1 2 3 4 5 DESCRIPTION	QTY.
59	70273-G03	EQUALIZER AND BRAKE CABLE ASSEMBLY (INCLUDES ITEMS 60 - 63)	1
60	28082-G01	EQUALIZER BRACKET	1
61	28083-G01	BRAKE COMPENSATOR BUMPER	2
62	*	BRAKE CABLE (PASSENGER SIDE)	1
63	*	BRAKE CABLE (DRIVER SIDE)	1
64			
65	12305-G1	RETAINING RING	4
66	12416-G2	WIRE TIE	2
67	10386-G3	CLEVIS PIN, 5/16" X 1" LG	3
68	10387-G3	COTTER PIN, 3/32" X 3/4" LG	3
69			
70	70097-G01	KICK-OFF LINK	1
71	17838-G1	NYLON BUSHING	2
72	20835-G1	TEFLON WASHER, 3/8"	2
73	00559-G8	WASHER, 5/16"	2
74	10387-G3	COTTER PIN, 3/32" X 3/4" LG	2
75	70098-G01	KICK OFF CAM PIVOT	1
76	10097-G6	FLANGED BEARING	2
77	25103-G1	KICK-OFF CAM	1
78	71215-G01	SETSCREW, 1/4 - 20 X 1/2" LG	2
79	14134-G4	SPACER	1
80			
81	70113-G01	ADJUSTABLE BUMPER	1
82	11027-G1	LOCK NUT, 5/16 - 18	1
83			
84	70080-G01	CATCH BRACKET	1
85	00414-G6	BOLT, 1/4 - 20 X 3/4" LG	2
86	11027-G2	LOCK NUT, 1/4 - 20	2
87			
88	72422-G01	BRAKE ASSEMBLY (DRIVER SIDE) (INCLUDES ITEMS 90 - 98, 100, 101)	1

ITEM	PART NO.	1 2 3 4 5 DESCRIPTION	QTY.
89	72422-G02	BRAKE ASSEMBLY (PASSENGER SIDE) (INCL. ITEMS 90 - 97, 99 - 101)	1
90	27945-G01	BRAKE SHOE KIT (INCLUDES ITEM 91)	2
91	*	BRAKE SHOE	2
92	27944-G01	BRAKE SPRING KIT (INCLUDES ITEMS 93 - 97)	2
93	*	UPPER SPRING	1
94	*	LOWER SPRING	1
95	*	PIN	2
96	*	CUP AND SPRING	2
97	*	ADJUSTER SPRING	1
98	72582-G01	BRAKE ADJUSTER KIT (DRIVER SIDE) (INCLUDES ITEMS 100 - 101)	1
99	72582-G02	BRAKE ADJUSTER KIT (PASSENGER SIDE) (INCL. ITEMS 100 - 101)	1
100	*	ADJUSTER	1
101	*	TEFLON WASHER	2
102	17083-G2	BOLT, 5/16 - 24 X 1" LG	8
103	15126-G1	LOCK NUT, 5/16 - 24	8
104	15485-G1	INNER BRAKE DRUM WASHER	2
105			
106	19186-G1	BRAKE DRUM ASSEMBLY (INCLUDES ITEMS 107 - 108)	2
107	*	BRAKE DRUM	1
108	19862-G1	LUG BOLT, 1/2 - 20	4
109	14723-G1	LUG NUT, 1/2 - 20	8
110			
111	15487-G1	WASHER, 1 3/8" O.D. X 21/32"	2
112	15483-G1	SLOTTED NUT, 5/8 - 18	2
113	10387-G1	COTTER PIN, 1/8" x 1 1/2" LG	2
114	74175-G01	SPINDLE CAP	2
115			
116	72036-G01	BRAKE CABLE BRACKET (PASSENGER SIDE)	1
117	72036-G02	BRAKE CABLE BRACKET (DRIVER SIDE)	1

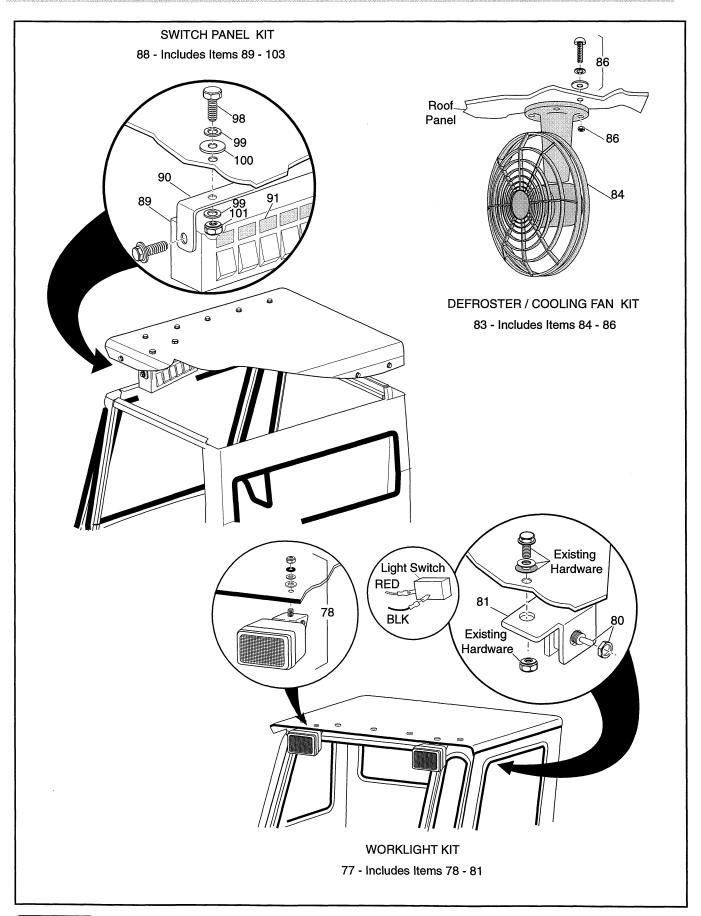


Electric Vehicle CAB





Electric Vehicle CAB

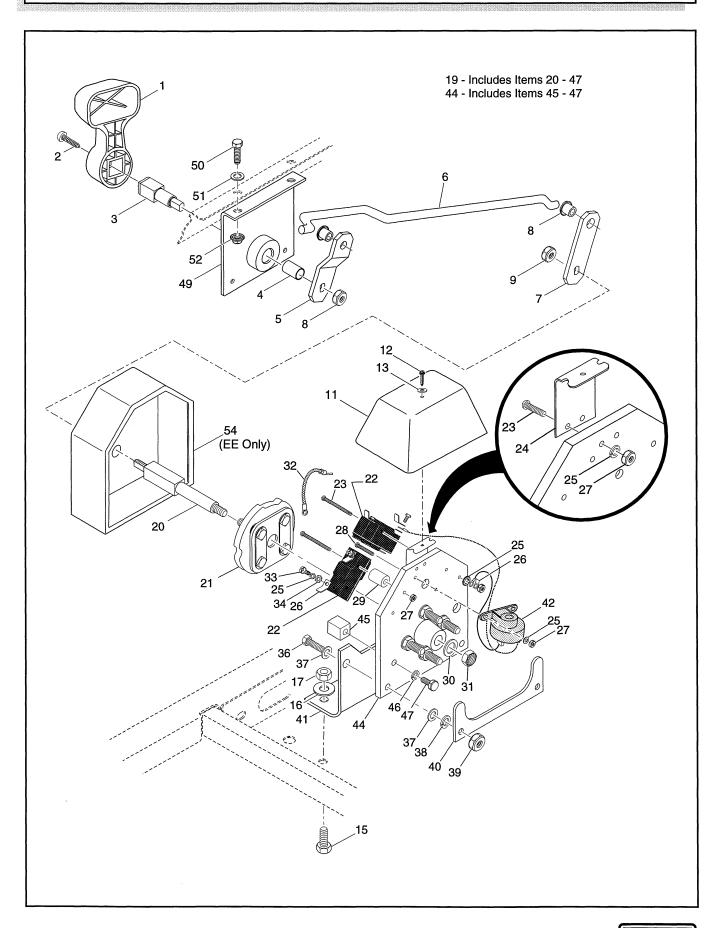


ITEM	PART NO.	1 2 3 4 5 DESCRIPTION	QTY.
1	74240-G0*	STEEL CAB KIT (WITHOUT DOORS) (INCLUDES ITEMS 2 - 42)	
2	74240-G0*A	ROOF PANEL	1
3	74240-G0*B	REAR PANEL	1
4	74240-G0*C	WINDSHIELD PANEL	1
5	74240-G0*D	FRONT CORNER PANEL (PASSENGER SIDE)	1
6	74240-G0*E	FRONT CORNER PANEL (DRIVER SIDE)	1
7	74240-G0*F	RECEIVER (DRIVER SIDE)	1
8	74240-G0*G	RECEIVER (PASSENGER SIDE)	1
9	74240-G0*H	LOWER MOUNTING BRACKET (DRIVER SIDE)	1
10	74240-G0*I	LOWER MOUNTING BRACKET (PASSENGER SIDE)	1
11	6E05G	BUMPER BRACKET	2
12	1P004A	FRONT PANEL COWL SEAL GASKET (85" LG)	1
13	1P004D	ROOF TRIM (50")	1
14			
15	6E03	FRONT WINDSHIELD MOUNTING GASKET	1
16	6E03A	BOLT, 3/8-16 X 7/8"LG	44
17	6E03B	LOCK NUT, 3/8-16	44
18	6E03C	WASHER, 3/8"	44
19	6E03D	NYLON WASHER, 3/8"	26
20	6E03E	FRONT WINDSHIELD GLASS	1
21	6E03H	FRONT CORNER PANEL MOUNTING GASKET	2
22	6E03J	REAR PANEL WINDOW MOUNTING GASKET	1
23	6E03S	ALLEN BUTTON HEAD BOLT	4
24			
25	6E03U	BOLT, 1/4-20 X 1 1/2"LG	4
26	6E03V	NYLON SPACER, 1/4"	4
27	6E03W	WASHER, 5/16"	4
28			
29	6E05A	FRONT CORNER PANEL WINDOW (PASSENGER SIDE)	1
30	6E05B	FRONT CORNER PANEL WINDOW (DRIVER SIDE)	1

ITEM	PART NO.	1 2 3 4 5 DESCRIPTION	QTY.
31	6E05C	REAR PANEL WINDOW	. 1
32	ï		
33	74244-G01	WINDSHIELD WIPER KIT (INCLUDES ITEMS 34 - 42)	. 1
34	9PWM85	WIPER MOTOR (INCLUDES ITEMS 35 - 39)	. 1
35	*	SPACER	. 1
36	*	SHAFT COVER (SEAL)	. 1
37	*	NUT	. 1
38	*	BOLT	. 1
39	*	WASHER	. 1
40	9PWA	WIPER ARM	. 1
41	9PWB	WINDSHIELD WIPER BLADE	. 1
42	9E003	ELECTRICAL HARDWARE KIT (NOT ILLUSTRATED)	. 1
43			
44	74241-G0*	STEEL DOOR KIT (INCLUDES ITEMS 45 - 55)	. 1
45	74241-G0*A	STEEL DOOR (DRIVER SIDE) (INCLUDES ITEMS 47 - 52)	. 1
46	74241-G0*B	STEEL DOOR (PASSENGER SIDE) (INCLUDES ITEMS 49 - 54)	. 1
47	6E05D	SLIDING DOOR WINDOW ASSEMBLY (DRIVER SIDE)	. 1
48	9DHSLL	INSIDE DOOR LATCH (DRIVER SIDE)	. 1
49	6E03P	LOWER DOOR WINDOW MOUNTING GASKET	. 1
50	6E05F	LOWER DOOR WINDOW	. 1
51	9DHOS1	OUTSIDE DOOR HANDLE (KEY LOCKING)	. 2
52	1P004B	LOWER DOOR SEAL GASKET (43" LG)	. 1
53	6E05E	SLIDING DOOR WINDOW ASSEMBLY (PASSENGER SIDE)	. 1
54	9DHSLR	INSIDE DOOR LATCH (PASSENGER SIDE)	. 1
55	1P004C	DOOR SEAL GASKET (123" LG)	. 2
56	9P001A	REPLACEMENT DOOR HINGE KIT (NOT ILLUSTRATED)	AR
57			
58	74242-G01	VINYL DOOR KIT (INCLUDES ITEMS 59 - 66)	. 1
59	9DVK-L	VINYL DOOR (DRIVER SIDE) (INCLUDES ITEMS 61, 63 - 66)	. 1
60	9DVK-R	VINYL DOOR (PASSENGER SIDE) (INCLUDES ITEMS 62 - 66)	1

ITEM	PART NO.	1 2 3 4 5 DESCRIPTION	QTY.
61	9DHSLL	INSIDE DOOR LATCH (DRIVER SIDE)	1
62	9DHSLR	INSIDE DOOR LATCH (PASSENGER SIDE)	1
63	9DCK	DOOR CHECK (NOT ILLUSTRATED)	1
64	9DSTK1	DOOR STRIKER (NOT ILLUSTRATED)	1
65	9DGH1	DOOR GRAB HANDLE	1
66	9DHOS1	OUTSIDE DOOR HANDLE (KEY LOCKING)	1
67	9PSSHL	REPLACEMENT DOOR HINGE (DRIVER SIDE) (NOT ILLUSTRATED)	1
68	9PSSHR	REPLACEMENT DOOR HINGE (PASSENGER SIDE) (NOT ILLUSTRATED)	1
69			
70	74245-G01	STROBE LIGHT KIT (INCLUDES ITEMS 71 - 75)	1
71	9PSLRL	STROBE LENS	1
72	9E001	ELECTRICAL HARDWARE KIT (NOT ILLUSTRATED)	1
73	9E002	TOGGLE SWITCH	1
74	9PSLRB	REPLACEMENT BULB (NOT ILLUSTRATED)	1
75	9PB001	BRACKET	1
76			
77	74247-G01	WORK LIGHT KIT (INCLUDES ITEMS 78 - 81)	1
78	9LW1A	WORK LIGHT (INCLUDES HARDWARE)	2
79	9E001	ELECTRICAL HARDWARE KIT (NOT ILLUSTRATED)	1
80	9E002	TOGGLE SWITCH	1
81	9PB001	BRACKET	1
82			
83	74248-G01	DEFROSTER / COOLING FAN KIT (INCLUDES ITEMS 84 - 86)	1
84	9PDF	FAN	1
85	9E001	ELECTRICAL HARDWARE KIT (NOT ILLUSTRATED)	1
86	9PFHK	HARDWARE KIT	1
87			
88	74250-G01	SWITCH PANEL KIT (INCLUDES ITEMS 89 - 103)	1
89	9PSF1-001	SWITCH PANEL	1
90	9PSF1-002	MOUNTING BRACKET AND HARDWARE	1

ITEM	PART NO.	1 2 3 4 5 DESCRIPTION	QTY.
91	9PSF1-003	ADHESIVE LABELS	. 1
92	9PSF1-004	3 AMP FUSE (NOT ILLUSTRATED)	2
93	9PSF1-005	5 AMP FUSE (NOT ILLUSTRATED)	. 3
94	9PSF1-006	7.5 AMP FUSE (NOT ILLUSTRATED)	. 1
95	9PSF1-007	FLEX LOOM, 5/8" X 10 FT LG (NOT ILLUSTRATED)	. 1
96	9PSF1-008	4-WAY BASE TIE (NOT ILLUSTRATED)	6
97	9PSF1-009	WIRE TIE (NOT ILLUSTRATED)	. 14
98	9PSF1-010	BOLT, 1/4 - 20 X 7/8" LG	. 2
99	9PSF1-011	WASHER, 1/4"	. 4
100	9PSF1-012	NYLON WASHER, 1/4"	. 2
101	9PSF1-013	LOCK NUT, 1/4-20	. 2
102	9PSF1-014	10 GA WIRE (RED, 8" LG) (NOT ILLUSTRATED)	. 1
103	9PSF1-015	10 GA WIRE (BLACK, 8" LG) (NOT ILLUSTRATED)	. 1



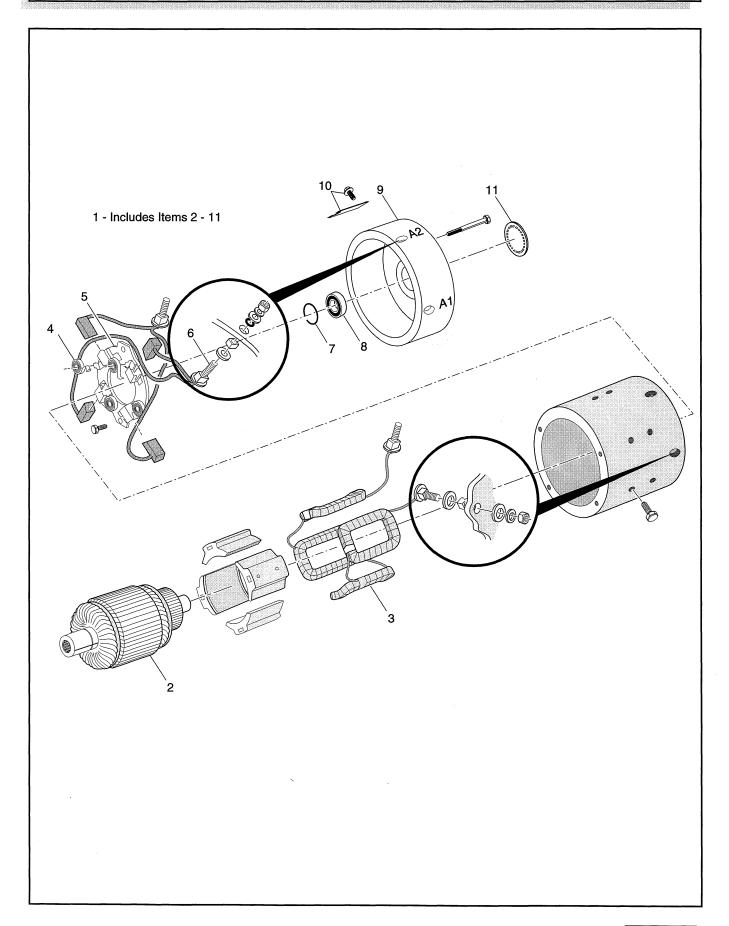
# **Electric Vehicle**

## **DIRECTION SELECTOR**

THE USE OF NON UL PARTS WILL VOID ANY UL LISTING.

ITEM	PART NO.	1 2 3 4 5 DESCRIPTION	QTY.
1	71205-G01	DIRECTION SELECTOR HANDLE	. 1
2	00740-G4	SCREW, #10 - 32 X 1/2" LG	. 1
3	70233-G01	DIRECTION SELECTOR SHAFT	. 1
4	25664-G2	BUSHING	. 1
5	70334-G01	OFFSET SHIFT LINKAGE ARM	. 1
6	70313-G01	LINKAGE ROD	. 1
7	70232-G03	SHIFT LINKAGE ARM	. 1
8	22754-G3	BUSHING	. 2
9	14390-G1	LOCK NUT, 3/8 - 24	. 2
10			
11	73049-G01	COVER	. 1
12	00114-G6	SCREW, 1/4 - 14 x 3/4" LG	. 1
13	16469-G7	WASHER, 1/4"	. 1
14			
15	00438-G6	BOLT, 5/16 - 18 X 3/4" LG	. 2
16	00571-G2	WASHER, 5/16"	. 2
17	11098-G6	LOCK NUT, 5/16 - 18	. 2
18			
19	73036-G01	DIRECTION SELECTOR ASSEMBLY (INCLUDES ITEMS 20 - 47)	1
20	73027-G01	DIRECTION SELECTOR SHAFT	. 1
21	12835-G1	CAM	. 1
22	10606-G2	MICRO SWITCH	. 2
23	00139-G8	SCREW, #6 - 32 X 2" LG	4
24	73048-G01	COVER BRACKET	1
25	00565-G3	LOCK WASHER, #6	. 8
26	14628-G1	FASTON TAB	4
27	00525-G5	NUT, #6 - 32	. 8
28	00138-G6	SCREW, #6 - 32 X 3/4" LG	. 3
29	12806-G1	SPACER	. 4
30	00560-G1	WASHER, 3/8"	1

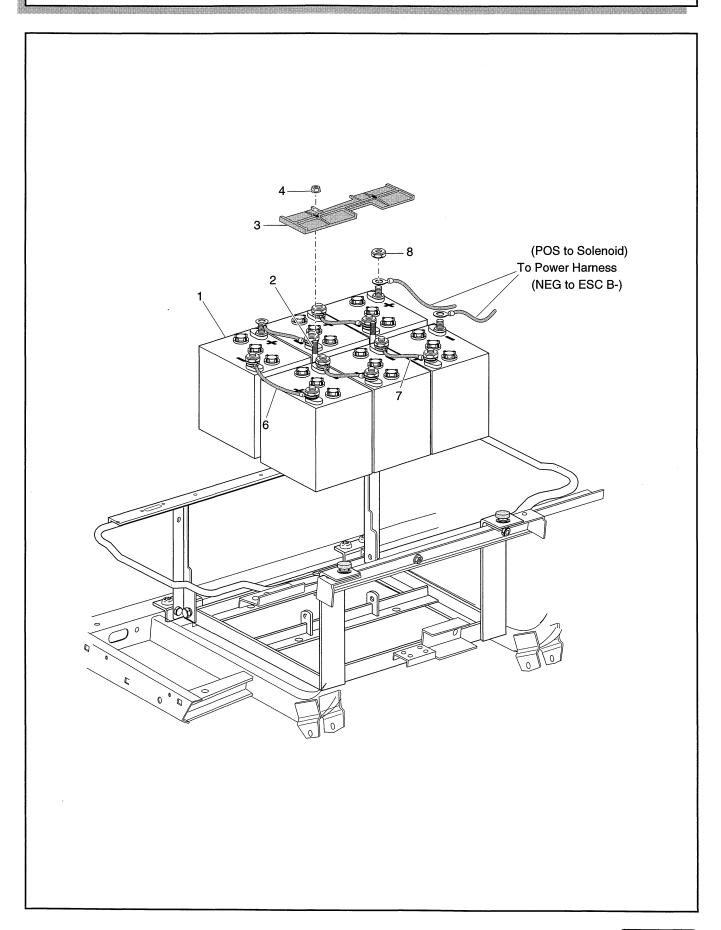
ITEM	PART NO.	1 2 3 4 5 DESCRIPTION	QTY.
31	14390-G1	LOCK NUT, 3/8 - 24	2
32	25978-G37	18 GA WIRE (RED 6")	1
33	*	SCREW	4
34	00567-G3	LOCK WASHER, #6	4
35			
36	00414-G8	BOLT, 1/4 - 20 X 1" LG	2
37	00559-G7	WASHER, 1/4"	4
38	00565-G7	LOCK WASHER, 1/4"	2
39	00532-G1	NUT, 1/4 - 20	2
40	15461-G1	SUPPORT BRACKET	1
41	73031-G01	DIRECTION SELECTOR MOUNTING BRACKET	1
42	73290-G02	REVERSE WARNING BUZZER	1
43			
44	14651-G1	CONTACT BOARD ASSEMBLY (INCLUDES ITEMS 45 - 47)	1
45	24940-G1	STOP	2
46	00565-G7	LOCK WASHER, 1/4"	2
47	00414-G6	BOLT, 1/4 - 20 X 3/4" LG.	2
48			
49	70444-G01	BRACKET	1
50	28272-G01	BOLT, 1/4 - 20 X 5/8" LG	2
51	00559-G7	WASHER, 1/4"	2
52	11027-G2	LOCK NUT, 1/4 - 20	2
,			

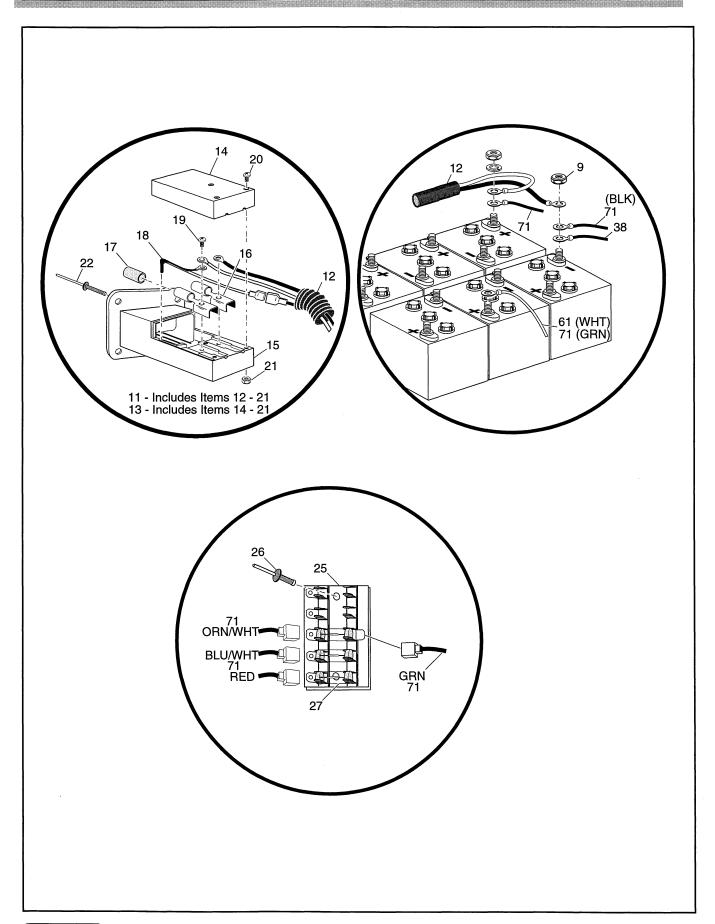


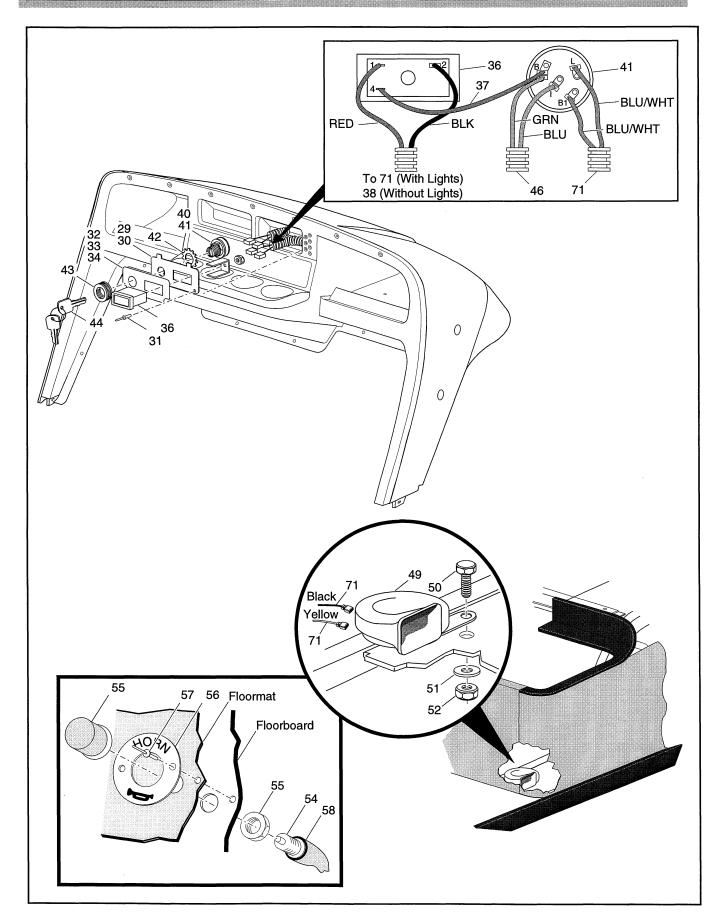
THE USE OF NON UL PARTS WILL VOID ANY UL LISTING.
When ordering parts, please specify the model and serial number of the product.
\* Indicates a component that is not available as an individual part.

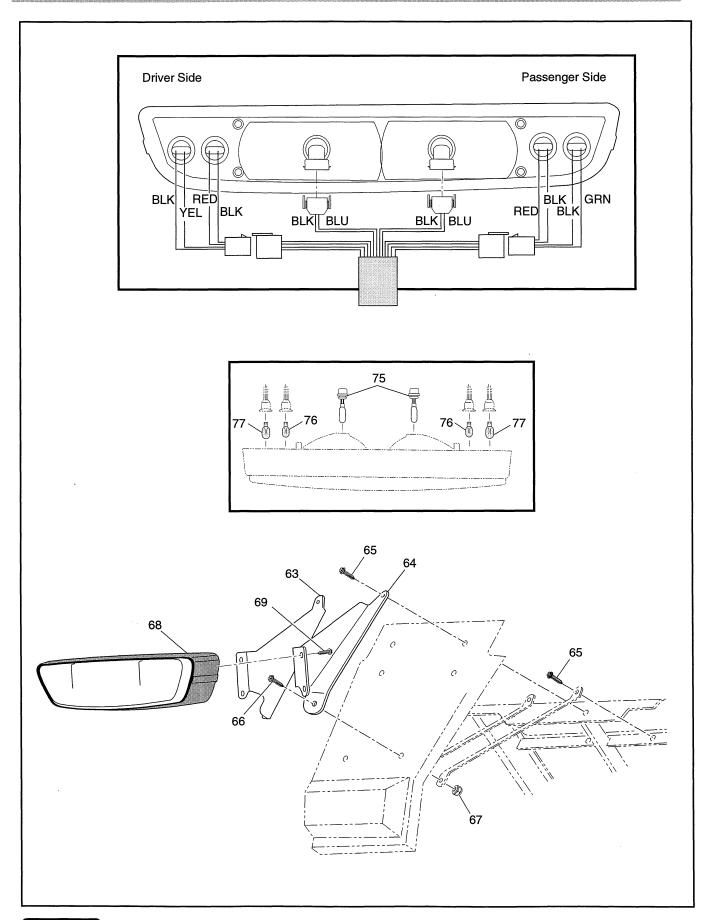
G\*\* Indicates consult Customer Service Department for additional information.

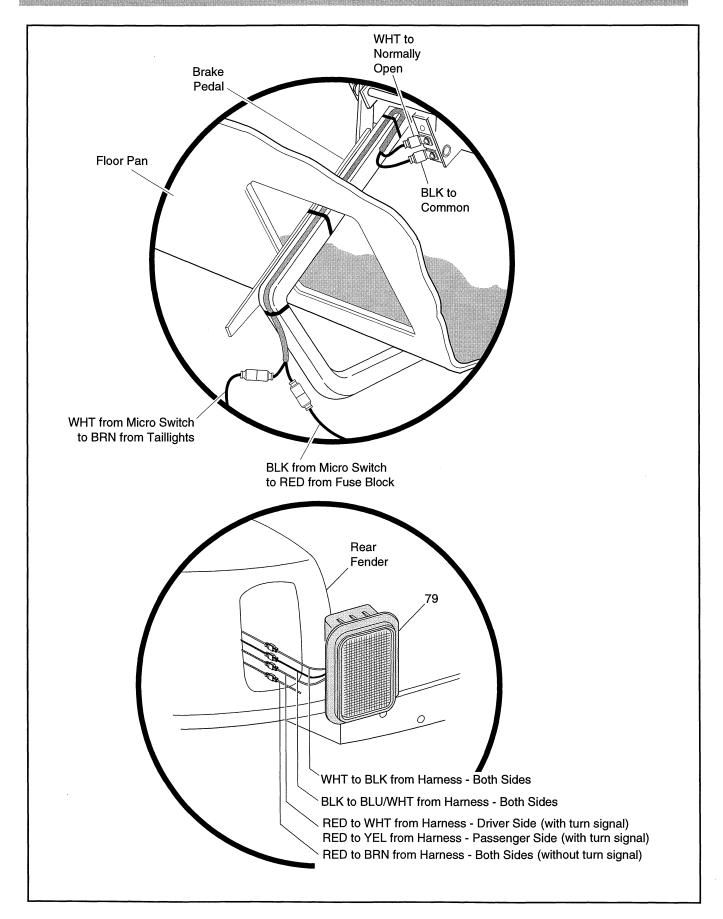
ITEM	PART NO.	1 2 3 4 5 DESCRIPTION	QTY.
1	73124-G02	MOTOR, FLEET SPEED, NON-VENTED (INCLUDES ITEMS 2 - 11)	. 1
2	73120-G01	ARMATURE	. 1
3	73120-G11	FIELD COIL KIT (INCLUDES HARDWARE)	1
4	73120-G03	BRUSH SPRING	4
5	73120-G15	BRUSH PLATE AND BOX	. 1
6	73120-G05	BRUSH REPLACEMENT KIT (INCLUDES HARDWARE)	. 1
7	73120-G06	SNAP RING	1.
8	73120-G07	BEARING	. 1
9	73120-G08	COVER COMMUTATOR END	. 1
10	73120-G09	COVER PLATE AND SCREW	. 1
11	73120-G10	CAP	. 1
	İ		

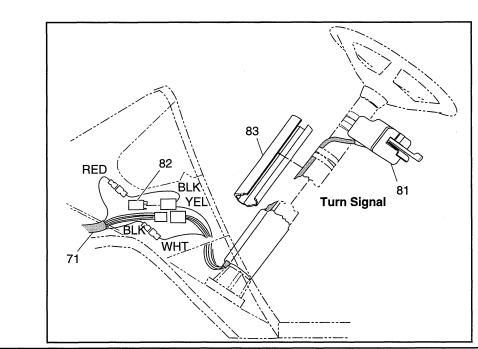


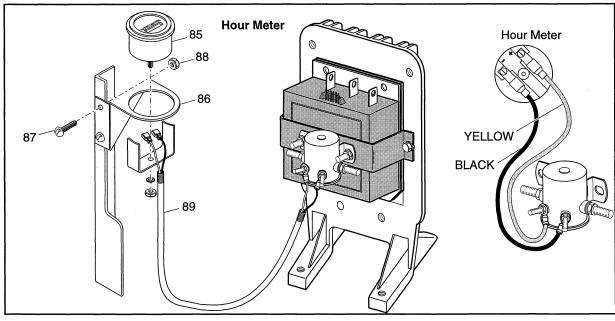




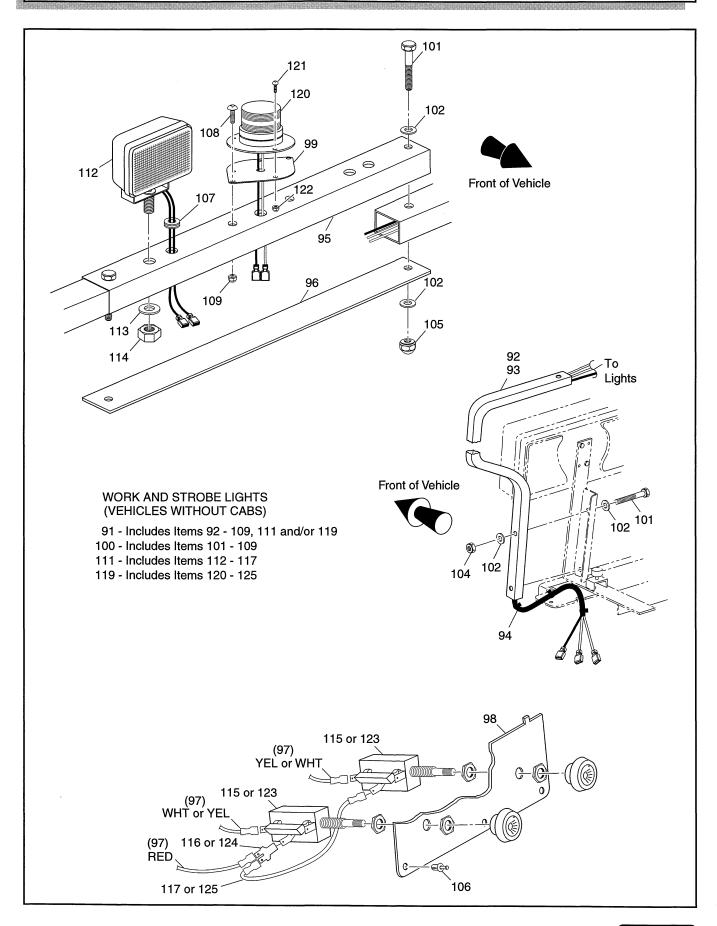








## **Electric Vehicle**



# **ELECTRICAL SYSTEM**

THE USE OF NON UL PARTS WILL VOID ANY UL LISTING.

ITEM	PART NO.	1 2 3 4 5 DESCRIPTION	QTY.
1	XXXXX-G**	BATTERY (6 VOLT)	6
2	70121-G01	HOLD DOWN BOLT	2
3	70045-G01	BATTERY RETAINER	1
4	11027-G1	LOCK NUT, 5/16 - 18	2
5			
6	25972-G32	6 GA WIRE (BLACK 10 1/2")	1
7	25972-G40	6 GA WIRE (BLACK 6")	4
8	00702-G2	NUT, 5/16 - 18	12
9			
10			
11	73063-G01	CHARGER WIRE HARNESS/RECEPTACLE ASSEMBLY (PORTABLE CHARGER) (INCLUDES ITEMS 12 - 21)	1
12	73082-G01	CHARGER HARNESS	1
13	73051-G01	CHARGER RECEPTACLE (INCLUDES ITEMS 14 - 21)	1
14	73051-G03	RECEPTACLE COVER	1
15	73051-G04	RECEPTACLE BOTTOM	1
16	73051-G05	FEMALE RADSOK	2
17	73051-G06	INSULATOR SLEEVE	1
18	73051-G18	REED SWITCH	1
19	73051-G08	SCREW, #10 - 32 X 1/2" LG. (BRASS, BINDING HEAD)	2
20	73051-G09	SCREW, #6 - 32 X 1 3/4" LG. (STAINLESS STEEL)	3
21	73051-G10	LOCK NUT, #6-32	3
22	71055-G01	RIVET, 3/16" X 3/8" LG	4
23	17618-G1	WIRE TIE (NOT ILLUSTRATED)	3
24			
25	22674-G1	FUSE BLOCK	1
26	71010-G01	RIVET, 5/32" X 3/8" LG	2
27	18392-G1	15 AMP FUSE	. 3
28			
29	73030-G01	PLATE (IGNITION SWITCH ONLY)	. 1

## **Electric Vehicle**

THE USE OF NON UL PARTS WILL VOID ANY UL LISTING.

ITEM	PART NO.	1 2 3 4 5 DESCRIPTION	QTY.
30	73030-G02	PLATE (IGNITION WITH STATE OF CHARGE METER)	. 1
31	33623-G02	RIVET, 3/16" X 3/8" LG	. 2
32	71181-G02	DECAL (WITHOUT LIGHTS)	. 1
33	71123-G01	DECAL (WITHOUT LIGHTS, WITH STATE OF CHARGE METER)	. 1
34	71129-G01	DECAL (WITH LIGHTS AND STATE OF CHARGE METER)	. 1
35			
36	33636-G01	STATE OF CHARGE METER	. 1
37	25978-G74	18 GA WIRE (RED 6")	. 1
38	74018-G01	STATE OF CHARGE METER HARNESS	. 1
39			
40	18602-G1	IGNITION SWITCH (WITHOUT LIGHTS)	. 1
41	33639-G01	IGNITION SWITCH (WITH LIGHTS)	1
42	00568-G6	LOCK WASHER, 3/4"	. 1
43	17137-G1	FACE NUT, 3/4 - 20	. 1
44	17063-G1	IGNITION KEY (SET)	. A/R
45			
46	73041-G01	IGNITION SWITCH HARNESS	. 1
47	17618-G1	WIRE TIE (NOT ILLUSTRATED)	. 1
48			
49	32860-G1	HORN	. 1
50	00414-G5	BOLT, 1/4 - 20 X 5/8" LG	. 1
51	00559-G8	WASHER, 5/16"	. 1
52	00891-G2	LOCK NUT, 1/4 - 20	. 1
53	·		
54	17318-G1	HORN SWITCH (INCLUDES ITEM 55)	1
55	17318-G2	BUTTON AND NUT	. 1
56	19233-G1	HORN SWITCH PLATE	. 1
57	14601-G7	RIVET, 3/16 X 11/16" LG (STAINLESS STEEL)	. 2
58	27068-G01	HORN SWITCH BOOT	. 1
59			

## **ELECTRICAL SYSTEM**

THE USE OF NON UL PARTS WILL VOID ANY UL LISTING.

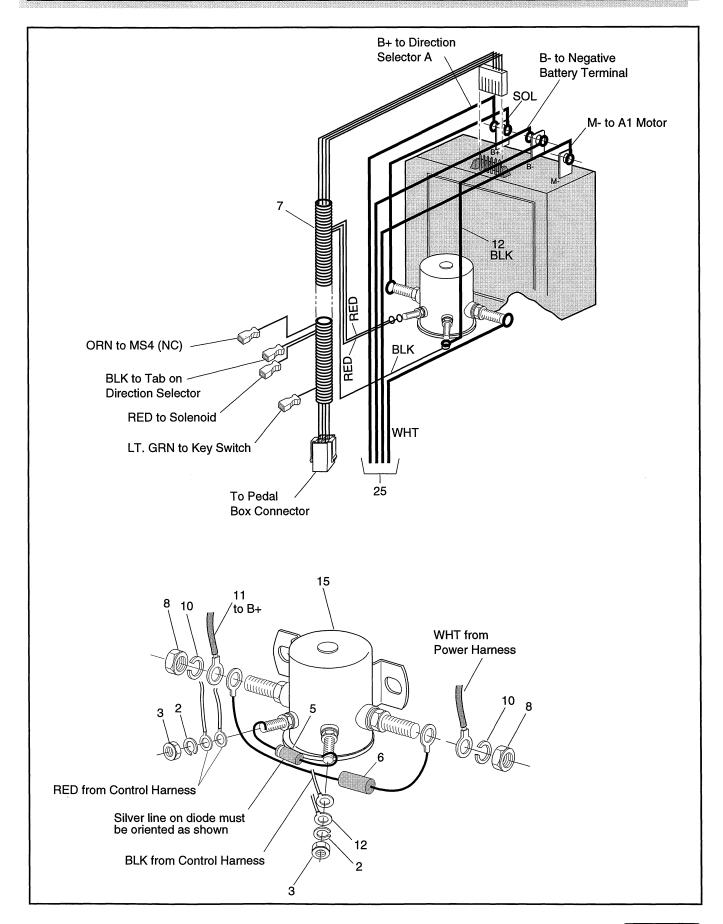
ITEM	PART NO.	1 2 3 4 5 DESCRIPTION	QTY.								
60											
61											
62											
63	74002-G01	LIGHT BAR MOUNTING BRACKET (PASSENGER SIDE)									
64	74002-G02	LIGHT BAR MOUNTING BRACKET (DRIVER SIDE)	1								
65	01028-G01	SCREW, 1/4 - 14 X 3/4" LG	4								
66	00414-G6	BOLT, 1/4 - 20 X 3/4" LG	2								
67	11027-G2	LOCK NUT, 1/4 - 20	2								
68	74001-G01	LIGHT BAR	1								
69	00114-G6	SCREW, 1/4 - 14 X 3/4" LG	4								
70											
71	73043-G01	WIRE HARNESS (ACCESSORY)	1								
72	17618-G1	WIRE TIE (NOT ILLUSTRATED)	5								
73	31539-G1	WIRE TIE (NOT ILLUSTRATED)	6								
74											
75	74004-G01	HEADLIGHT BULB (REPLACEMENT)	A/R								
76	74005-G01	MARKER LIGHT BULB (REPLACEMENT)	A/R								
77	74006-G01	TURN LIGHT BULB (REPLACEMENT)									
78											
79	32739-G2	STOP/TAIL LIGHT									
80											
81	17867-G1	TURN SIGNAL (WITH MOUNTING HARDWARE) (INCLUDES ITEM 82)	1								
82	21640-G1	FLASHER	1								
83	20965-G3	STEERING COLUMN COVER	1								
84	:										
85	21573-G1	HOUR METER	1								
86	74019-G01	BRACKET									
87	00150-G4	SCREW. #10 - 24 X 1/2" LG									
88	11098-G7	NUT, #10 - 24									
89	75117-G02	WIRE HARNESS (HOUR METER)	1								

THE USE OF NON UL PARTS WILL VOID ANY UL LISTING.

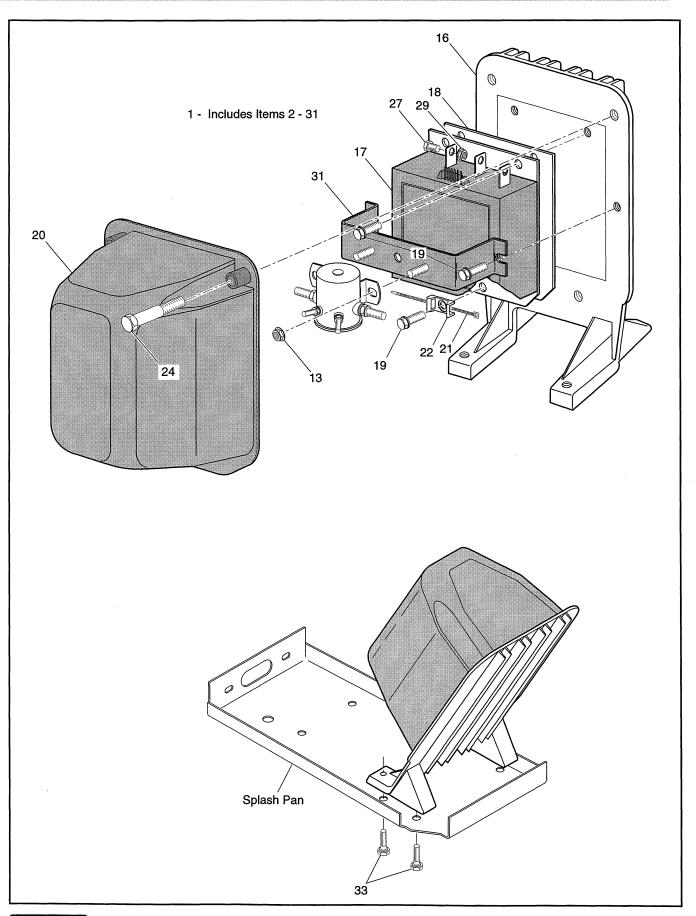
ITEM	PART NO.	1 2 3 4 5 DESCRIPTION	QTY.						
90									
91	71323-G**	WORK LIGHT BAR WITH LIGHTS AND/OR STROBE (INCLUDES ITEMS 92 - 109, 111 AND/OR 119)	1						
92	71328-G02	STRUT (PASSENGER SIDE)	1						
93	71328-G01	STRUT (DRIVER SIDE)	1						
94	75346-G01	WIRE HARNESS (WORK LIGHT)	1						
95	71294-G01	WORK LIGHT BRACE	1						
96	71293-G01	COVER PLATE	1						
97	75430-G01	LIGHT SWITCH HARNESS	1						
98	71077-G**	LIGHT SWITCH PLATE	1						
99	33201-G02	STROBE LIGHT MOUNT (USED ONLY WITH STROBE LIGHT)	1						
100	75365-G01	HARDWARE KIT (INCLUDES ITEMS 101 - 109)	1						
101	00685-G7	BOLT, 5/16 - 18 X 1 3/4" LG	6						
102	00660-G8	WASHER, 5/16"	12						
103	15121-G1	WASHER, 3/8" X 1 1/4"	2						
104	11098-G6	LOCK NUT, 5/16 - 18	4						
105	00918-G3	ACORN NUT, 5/16 - 18	2						
106	33623-G02	RIVET, 3/16" X 3/8" LG							
107	20367-G1	GROMMET	2						
108	16705-G3	SCREW, 1/4 - 20 X 3/4" LG	2						
109	14390-G4	LOCK NUT, 1/4 - 20	2						
110									
111	20383-G2	WORK LIGHT KIT (INCLUDES ITEMS 112-117)	1						
112	20209-G2	WORK LIGHT (RECTANGULAR)	2						
113	00566-G3	LOCK WASHER, 1/2"							
114	00533-G1	NUT, 1/2 - 13							
115	17317-G1	LIGHT SWITCH							
116	17902-G1	TAB ADAPTER	1						
117	20053-G1	16 GA WIRE (RED, 5 3/8" LG.)							
118									

### **ELECTRICAL SYSTEM**

ITEM	PART NO.	1	2	3	4	5	DESCRIPTION	QTY.				
119	20385-G2		STROBE LIGHT KIT (INCLUDES ITEMS 120 - 125)									
120	20394-G1		STROBE LIGHT									
121	00379-G4		SCREW, #10 - 24 x 1/2" LG									
122	11098-G7		LOCK NUT, #10 - 24									
123	17317-G1			LIC	GHT	SWI	TCH	. 1				
124	17902-G1			TA	B A	DAP1	「ER	. 1				
125	20053-G1			16	GA	WIRI	E (RED, 5 3/8" LG.)	. 1				



# **ELECTRONIC SPEED CONTROL**



## **ELECTRONIC SPEED CONTROL**

THE USE OF NON UL PARTS WILL VOID ANY UL LISTING.

When ordering parts, please specify the model and serial number of the product.

<sup>\*</sup> Indicates a component that is not available as an individual part.

G\*\* Indicates consult Customer Service Department for additional information.

ITEM	PART NO.	1 2 3 4 5 DESCRIPTION	QTY.							
1	73056-G04	ELECTRONIC SPEED CONTROL ASSEMBLY (INCLUDES ITEMS 2 - 31)	1							
2	*	LOCK WASHER, #10	2							
3	*	NUT, 10 - 32								
4		·								
5	30353-G1	DIODE, 3 AMP	1							
6	21764-G1	RESISTOR	1							
7	73103-G02	WIRE HARNESS (CONTROL)	1							
8	*	NUT, 5/16 - 24	2							
9										
10	*	LOCK WASHER, 5/16"	2							
11	25972-G02	6 GA WIRE (BLACK 6", SOL - B+)	1							
12	25978-G10	18 GA WIRE (BLACK 6", SOL - B-)	1							
13	11027-G2	LOCK NUT, 1/4 - 20	2							
14										
15	27855-G02	SOLENOID, 36 VOLT	1							
16	73077-G01	HEATSINK	1							
17	25864-G03	ELECTRONIC SPEED CONTROLLER	1							
18	73190-G01	THERMAL MOUNTING PAD	1							
19	71102-G01	BOLT, 1/4 - 20 X 3/4" LG	5							
20	73028-G01	COVER	1							
21	31539-G1	WIRE TIE	1							
22	73053-G01	MOUNT	1							
23										
24	71102-G03	BOLT, 1/4 - 20 X 1 1/4" LG	4							
25	73039-G02	WIRE HARNESS (POWER)	1							
26										
27	00270-G5	BOLT, 5/16 - 18 X 5/8" LG	3							
28										
29	11027-G1	NUT, 5/16 - 18	3							
30										

# **Electric Vehicle**

### **ELECTRONIC SPEED CONTROL**

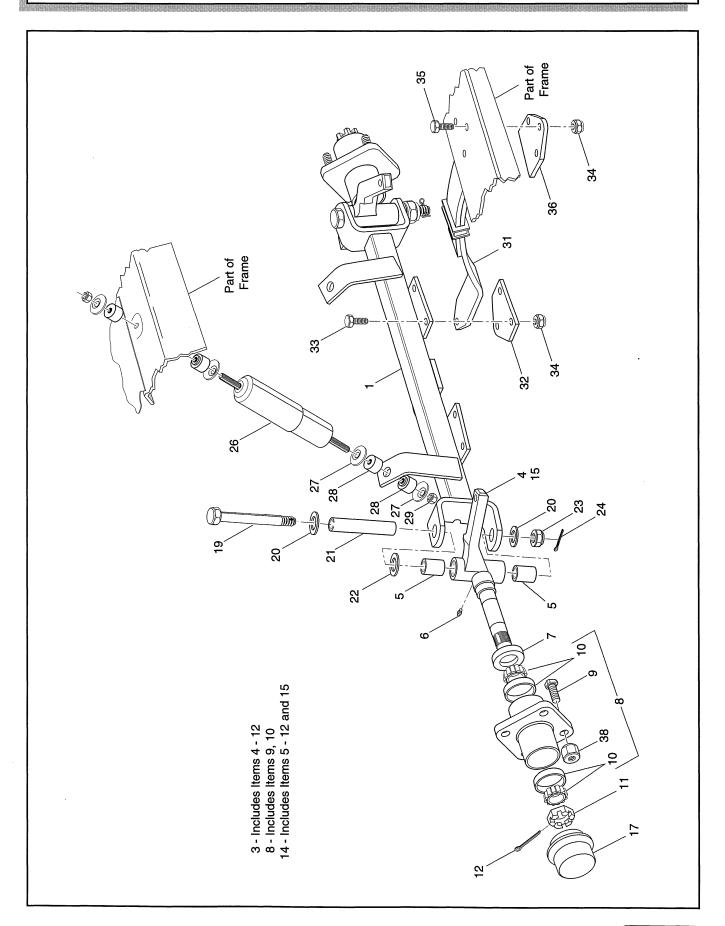
THE USE OF NON UL PARTS WILL VOID ANY UL LISTING.

When ordering parts, please specify the model and serial number of the product.

\* Indicates a component that is not available as an individual part.

G\*\* Indicates consult Customer Service Department for additional information.

ITEM	PART NO.	1 2				DESCRIP		QTY.
31	25866-G01	SC	LENC	DID BRA	ACKET.		 	 . 1
32								
33	71102-G01	BOLT,	1/4 - 2	0 X 3/4	" LG		 	 4
	:							
.								



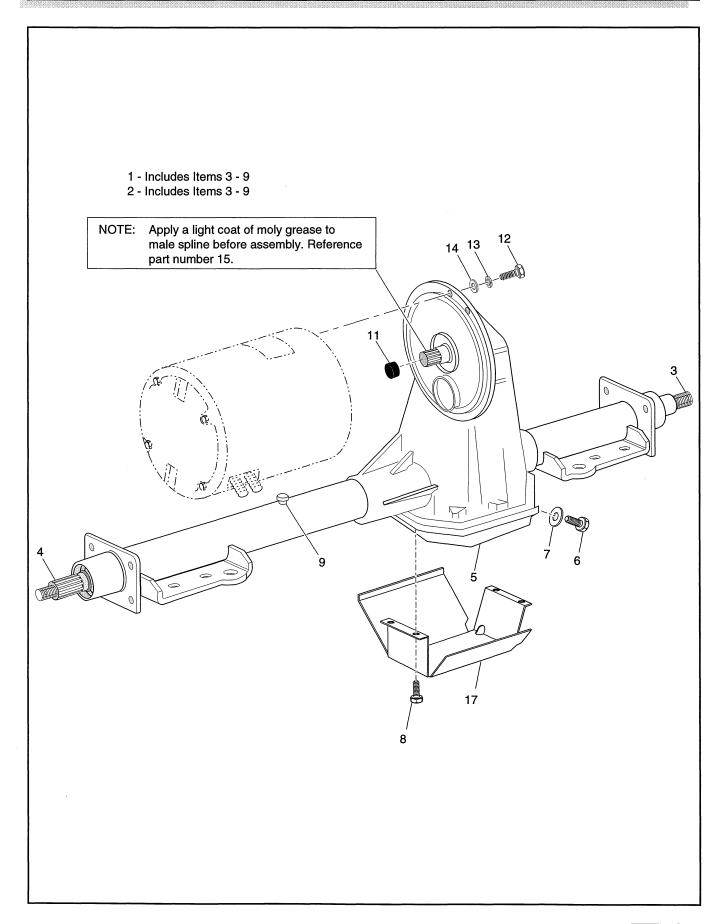
## **FRONT SUSPENSION**

ITEM	PART NO.	1 2 3 4 5 DESCRIPTION	QTY.									
1	70536-G01	FRONT AXLE	1									
2												
3	70220-G01	SPINDLE ASSEMBLY (DRIVER SIDE) (INCLUDES ITEMS 4 - 12)										
4	*	SPINDLE (DRIVER SIDE)										
5	16623-G1	BEARING										
6	10389-G3	GREASE FITTING, STRAIGHT	1									
7	25146-G1	GREASE SEAL	1									
8	19932-G1	WHEEL HUB ASSEMBLY (INCLUDES ITEMS 9, 10)	1									
9	19862-G1	LUG BOLT, 1/2 - 20 X 1 7/32" LG	4									
10	50892-G1	BEARING AND RACE ASSEMBLY (COMPLETE)	2									
11	12093-G1	SLOTTED NUT, 1 - 14	1									
12	00798-G8	COTTER PIN, 5/32" X 1 3/4" LG	1									
13												
14	70221-G01	SPINDLE ASSEMBLY (PASSENGER SIDE) (INCLUDES ITEMS 5 - 12, 15)	1									
15	*	SPINDLE (PASSENGER SIDE)	1									
16												
17	12091-G2	SPINDLE CAP										
18												
19	70327-G01	KING PIN, 1/2 - 13 X 5 1/2" LG	2									
20	00571-G5	WASHER, 1/2"	4									
21	70328-G01	KING PIN TUBE	2									
22	16982-G1	THRUST WASHER, 7/8"	2									
23	14390-G6	LOCK NUT, 1/2 - 13	2									
24	10387-G2	COTTER PIN, 3/32 X 1" LG.	2									
25												
26	70324-G01	SHOCK ABSORBER										
27	10435-G1	SHOCK ABSORBER WASHER	8									
28	10194-G1	RUBBER SHOCK ABSORBER BUSHING										
29	00532-G6	NUT, 3/8 - 24										
30												



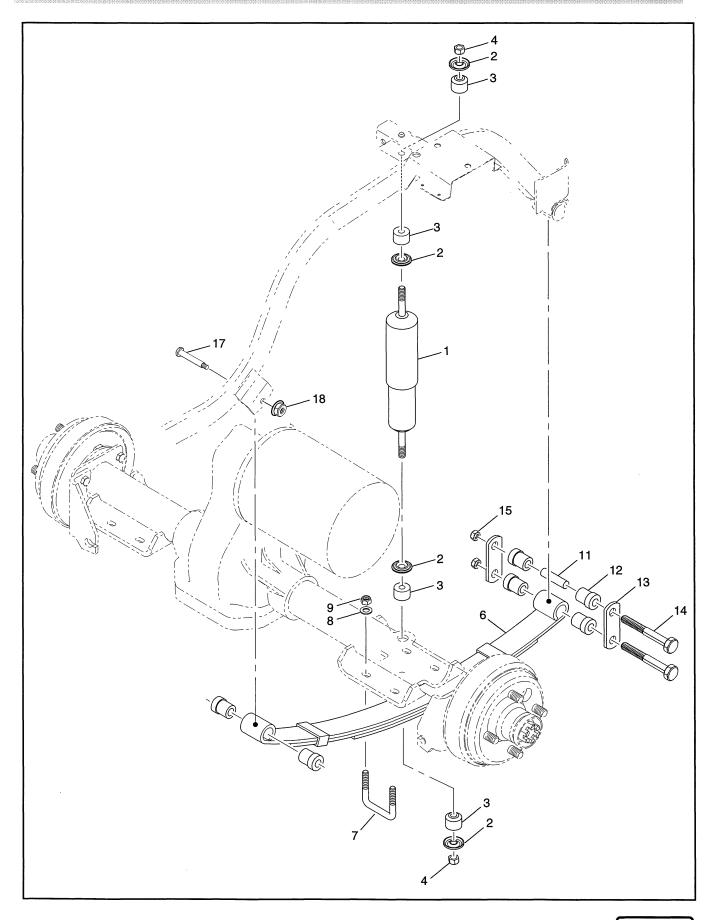
#### **FRONT SUSPENSION**

ITEM	PART NO.	1 2 3 4 5 DESCRIPTION	QTY.
31	70422-G01	LEAF SPRING (HEAVY DUTY)	2
32	70540-G02	SPRING PLATE	2
33	00463-G4	BOLT, 7/16 - 14 X 1 1/2" LG	6
34	00734-G1	LOCK NUT, 7/16 - 14	12
35	00463-G6	BOLT, 7/16 - 14 X 1 3/4" LG	6
36	70163-G02	SPRING PLATE	2
37			
38	14723-G1	LUG NUT, 1/2 - 20	. 8
}			

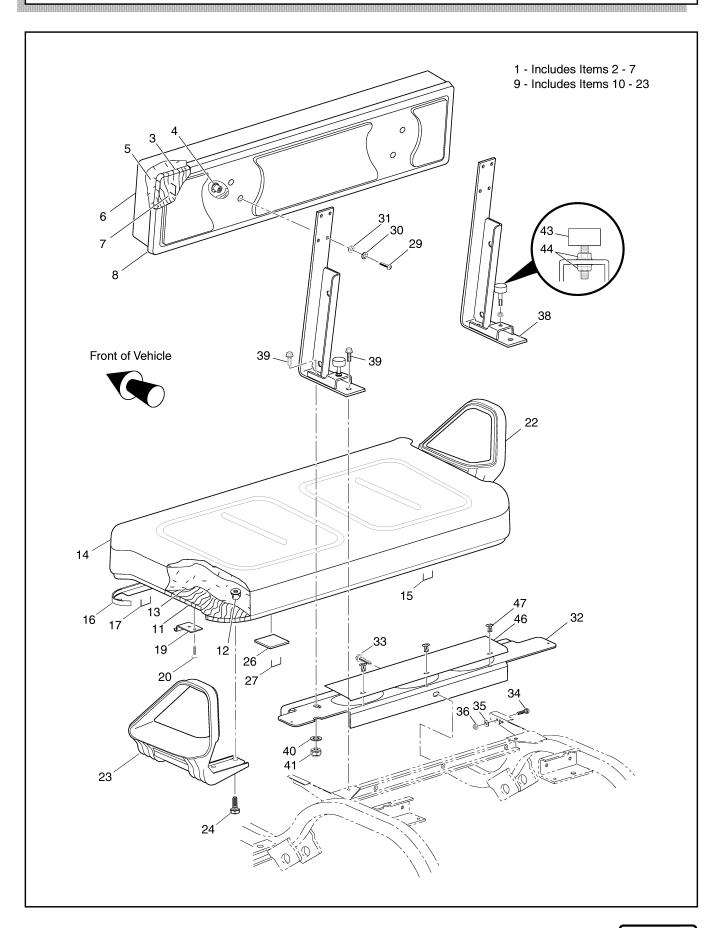


THE USE OF NON UL PARTS WILL VOID ANY UL LISTING.
When ordering parts, please specify the model and serial number of the product.
\* Indicates a component that is not available as an individual part.
G\*\* Indicates consult Customer Service Department for additional information.

1 73069-G01 REAR AXLE ASSEMBLY, 12.44:1 (INCLUDE 2 73001G02 REAR AXLE ASSEMBLY 14.78:1 (INCLUDE 3 20377-G12 AXLE SHAFT (PASSENGER SIDE)	S ITEMS 3 - 9) 1
3 20377-G12 AXLE SHAFT (PASSENGER SIDE)	1
4 20377-G11 AXLE SHAFT (DRIVER SIDE)	
	1
S SECOND	
5 25228-G1 DIFFERENTIAL COVER	1
6 25226-G1 FILL/CHECK PLUG	1
7 25227-G1 WASHER	1
8 15558-G1 SCREW, 5/16 - 18 X 3/4" LG	10
9 73050-G01 VENT	1
10	
11 24261-G1 BUMPER SPLINE	1
12 00797-G2 BOLT, 1/4 - 20 X 1 1/4" LG	3
13 00565-G7 LOCK WASHER, 1/4"	3
14 00559-G7 WASHER, 1/4"	3
15 28095-G01 MOLY LUBE, 2 OZ	AR
16	
17 25353-G1 DIFFERENTIAL GUARD	1



ITEM	PART NO.	1 2 3 4 5 DESCRIPTION	QTY.
,1	70324-G01	SHOCK ABSORBER	. 2
2	10435-G1	SHOCK ABSORBER WASHER	. 8
3	10194-G1	RUBBER SHOCK ABSORBER BUSHING	. 8
4	00532-G6	NUT, 3/8 - 24	4
5			
6	74207-G01	LEAF SPRING (HEAVY DUTY)	2
7	74124-G01	"U" BOLT, 3/8 - 16	. 4
8	00560-G1	WASHER, 3/8"	. 8
9	11098-G5	LOCK NUT, 3/8 - 16	. 8
10			
11	70289-G02	SPACER	4
12	70291-G01	RUBBER BUSHING	. 12
13	70290-G01	SHACKLE PLATE	. 4
14	00429-G4	BOLT, 3/8 - 16 X 3 1/2" LG	4
15	11098-G5	LOCK NUT, 3/8 - 16	. 4
16			
17	14158-G1	SHOULDER BOLT, 3/8 - 16 X 3 1/4" LG	. 2
18	12262-G1	LOCK NUT, 3/8 - 16	2



**Electric Vehicle SEATING** 

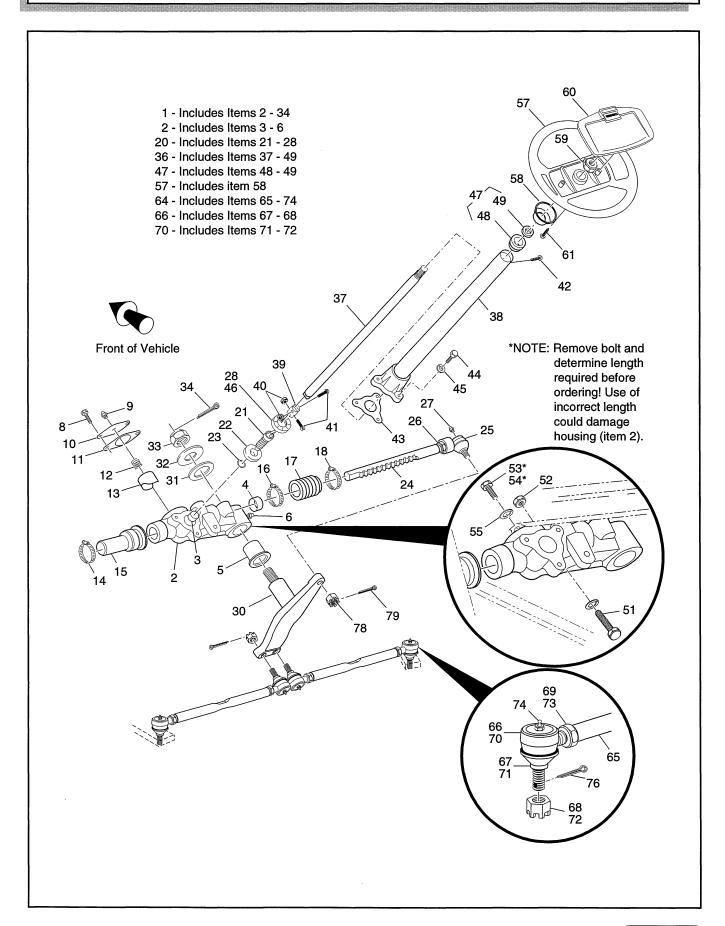
ITEM	PART NO.	1 2 3 4 5 DESCRIPTION	QTY.
1	71274-G**	SEAT BACK ASSEMBLY (INCLUDES ITEMS 2 -7)	1
2	*	PLYWOOD SEAT BACK	1
3	*	TEE NUT, 1/4 - 20	4
4	*	FOAM	1
5	18144-G**	VINYL SEAT BACK COVER	1
6	*	FLAT STAPLES	A/R
7	18868-G4	PLASTIC SEAT BACK COVER (BLACK)	1
8			
9	71664-G**	SEAT BOTTOM ASSEMBLY (INCLUDES ITEMS 10 - 23)	1
10	*	PLYWOOD BASE	1
11	*	TEE NUT, 1/4 - 20	16
12	*	FOAM	1
13	71602-G**	VINYL SEAT BOTTOM COVER	1
14	*	FLAT STAPLES	A/R
15	71012-G01	VINYL TRIM (SEAT BOTTOM)	1
16	*	FLAT STAPLES	A/R
17			
18	71610-G01	SEAT HINGE	2
19	00720-G08	SCREW, #12 - 14 X 1" LG	6
20			
21	71701-G01	HIP RESTRAINT (PASSENGER SIDE)	1
22	71702-G01	HIP RESTRAINT (DRIVER SIDE)	1
23	71204-G01	BOLT, 1/4 - 20 X 7/8" LG	8
24			
25	17074-G1	BUMPER	2
26	*	FLAT STAPLES	A/R
27			
28	16705-G1	SCREW, 1/4 - 20 X 1" LG	4
29	00565-G7	LOCK WASHER, 1/4"	4
30	00559-G7	WASHER, 1/4"	4



ITEM	PART NO.	1 2 3 4 5 DESCRIPTION	QTY.
31			
32	71262-G02	SEAT BACK SUPPORT	1
33	00715-G2	BOLT, 5/16 - 18 X 13/16" LG	1
34	00438-G8	BOLT, 5/16 - 18 X 1" LG	2
35	00642-G8	WASHER, 5/16"	2
36	11098-G6	LOCK NUT, 5/16 - 18	2
37			
38	71436-G01	SEAT BACK SUPPORT BRACKET	2
39	01006-G1	BOLT, 3/8 - 16 X 1 1/4" LG	4
40	00560-G1	WASHER, 3/8"	2
41	11098-G5	LOCK NUT, 3/8 - 16	2
42			
43	70113-G01	ADJUSTABLE BUMPER	2
44	11027-G1	LOCK NUT, 5/16 - 18	4
45			
46	71263-G01	ACCESS COVER	1
47	18436-G1	DRIVE RIVET	3

Electric Vehicle SEATING





ITEM	PART NO.	1 2 3 4 5 DESCRIPTION	QTY.
1	70314-G02	STEERING BOX ASSEMBLY (COMPLETE) (INCLUDES ITEMS 2 - 34)	1
2	75364-G01	STEERING HOUSING (INCLUDES ITEMS 3 - 6)	1
3	*	SLEEVE BEARING	1
4	*	SLEEVE BEARING	1
5	*	FLANGED BEARING	1
6	10389-G3	GREASE FITTING, STRAIGHT	1
7			
8	00426-G6	BOLT, 3/8 - 16 X 3/4" LG	2
9	18456-G1	GREASE FITTING, 90°	1
10	70177-G01	RACK GUIDE COVER	1
11	70225-G01	GASKET	1
12	70178-G01	COMPRESSION SPRING	1
13	70179-G01	RACK GUIDE	1
14	11391-G1	HOSE CLAMP, 1 1/4"	1
15	70041-G01	RACK COVER	1
16	11391-G1	HOSE CLAMP, 1 1/4"	1
17	70183-G01	BELLOWS	1
18	11391-G5	HOSE CLAMP, 3/4"	1
19			
20	70299-G01	STEERING GEAR KIT (INCLUDES ITEMS 21 - 28)	1
21	70297-G01	GEAR PINION	1
22	15112-G1	BALL BEARING	1
23	70190-G01	EXTERNAL RETAINING RING	1
24	70298-G01	STEERING RACK	1
25	70192-G01	RACK BALL END	1
26	00532-G8	NUT, 7/16 - 20	1
27	18456-G1	GREASE FITTING, 90°	1
28	70466-G01	RETAINER	1
29			
30	70184-G01	IDLER	1

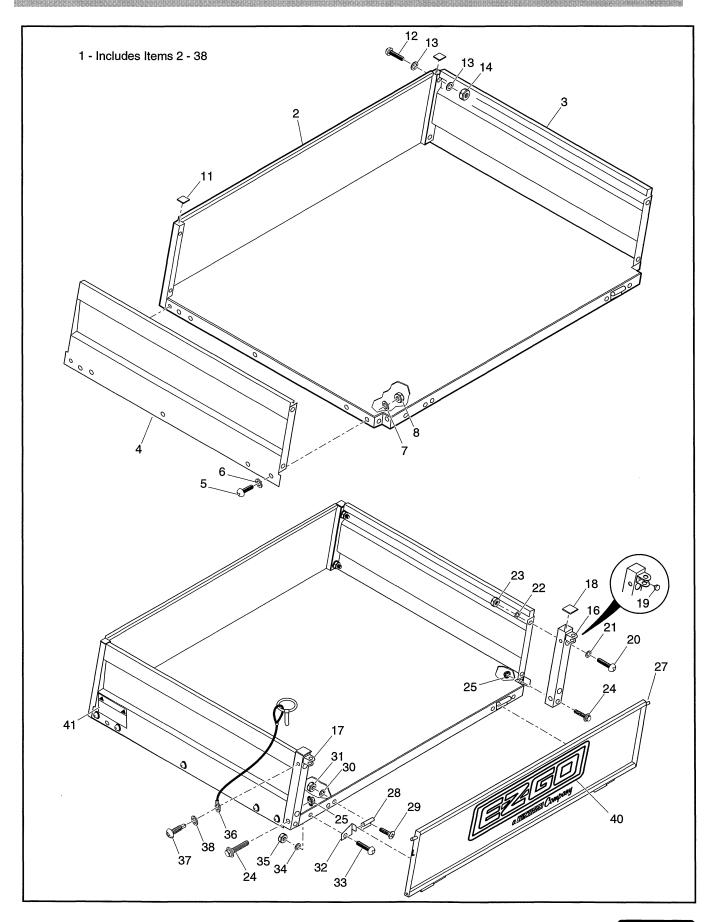
### **STEERING**

ITEM	PART NO.	1 2 3 4 5 DESCRIPTION	QTY.
31	70216-G01	THRUST WASHER, 1 1/2"	1
32	70195-G01	THRUST WASHER, 7/8"	1
33	00734-G6	LOCK NUT, 7/8 - 9	1
34	00798-G8	COTTER PIN, 5/32" X 1 3/4" LG	1
35			
36	70360-G01	STEERING SHAFT/COLUMN KIT (INCLUDES ITEMS 37 - 49)	1
37	14322-G3	STEERING SHAFT	1
38	70333-G01	STEERING COLUMN	1
39	70558-G01	COUPLING	1
40	00550-G1	LOCK NUT, 1/4 - 20	2
41	70227-G01	BOLT, 1/4 - 20 X 7/8" LG	2
42	01022-G01	SCREW, #6 - 20 X 5/16" LG	1
43	70223-G01	GASKET	1
44	01034-G01	BOLT, 3/8 - 16 X 1 1/2" LG. WITH PATCHLOCK	3
45	00878-G1	LOCK WASHER, 3/8"	3
46	70466-G01	RETAINER	1
47	17161-G1	BUSHING AND SEAL KIT (INCLUDES ITEMS 48, 49)	1
48	*	STEERING COLUMN BUSHING	1
49	*	SHAFT SEAL	1
50			
51	00470-G4	BOLT, 7/16 - 20 X 2 1/2" LG	1
52	00734-G3	LOCK NUT, 7/16 - 20	1
53	01033-G01	BOLT, 7/16 - 14 X 1 1/4" LG. WITH PATCHLOCK (PROD. SINCE 4-98)	2
54	01033-G02	BOLT, 7/16 - 14 X 7/8" LG. WITH PATCHLOCK (PRIOR TO 4-98 PROD.)	2
55	00566-G2	LOCK WASHER, 7/16"	3
56			
57	18325-G1	STEERING WHEEL (INCLUDES ITEM 58)	1
58	*	HUB	1
59	14390-G2	LOCK NUT, 5/8 - 18	1
60	27102-G01	CLIPBOARD	1

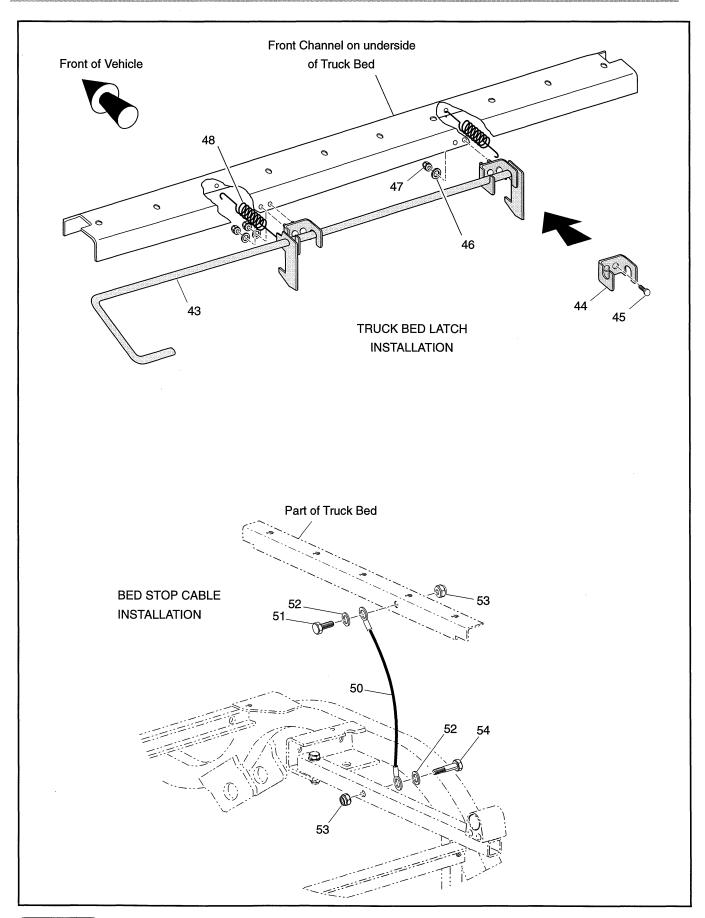
When ordering parts, please specify the model and serial number of the product. \* Indicates a component that is not available as an individual part.

G\*\* Indicates consult Customer Service Department for additional information.

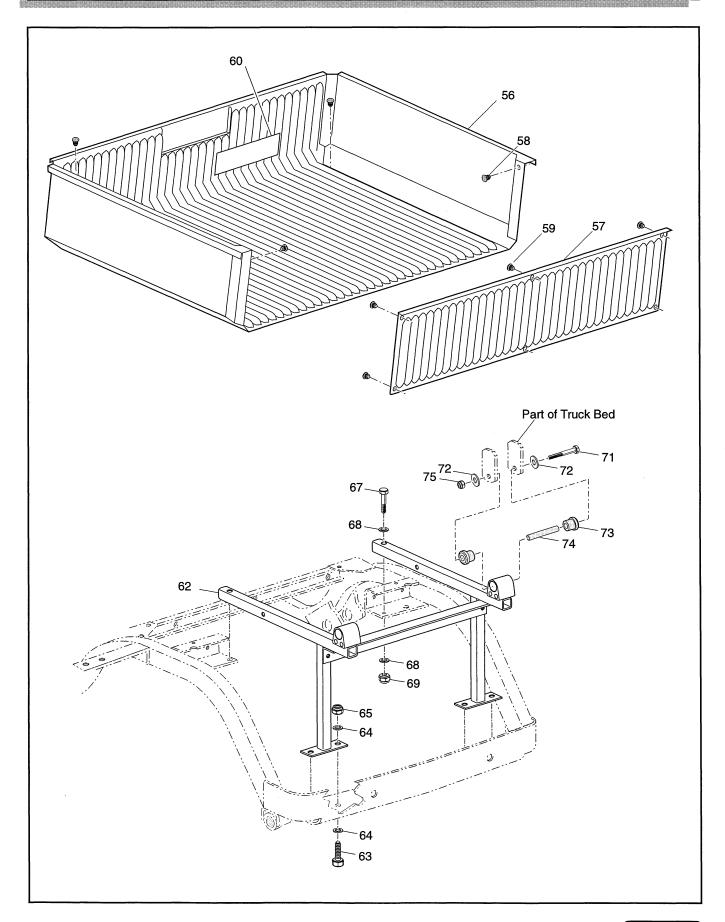
ITEM	PART NO.	1 2 3 4 5 DESCRIPTION	QTY.
61	00999-G01	SCREW, #8 - 18 X 7/8" LG	2
62			
63			
64	70074-G01	TIE ROD ASSEMBLY (INCLUDES ITEMS 65 - 74)	2
65	70583-G02	THREADED TUBE WITH FLAT	1
66	27205-G01	TIE ROD END (LEFT HAND THREAD) (INCLUDES ITEMS 67 - 68)	1
67	50641-G1	RUBBER BOOT	1
68	50209-G2	SLOTTED NUT, 7/16 - 20	1
69	18434-G3	JAM NUT, 9/16 - 18 (LEFT HAND THREAD)	1
70	27205-G02	TIE ROD END (RIGHT HAND THREAD) (INCLUDES ITEMS 71 - 72)	1
71	50641-G1	RUBBER BOOT	1
72	50209-G2	SLOTTED NUT, 7/16 - 20	1
73	18434-G4	JAM NUT, 9/16 - 18 (RIGHT HAND THREAD)	1
74	10389-G3	GREASE FITTING, STRAIGHT	2
75			
76	10387-G2	COTTER PIN, 3/32" X 1" LG	2
77			
78	50209-G2	SLOTTED NUT, 7/16 - 20	1
79	10387-G2	COTTER PIN, 3/32" X 1" LG	1
	i		



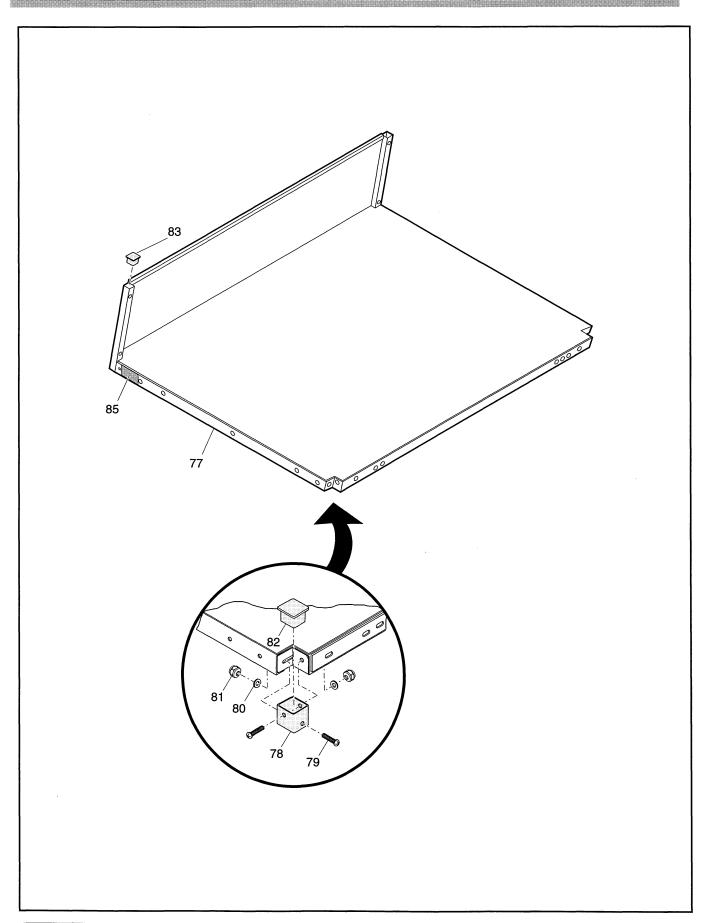
### TRUCK BED, MANUAL LIFT



## **Electric Vehicle**



# TRUCK BED, MANUAL LIFT



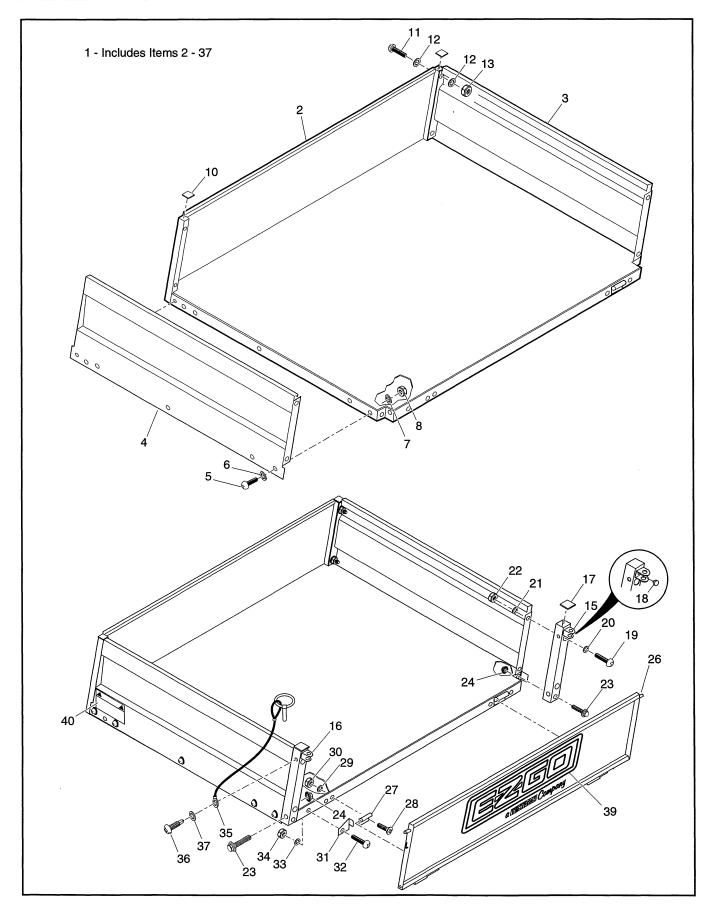
ITEM	PART NO.	1 2 3 4 5 DESCRIPTION	QTY.
1	71260-G01	TRUCK BED ASSEMBLY, 35") (INCLUDES ITEMS 2 - 38)	1
2	71231-G01	BED, 35"	1
3	71248-G01	SIDE PANEL, 35" (PASSENGER SIDE)	1
4	71248-G02	SIDE PANEL, 35" (DRIVER SIDE)	1
5	16705-G3	SCREW, 1/4-20 X 3/4" LG	10
6	00915-G1	BONDED WASHER, 1/4"	10
7	00559-G7	WASHER, 1/4"	10
8	14390-G4	LOCK NUT, 1/4-20	10
9			
10			
11	71717-G01	END CAP 1"	2
12	16705-G6	SCREW, 1/4-20 X 1 3/4" LG	4
13	00915-G1	BONDED WASHER, 1/4"	8
14	14390-G4	LOCK NUT, 1/4-20	4
15			
16	71322-G01	POST (PASSENGER SIDE)	1
17	71322-G02	POST (DRIVER SIDE)	1
18	71718-G01	END CAP 1 1/2"	2
19	71838-G01	RUBBER BUMPER	2
20	16705-G3	SCREW, 1/4-20 X 3/4" LG	4
21	00915-G1	BONDED WASHER, 1/4"	4
22	00559-G7	WASHER, 1/4"	4
23	14390-G4	LOCK NUT, 1/4-20	4
24	13437-G8	LOCK SCREW, 3/8-16 X 2" LG	4
25	11027-G5	LOCK NUT, 3/8-16	4
26			
27	71245-G01	TAILGATE	1
28	27666-G01	HINGE	2
29	01002-G08	BOLT, 1/4-20 X 1" LG	4
30	00559-G7	WASHER, 1/4"	4

### TRUCK BED, MANUAL LIFT

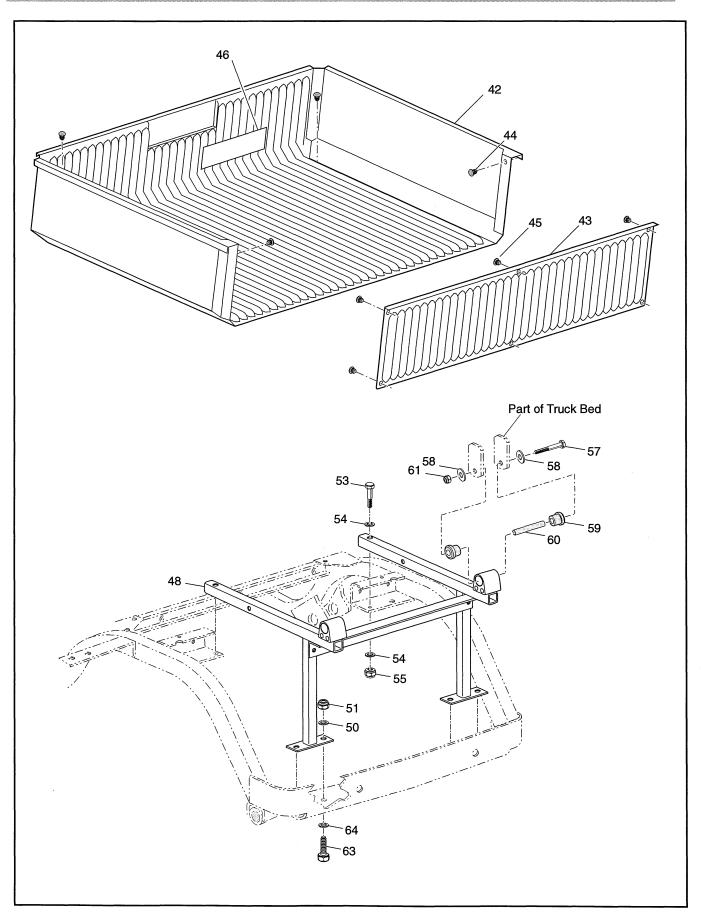
ITEM	PART NO.	1 2 3 4 5 DESCRIPTION	QTY.
31	14390-G4	LOCK NUT, 1/4 - 20	4
32	71748-G01	TAILGATE KEEPER	1
33	16705-G3	SCREW, 1/4-20 X 3/4" LG	1
34	00559-G7	WASHER, 1/4"	1
35	14390-G4	LOCK NUT, 1/4 - 20	1
36	71083-G01	TAILGATE CABLE	2
37	00106-G6	SELF-TAPPING SCREW, #12 - 24 X 3/4" LG	2
38	00915-G1	BONDED WASHER, 1/4"	2
39			
40	71901-G01	DECAL (E-Z-GO)	1
41	71771-G01	LABEL (TILT WARNING)	1
42			
43	71264-G01	BED LATCH	1
44	71827-G01	LATCH BRACKET	2
45	01014-G03	CARRIAGE BOLT, 1/4 - 20 X 3/4" LG	. 4
46	00559-G7	WASHER, 1/4"	. 4
47	14390-G4	LOCK NUT, 1/4 - 20	. 4
48	71965-G01	EXTENSION SPRING	. 2
49			
50	71273-G01	BED STOP CABLE	. 1
51	00438-G8	BOLT, 5/16 - 18 X 1" LG	. 1
52	00642-G8	WASHER, 5/16"	. 2
53	11098-G6	LOCK NUT, 5/16 - 18	. 2
54	00439-G4	SCREW, 5/16 - 18 X 1 1/2" LG	. 1
55			
56	74231-G01	BED LINER	. 1
57	74232-G01	TAILGATE LINER	. 1
58	18436-G1	RIVET, 1/4" X 3/4" LG	. 4
59	14601-G10	RIVET, 5/32" X 7/16" LG	. 6
60	71517-G01	BED CAPACITY DECAL (500 LB)	. 1

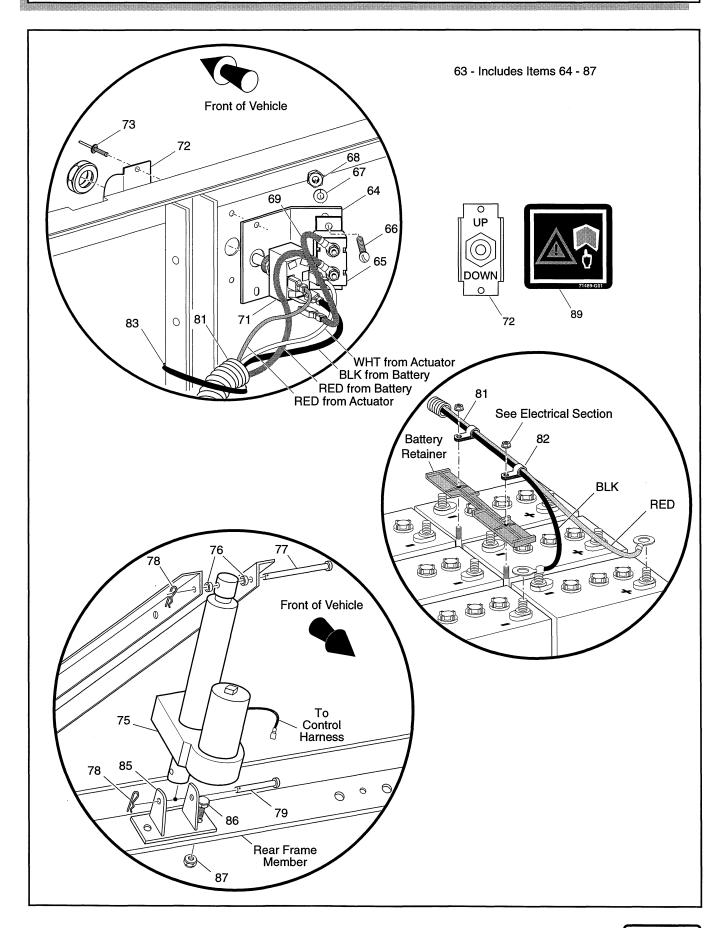
#### **Electric Vehicle**

ITEM	PART NO.	1 2 3 4 5 DESCRIPTION	QTY.
61			
62	71258-G01	BED FRAME	1
63	00438-G8	SCREW, 5/16 - 18 X 1" LG	4
64	00642-G8	WASHER, 5/16"	8
65	11098-G6	LOCK NUT, 5/16 - 18	4
66			
67	00415-G6	BOLT, 1/4 - 20 X 1 3/4" LG	2
68	00642-G7	WASHER, 1/4"	4
69	00891-G2	LOCK NUT, 1/4 - 20	2
70	'		
71	00429-G4	BOLT, 3/8 - 16 X 3 1/2"	2
72	00643-G1	WASHER, 3/8"	4
73	70291-G01	RUBBER BUSHING	4
74	70289-G02	SPACER	2
75	11098-G5	LOCK NUT, 3/8 - 16	2
76			
77	71231-G01	BED, 35"	1
78	71772-G01	CORNER TUBE	2
79	00762-G9	SCREW, 5/16 - 18 X 2 1/2" LG	4
80	00559-G8	WASHER, 5/16"	4
81	00550-G3	LOCK NUT, 5/16 - 18	4
82	71718-G01	END CAP, 1 1/2"	2
83	71717-G01	END CAP, 1"	2
84			
85	71777-G01	DECAL (WARNING)	1



## TRUCK BED, ELECTRIC LIFT





## TRUCK BED, ELECTRIC LIFT

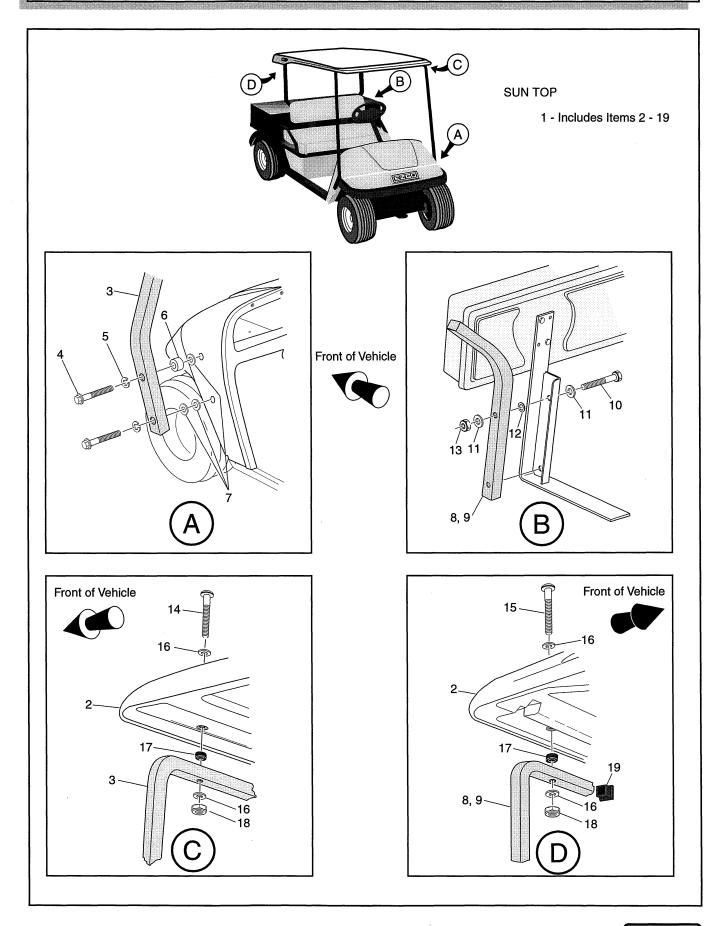
ITEM	PART NO.	1 2 3 4 5 DESCRIPTION	QTY.
1	71260-G01	TRUCK BED ASSEMBLY, 35") (INCLUDES ITEMS 2 - 37)	1
2	71231-G01	BED, 35"	1
3	71248-G01	SIDE PANEL, 35" (PASSENGER SIDE)	1
4	71248-G02	SIDE PANEL, 35" (DRIVER SIDE)	1
5	16705-G3	SCREW, 1/4 - 20 X 3/4" LG	10
6	00915-G1	BONDED WASHER, 1/4"	10
7	00559-G7	WASHER, 1/4"	10
8	14390-G4	LOCK NUT, 1/4 - 20	10
9			
10	71717-G01	END CAP, 1"	2
11	16705-G6	SCREW, 1/4 - 20 X 1 3/4" LG	4
12	00915-G1	BONDED WASHER, 1/4"	8
13	14390-G4	LOCK NUT, 1/4 - 20	4
14			
15	71322-G01	POST (PASSENGER SIDE)	1
16	71322-G02	POST (DRIVER SIDE)	1
17	71718-G01	END CAP, 1 1/2"	2
18	71838-G01	RUBBER BUMPER	2
19	16705-G3	SCREW, 1/4 - 20 X 3/4" LG	4
20	00915-G1	BONDED WASHER, 1/4"	4
21	00559-G7	WASHER, 1/4"	4
22	14390-G4	LOCK NUT, 1/4 - 20	4
23	13437-G8	LOCK SCREW, 3/8 - 16 X 2" LG	4
24	11027-G5	LOCK NUT, 3/8 - 16	4
25			
26	71245-G01	TAILGATE	1
27	27666-G01	HINGE	2
28	01002-G08	BOLT, 1/4 - 20 X 1" LG	4
29	00559-G7	WASHER, 1/4"	4
30	14390-G4	LOCK NUT, 1/4 - 20	4

When ordering parts, please specify the model and serial number of the product. \* Indicates a component that is not available as an individual part. G\*\* Indicates consult Customer Service Department for additional information.

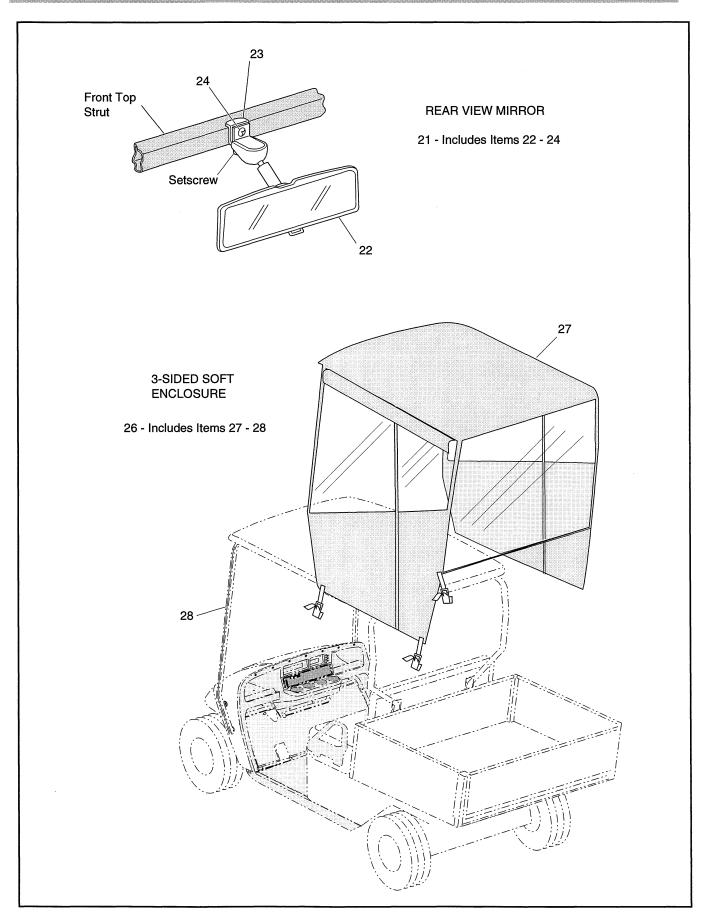
ITEM	PART NO.	1 2 3 4 5 DESCRIPTION	QTY.
31	71748-G01	TAILGATE KEEPER	1
32	16705-G3	SCREW, 1/4 - 20 X 3/4" LG	1
33	00559-G7	WASHER, 1/4"	1
34	14390-G4	LOCK NUT, 1/4 - 20	1
35	71083-G01	TAILGATE CABLE	2
36	00106-G6	SELF-TAPPING SCREW, #12 - 24 X 3/4" LG	2
37	00915-G1	BONDED WASHER, 1/4"	2
38			
39	71901-G01	DECAL (E-Z-GO)	1
40	71771-G01	LABEL (TILT WARNING)	1
41			
42	74231-G01	BED LINER	1
43	74232-G01	TAILGATE LINER	1
44	18436-G1	RIVET, 1/4" X 1/2" LG	4
45	14601-G10	RIVET, 5/32" X 7/16" LG	6
46	71517-G01	BED CAPACITY DECAL (500 LB)	1
47			
48	71258-G01	BED FRAME	1
49	00438-G8	SCREW, 5/16 - 18 X 1" LG	4
50	00642-G8	WASHER, 5/16"	8
51	11098-G6	LOCK NUT, 5/16 - 18	4
52			
53	00415-G6	SCREW, 1/4 - 20 X 1 3/4" LG	2
54	00642-G7	WASHER, 5/16"	4
55	00891-G2	LOCK NUT, 1/4 - 20	2
56	·		
57	00429-G4	BOLT, 3/8 - 16 X 3 1/2"	2
58	00643-G1	WASHER, 3/8"	4
59	70291-G01	RUBBER BUSHING	4
60	70289-G02	SPACER	2

## TRUCK BED, ELECTRIC LIFT

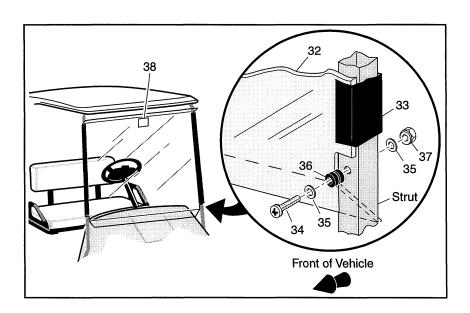
ITEM	PART NO.	1 2 3 4 5 DESCRIPTION	QTY.
61	11098-G5	LOCK NUT, 3/8 - 16	2
62			
63	74052-G04	ELECTRIC DUMP KIT (INCLUDES ITEMS 64 - 87)	1
64	74165-G01	CIRCUIT BREAKER MOUNTING BRACKET	1
65	21320-G4	CIRCUIT BREAKER, 15 AMP, 12V	1
66	00150-G4	SCREW, #10 - 24 X 1/2" LG	2
67	00565-G5	LOCK WASHER, #10	2
68	00526-G3	NUT, #10 - 24	2
69	25976-G14	14 GA WIRE (RED 5")	1
70			
71	27680-G01	TOGGLE SWITCH	1
72	27447-G01	TOGGLE GUARD	1
73	10570-G9	RIVET, 1/8" X 11/32" LG	2
74			
75	27612-G03	ELECTRIC ACTUATOR	1
76	27613-G01	SPACER	2
77	14443-G10	CLEVIS PIN, 1/2" X 3" LG	1
78	21683-G1	COTTER PIN, 2 11/16" LG	2
79	14443-G11	CLEVIS PIN, 1/2" X 1 3/4" LG	1
80			
81	74054-G01	WIRE HARNESS (CONTROL)	1
82	11845-G3	CABLE CLIP, 11/16"	2
83	17618-G1	WIRE TIE	8
84	i		
85	71283-G01	ELECTRIC LIFT BRACKET	1
86	00462-G7	BOLT, 7/16 - 14 X 7/8" LG	2
87	00734-G1	LOCK NUT, 7/16 - 14	2
88			
89	71489-G01	WARNING LABEL	1

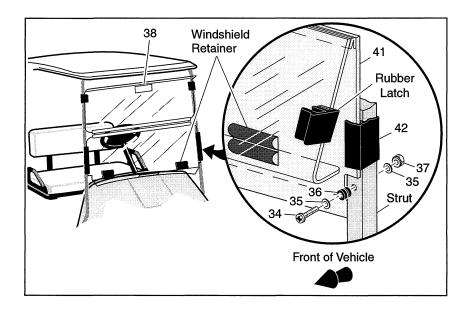


### **WEATHER PROTECTION**



### **Electric Vehicle**





#### **WEATHER PROTECTION**

ITEM	PART NO.	1 2 3 4 5 DESCRIPTION	QTY.		
1	75040-G**	SUN TOP KIT (INCLUDES ITEMS 2 -19)			
2	27069-G**	SUN TOP			
3	75045-G01	FRONT STRUT			
4	01035-G01	BOLT, 5/16 - 18 X 2 1/4" LG			
5	00905-G8	LOCK WASHER, 5/16"	4		
6	75048-G01	SPACER, 1/2"	2		
7	00570-G2	WASHER, 5/16"	6		
8	71328-G01	REAR STRUT (DRIVER SIDE)	1		
9	71328-G02	REAR STRUT (PASSENGER SIDE)	1		
10	00439-G6	BOLT, 5/16 - 18 X 1 3/4" LG	4		
11	00571-G2	WASHER, 5/16"	8		
12	17255-G1	NYLON WASHER, 5/16"	4		
13	11098-G6	LOCK NUT, 5/16 - 18	4		
14	00753-G5	SCREW, 1/4 - 20 X 2" LG (STAINLESS STEEL)	2		
15	00753-G6	BOLT, 1/4 - 20 X 2 1/4" LG (STAINLESS STEEL)	2		
16	00559-G7	WASHER, 1/4"	8		
17	75051-G01	PLASTIC SPACER	4		
18	00891-G2	LOCK NUT, 1/4 - 20	4		
19	19853-G1	END CAP, 1"			
20					
21	19528-G2	REAR VIEW MIRROR KIT (REQUIRES SUN TOP) (INCLUDES ITEMS 22 - 24)	1		
22	19496-G1	REAR VIEW MIRROR	1		
23	19502-G2	SUPPORT BRACKET	1		
24	19527-G1	SCREW, #8 - 32 X 5/8" LG (STAINLESS STEEL)			
25					
26°	75367-G01	3 SIDED SOFT ENCLOSURE KIT (REQUIRES SUN TOP) (INCLUDES ITEMS 27 - 28)	1		
27	*	ENCLOSURE	1		
28	*	VELCRO	AR		
29					



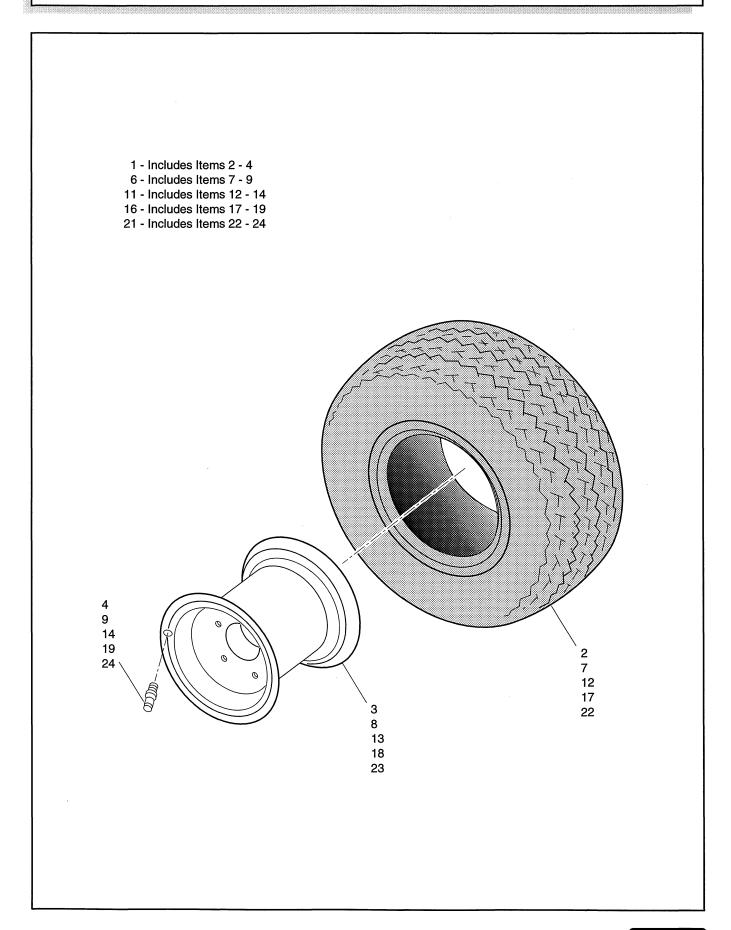
#### **WEATHER PROTECTION**


#### **Electric Vehicle**

Replacement parts for the windshield may be obtained from Eagle Parts, Inc. 1811 Wilkinson Rd. Augusta, GA 30904. Telephone (706) 729-9911 or FAX (706) 729-9955
\* Indicates a component that is not available as an individual part.


G\*\* Indicates consult Customer Service Department for additional information.

ITEM	PART NO.	1 2 3 4 5 DESCRIPTION	QTY.		
30					
31	75524-G01	WINDSHIELD KIT (FLAT) (INCLUDES ITEMS 32 - 38)			
32	EGWFX03	WINDSHIELD (FLAT) (30/70 DURAYL)			
33	EGWHC12	SASH, 26" LG			
34	EGWHS12	BOLT, 1/4 - 20 X 1 3/4' LG. (STAINLESS STEEL)			
35	EGWHW12	WASHER, 1/4" (STAINLESS STEEL)	. 4		
36	EGWHG13	RUBBER GROMMET	. 2		
37	EGWHN12	LOCK NUT, 1/4 - 20 (STAINLESS STEEL)	. 2		
38	EGWHL14	SAFETY LABEL	. 1		
39					
40	75525-G01	WINDSHIELD KIT (SPLIT) (INCLUDES ITEMS 41, 42, 34 - 38)	. 1		
41	EGWSX03	WINDSHIELD (SPLIT) (30/70 DURAYL)	. 1		
42	EGWHC10	SASH, 12" LG	. 2		
,					





6"CHROME HUBCAP 27



GOLD / SILVER SPOKE HUBCAP 28, 29



8"CHROME HUBCAP 26

ITEM	PART NO.	1 2 3 4 5 DESCRIPTION	QTY.	
1	27772-G01	WHEEL AND TIRE ASSEMBLY, LINKS (INCLUDES ITEMS 2 - 4)	AR	
2	27772-G05	CARLISLE TIRE (LINKS 18 X 8.5 - 8)		
3	15169-G1	WHEEL RIM (4 LUG)		
4	11657-G1	VALVE STEM		
5				
6	27772-G03	WHEEL AND TIRE ASSEMBLY, TURF SAVER (INCLUDES ITEMS 7 - 9)		
7	27772-G07	CARLISLE TIRE (TURF SAVER 18 X 8.5 - 8)	AR	
8	15169-G1	WHEEL RIM (4 LUG)	AR	
9	11657-G1	VALVE STEM	AR	
10				
11	27775-G01	WHEEL AND TIRE ASSEMBLY, USA TRAIL (INCLUDES ITEMS 12 - 14)	AR	
12	27775-G02	CARLISLE TIRE (USA TRAIL 6 PLY 18.5 X 8.5 - 8)	AR	
13	15169-G2	WHEEL RIM (4 LUG)	AR	
14	11657-G1	VALVE STEM	AR	
15				
16	27784-G01	WHEEL AND TIRE ASSEMBLY, USA TRAIL (INCLUDES ITEMS 17 - 19)	AR	
17	27784-G03	CARLISLE TIRE (USA TRAIL 5.70 - 8)	AR	
18	33678-G01	WHEEL RIM (4 LUG)	AR	
19	26482-G01	VALVE STEM (METAL)		
20				
21	35154-G03	WHEEL AND TIRE ASSEMBLY, FOAM FILLED USA TRAIL (INCLUDES ITEMS 22 - 24)	AR	
22	27784-G03	CARLISLE TIRE (USA TRAIL 18.5 X 5.7 - 8)	AR	
23	33678-G01	WHEEL RIM (4 LUG)	AR	
24	26482-G01	VALVE STEM (METAL)		
25		,		
26	14913-G*	8" CHROME HUBCAP (OPTIONAL)	AR	
27	16042-G*	6" CHROME HUBCAP (OPTIONAL)	AR	
28	19241-G*	GOLD SPOKE HUBCAP (OPTIONAL)	AR	
29	19241-G*	SILVER SPOKE HUBCAP (OPTIONAL)		

# **SPECIALTY PRODUCTS**

# **SPECIALTY PRODUCTS**

# SPECIALTY PRODUCTS

SPECIAL TOOLS	Part No.
BATTERY MAINTENANCE KIT	25587-G01
SEAL INSTALLATION TOOL (REAR AXLE SHAFT SEAL)	18739-G1
BATTERY SET DISCHARGER, 36 VOLT, 75 AMP	28251-G01
CURRENT INDICATOR	16489-G1
DIGITAL MULTI-METER	27481-G01
CRIMPING TOOL	27765-G01
SLIDE HAMMER (AXLE/HUB REMOVAL)	15947-G1
SLIDE HAMMER (AXLE REMOVAL ONLY)	18753-G1
PAINT	
HUNTER GREEN - TOUCH-UP PEN	28432-G02
INDUSTRIAL YELLOW - TOUCH-UP PEN	28432-G03
HUNTER GREEN - 12 OZ. AEROSOL	28140-G09
INDUSTRIAL YELLOW - 12 OZ. AEROSOL	28140-G14
PERFORMANCE PRODUCTS	
BATTERY PROTECTOR, 14 OZ AEROSOL	75500-G01
WHITE LITHIUM GREASE, 14 OZ AEROSOL	75502-G01
PENETRANT/LUBRICANT, 15 OZ AEROSOL	75503-G01
MULTI-PURPOSE CLEANER & DEGREASER, 14 OZ AEROSOL	75504-G01
MULTI-PURPOSE HAND CLEANER, 32 OZ LIQUID	75505-G01
BATTERY CLEANER, 32 OZ W/TRIGGER SPRAYER	75506-G01
BIODEGRADEABLE CLEANER, 32 OZ W/TRIGGER SPRAYER	75507-G01
MULTI-PURPOSE VALUE PACK	75508-G01
BATTERY PROTECTOR, 4 OZ AEROSOL	
<ul> <li>PENETRANT/LUBRICANT, 4 OZ AEROSOL</li> </ul>	
• WHITE LITHIUM GREASE 4 OZ AFROSOL	

• CARBURETOR & CHOKE CLEANER, 4 OZ AEROSOL

# **ACCESSORIES**

# **ACCESSORIES LIST**

### **ACCESSORIES**

#### **ACCESSORIES LIST**

#### KIT NO.

ASHTRAY KIT	75109-G02	See BODY
BALL HITCH KIT	75326-G02	See BODY
BUMPER KIT	74041-G01	See BODY
"C" HITCH KIT	75327-G02	See BODY
CHROME HUB CAP 8"	14913-G*	See WHEELS & TIRES
CHROME HUB CAP 6"	16042-G*	See WHEELS & TIRES
DEFROSTER/COOLING FAN	74248-G01	See CAB & ACCESSORIES
DOME LIGHT	20495-G2	See CAB & ACCESSORIES
DOOR SET	74241-G0*	See CAB & ACCESSORIES
DOOR SET (VINYL)	74242-G01	See CAB & ACCESSORIES
ELECTRIC DUMP KIT	74052-G04	See TRUCKBED
GLOVE BOX DOOR	75459-G01	See BODY
HEATER	22559-G2	
HOUR METER KIT	75113-G02	See ELECTRICAL SYSTEM
INSIDE MIRROR	27924-G01	See WEATHER PROTECTION
INSTRUMENT/SWITCH PANEL	74250-G01	See CAB & ACCESSORIES
REAR VIEW MIRROR KIT	19528-G2	See WEATHER PROTECTION
SIDE MIRROR KIT	75400-G01	See WEATHER PROTECTION
SOFT ENCLOSURE	75367-G01	See WEATHER PROTECTION
STEEL CAB, W/O DOORS	74240-G0*	See CAB & ACCESSORIES
STROBE LIGHT	74245-G01	See CAB & ACCESSORIES
SUN TOP KIT	75040-G0*	See WEATHER PROTECTION
TURN SIGNAL KIT	75107-G02	See ELECTRICAL SYSTEM
GOLD SPOKE WHEEL COVERS	19241-G*	See WHEELS & TIRES
SILVER SPOKE WHEEL COVERS	19241-G*	See WHEELS & TIRES
WINDSHIELD KIT	75524-G01	See WEATHER PROTECTION
SPLIT WINDSHIELD KIT	75525-G01	See WEATHER PROTECTION
WINDSHIELD WIPER	74244-G01	See CAB & ACCESSORIES
WORK LIGHTS		
WORK LIGHT BAR WITH LIGHTS	71323-G04	See ELECTRICAL SYSTEM
WORK LIGHT BAR WITH STROBE	71323-G05	See ELECTRICAL SYSTEM
WORK LIGHT BAR WITH LIGHTS AND STROBE	71323-G06	See ELECTRICAL SYSTEM



a TEXTRON Company

E-Z-GO Division of Textron Inc.

P.O. Box 388 Augusta, Georgia USA 30903-0388

Inside USA Phone: 1-800-227-7029, FAX: 1-800-752-6175

Outside USA Phone: 010-1-706-798-4311, FAX: 010-1-706-771-4601

Copyrighted Material
This manual may not be reproduced in whole or
in part without the express permission of
E-Z-GO Division of Textron Inc.
Technical Communications Department