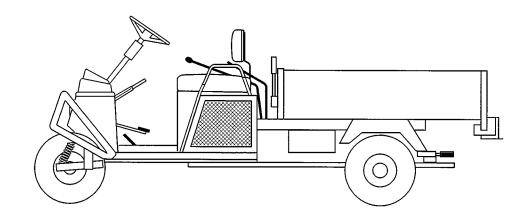




SERVICE PARTS MANUAL





GASOLINE POWERED HEAVY DUTY TRUCK

MANUAL: 28281-G01

MODEL YEAR: 1996 - 1998

ISSUED: 03/96 REVISED: 10/97

SERVICE PARTS MANUAL

GASOLINE POWERED HEAVY DUTY TRUCK

TRUCKS



CUSTOMER SERVICE DEPARTMENT PHONE 1-800-227-7029 FAX 1-800-752-6175

E-Z-GO DIVISION OF TEXTRON, INC., P.O.BOX 388, AUGUSTA, GEORGIA 30903-0388, 1-800-241-5855



LIMITED WARRANTY

TO OBTAIN A COPY OF THE LIMITED WARRANTY THAT IS APPLICABLE TO THE VEHICLE, CALL OR WRITE THE LOCAL DISTRIBUTOR, BRANCH OR E-Z-GO WARRANTY DEPARTMENT WITH VEHICLE SERIAL NUMBER AND MANUFACTURE CODE.

THE USE OF NON E-Z-GO PARTS MAY VOID THE WARRANTY.

TAMPERING WITH OR ADJUSTING OF GOVERNOR TO PERMIT THE VEHICLE TO OPERATE AT ABOVE FACTORY SETTINGS (24 MPH) WILL VOID YOUR VEHICLE WARRANTY.

GENERAL INDEX

LIMITED WARRANTY	ii
HOW TO USE THE E-Z-GO SERVICE PARTS MANUAL	vi
SPECIAL TOOLS LISTING	Appendix-A
ACCESSORIES LISTING	Appendix-B
Illustration	Page No.
ACCELERATOR LINKAGE	
Accelerator Pedal	A-1
Accelerator Shaft Assembly	A-1
AIR CLEANER	B-1
ALTERNATOR	C-1
BODY AND ASSOCIATED PARTS	
Bumpers/Guard	D-1
Lower Hitch	D-2
Decals	D-2
Floorboard	D-3
BRAKES	
Master Cylinder	E-1
Service Brake Pedal	
Parking Brake	E-3
CLUTCH	F-1
ELECTRICAL	
Main Wire Harness	G-1
Turn Signals	G-2
• Dash	G-3
• Horn	G-3
Dash Wire Harness	G-4
Speedometer	G-5
Headlights	G-5
• Battery	G-6



GENERAL INDEX

ENGINE	
Carburetor	H-1
Spark Plugs	H-1
EXHAUST	
• Muffler	J-1
Spark Arrestor	J-1
FUEL SYSTEM	
Fuel Tank	K-1
Fuel Pump	K-1
Fuel Filter	K-1
PTO	
Tachometer	L-1
REAR AXLE	M-1
SEAT FRAME	
Choke	N-1
Hand Hold Assembly	N-1
SEATING	P-1
SHIFTER AND LINKAGE	Q-1
SPEED CONTROL	R-1
STARTER	S-1
STEERING	T-1
SUSPENSION, FRONT	
• Front Fork	U-1
Shock Absorber	
Axle and Hub Assembly	U-1
SUSPENSION, REAR	
Inner Frame	V-1
Transmission Support	V-1
Stabilizer Bar	V-2
Leaf Springs	V-2
Shock Absorber	V-2
TRANSMISSION	W-1

GENERAL INDEX



HOW TO USE THE E-Z-GO SERVICE PARTS MANUAL

This manual contains optional items that may not be applicable to every vehicle.

This manual is divided into several sections:

- GENERAL INFORMATION
- ILLUSTRATED PARTS BREAKDOWN FOR THE GASOLINE POWERED HEAVY DUTY TRUCKS
- SPECIAL TOOLS LISTING
- ACCESSORIES LISTING

The first section, GENERAL INFORMATION, contains the following information:

- WARRANTY INFORMATION
- GENERAL INDEX
- HOW TO USE THE E-Z-GO SERVICE PARTS MANUAL

The second section, ILLUSTRATED PARTS BREAKDOWN (IPB) FOR THE GASOLINE POWERED HEAVY DUTY TRUCKS, contains illustrations and parts lists for all systems of the vehicle.

The third section, SPECIAL TOOLS, contains a listing of E-Z-GO special tools that may be purchased from the company to aid in the servicing of the vehicle.

The forth section, ACCESSORIES LISTING, contains a listing of available accessories that may be purched from the Service Parts Department.

USE OF THE MANUAL

To use this manual, consult the GENERAL INDEX to locate the information or illustration required.

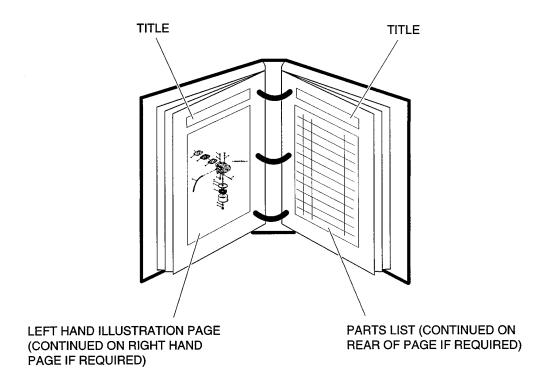
Introduction of some revisions varies due to supply of components; therefore, it is possible that various combinations of components may be found that are not directly reflected by each illustration. Consult the illustration that best suits your situation and then contact the Service Parts Department. It is important that the serial number of your vehicle and its model number be supplied to Service Parts when ordering any replacement components.

Locate the serial number plate (see Model Details located in the IPB section of this manual for its location) and note the complete vehicle serial number and manufacture code shown on the plate.

All relevant systems are listed in the General Index and has an alphabetical prefix. The illustration always appears first and is followed by its related parts list.



HOW TO USE THE E-Z-GO SERVICE PARTS MANUAL



1. WHEN THE PART NUMBER IS NOT KNOWN

- Determine the function and application of the part required. Turn to the General Index and select the most appropriate title.
- Turn to the page number indicated and locate the desired part on the illustration.
- From the illustration, obtain the item number assigned to the desired part. Refer to the accompanying description for specific information regarding the part.

2. IF YOU KNOW THE PART NUMBER

• Locate the part number or description in the appropriate column on the parts list page.

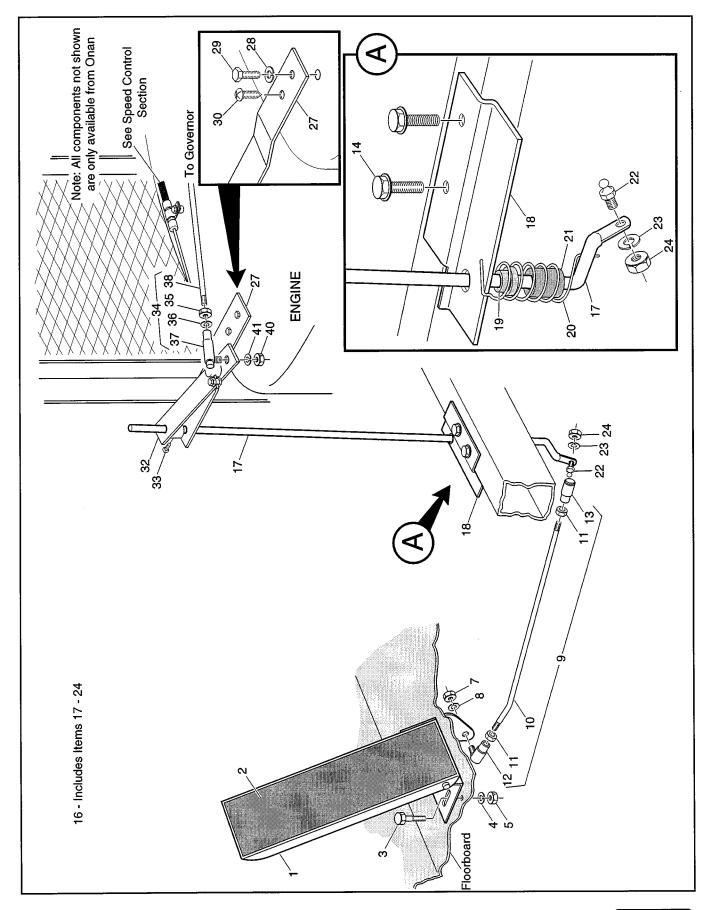
NOTE: It is suggested that you confirm that the part selected is correct by verifying it with the pictorial representation on the illustrated page.

Should an asterisk (*) appear in the part number column on the parts list page, read upwards until a part number is found. The part number is the *lowest* assembly sold by E-Z-GO and the asterisk (*) indicates that the part depicted is not available for sale by E-Z-GO.

NOTE: Descriptions are *indented* under the assembly that they are used on. That assembly is, in turn listed under the assembly that it is used on. This process is repeated until the highest *final assembly* is reached.

NOTES

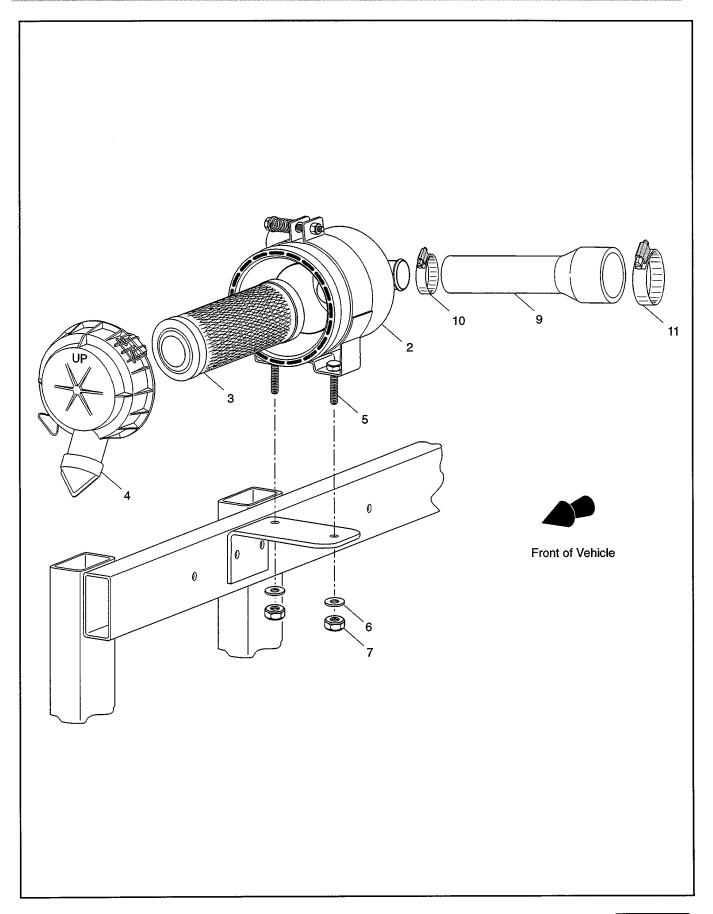
Notes:	
	_
	_
	_
	_
	_
	_



ITEM	PART NO.	1 2 3 4 5 DESCRIPTION	QTY.
1	21528-G1	ACCELERATOR PEDAL	. 1
2	21531-G1	ABRASIVE STRIP	1
3	00240-G8	BOLT, 1/4 - 20 X 1" LG	2
4	00565-G7	LOCK WASHER, 1/4"	2
5	00532-G1	NUT, 1/4 - 20	2
6			
7	00532-G4	NUT, 5/16 - 24	. 1
8	00565-G8	WASHER, LOCK, 5/16	1
9	11110-G1	ROD ASSEMBLY (INCLUDES ITEMS 10 - 13)	. 1
10	11109-G1	ACCELERATOR LINKAGE ROD	. 1
11	00544-G4	NUT, 5/16 - 24	. 2
12	10089-G3	BALL JOINT (COMPLETE)	. 1
13	14444-G3	BALL JOINT SOCKET	. 1
14	71102-G02	BOLT, 1/4 - 20 X 7/8" LG	. 2
15			
16	21116-G1	ACCELERATOR SHAFT ASSEMBLY (INCLUDES ITEMS 17 - 24)	. 1
17	21117-G1	ACCELERATOR SHAFT	1
18	21118-G1	ACCELERATOR SHAFT BRACKET	1
19	21119-G1	BEARING	1
20	21120-G1	ACCELERATOR SPRING	. 1
21	21122-G1	SPACER	. 1
22	15944-G3	BALL JOINT	. 1
23	00565-G8	WASHER, 5/16"	. 1
24	00532-G4	NUT, 5/16 - 24	. 1
25			
26			
27	27887-G01	ACCELERATOR ROD SUPPORT BRACKET	. 1
28	00664-G7	LOCK WASHER, 1/4"	. 1
29	00414-G4	BOLT, 1/4 - 20 X 1/2" LG	. 1
30	00106-G6	SELF-TAPPING SCREW, #12 - 24 X 3/4" LG	. 1

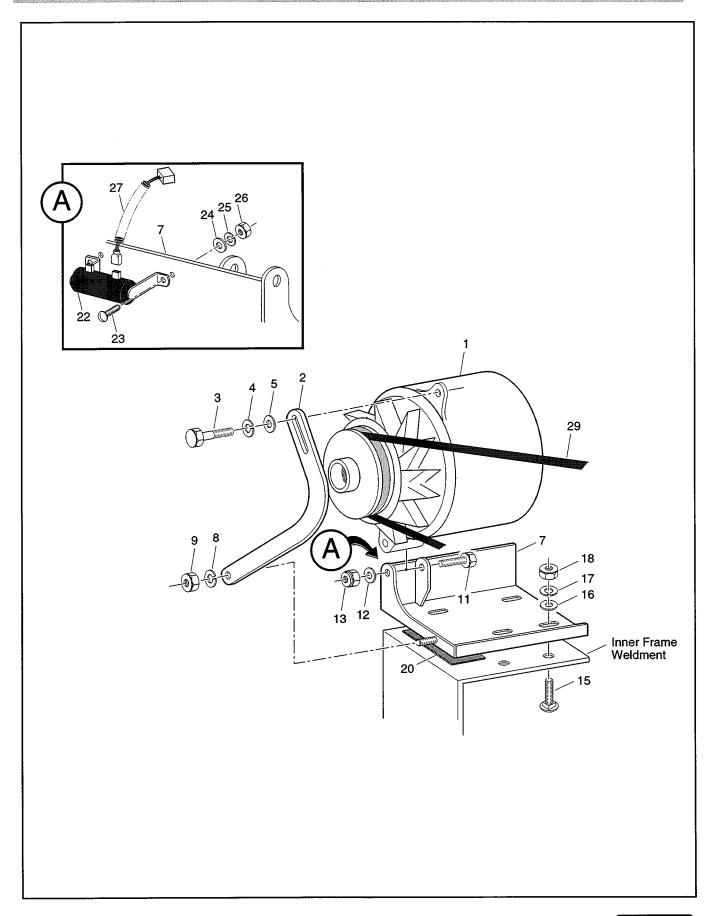
ITEM	PART NO.	1 2 3 4 5 DESCRIPTION	QTY
31			
32	27081-G01	ACCELERATOR SHAFT ARM	1
33	00491-G4	SETSCREW, 1/4 - 20 X 1/2" LG	1
34	27079-G01	ADJUSTING ROD ASSEMBLY (INCLUDES ITEMS 35 - 38)	1
35	00526-G4	NUT, #10 - 32	2
36	00567-G5	LOCK WASHER, #10	2
37	10089-G1	BALL JOINT (COMPLETE)	2
38	27078-G01	ADJUSTING ROD	1
39			
40	00526-G4	NUT, #10 - 32	1
41	00565-G5	LOCK WASHER, #10	1





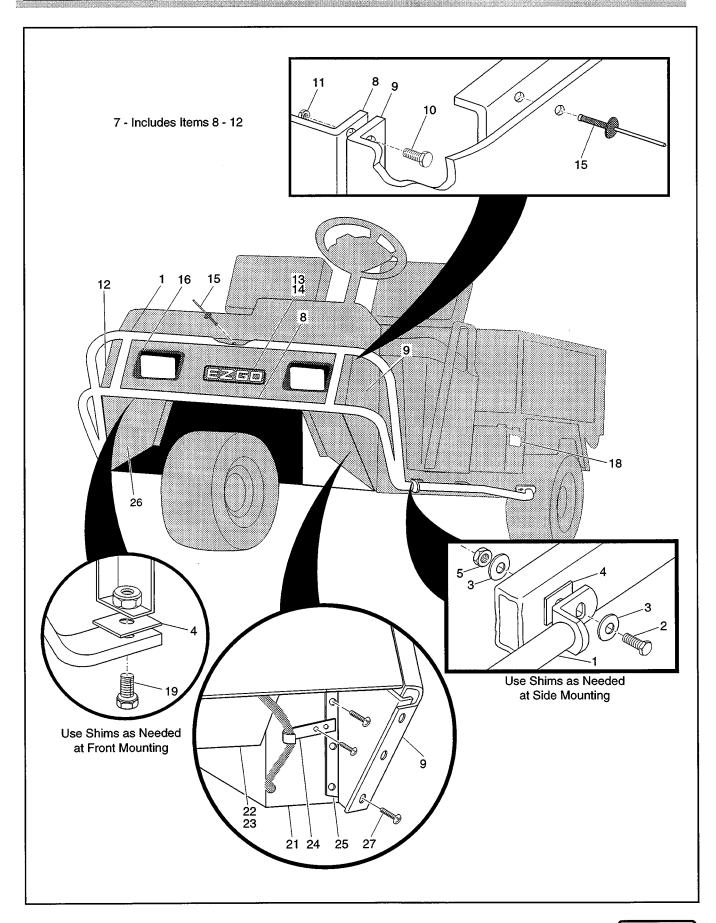
AIR CLEANER

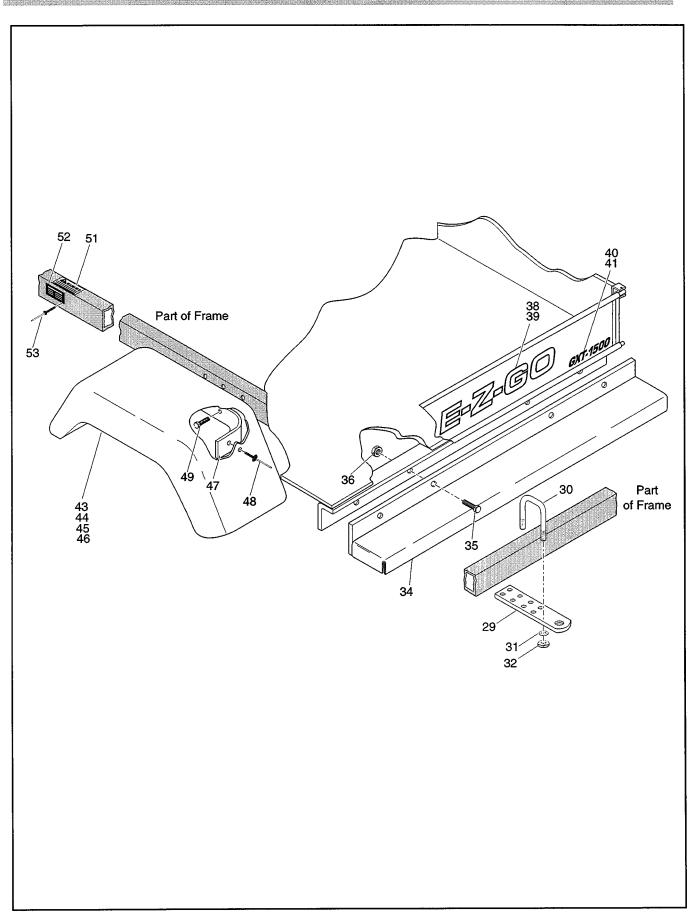
ITEM	PART NO.	1 2 3 4 5 DESCRIPTION	QTY.
1	28461-G01	AIR CLEANER ASSEMBLY (INCLUDES ITEMS 2 - 4)	1
2	28460-G01	CANISTER	1
3	28463-G01	ELEMENT	1
4	28462-G01	DUST UNLOADER	1
5	00438-G5	BOLT, 5/16 - 18 X 5/8" LG	2
6	00559-G8	WASHER, 5/16"	2
7	00532-G3	NUT, 5/16 - 18	2
8			
9	28466-G01	HOSE	1
10	11391-G1	CLAMP	1
11	11391-G2	CLAMP	1

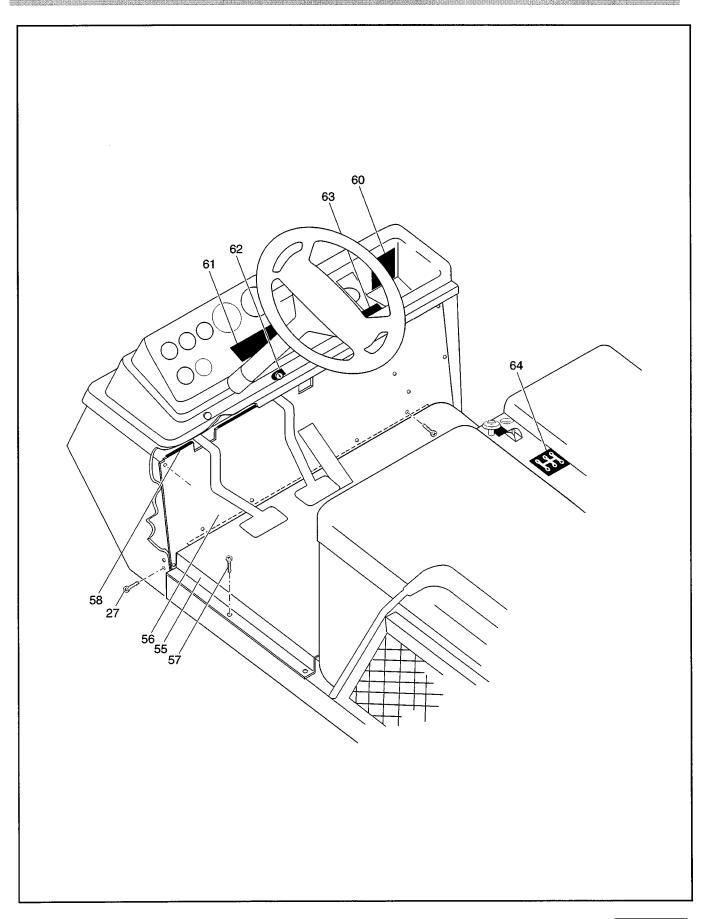


ALTERNATOR

ITEM	PART NO.	1 2 3 4 5 DESCRIPTION	QTY.
1	27929-G01	ALTERNATOR	. 1
2	24575-G1	ALTERNATOR ADJUSTING ARM	. 1
3	00438-G6	BOLT, 5/16 - 18 X 3/4" LG	. 1
4	00565-G8	LOCK WASHER, 5/16"	. 1
5	00559-G8	WASHER, 5/16"	. 1
6			
7	20032-G1	ALTERNATOR BRACKET	. 1
8	00565-G8	LOCK WASHER, 5/16"	. 1
9	00532-G3	NUT, 5/16 - 18	. 1
10			
11	00428-G8	BOLT, 3/8 - 16 X 3" LG	1
12	00560-G1	WASHER, 3/8"	. 1
13	11098-G4	LOCK NUT, 3/8 - 16	. 1
14			
15	21486-G1	CARRIAGE BOLT, 3/8 - 16 X 1" LG	4
16	00560-G1	WASHER, 3/8"	. 4
17	00566-G1	LOCK WASHER, 3/8"	. 4
18	00532-G5	NUT, 3/8 - 16	. 4
19			
20	23093-G1	NOISE SUPPRESSOR STRIP (SOLD IN YARD INCREMENTS)	A/R
21			
22	20045-G1	RESISTOR	1
23	00150-G3	SCREW, #10 - 24 X 3/8" LG	. 2
24	00559-G5	WASHER, #10	2
25	00565-G5	LOCK WASHER, #10	. 2
26	00526-G3	NUT, #10 - 24	. 2
27	20044-G1	WIRE	1
28	:		
29	24310-G1	ALTERNATOR BELT	. 1







ITEM	PART NO.	1 2 3 4 5 DESCRIPTION	QTY.
1	20524-G1	FRONT BUMPER	. 1
2	00665-G3	BOLT, STAINLESS STEEL, 3/8 - 16 X 2 1/2" LG	. 6
3	00653-G1	WASHER, 3/8"	. 6
4	12025-G1	SHIM PLATE	. AR
5	11027-G5	LOCK NUT, 3/8 - 16	. 6
6		 	
7	27812-G02	HEADLIGHT PANEL ASSEMBLY (INCLUDES ITEMS 8 - 12)	1
8	27822-G02	HEADLIGHT PANEL	. 1
9	27821-G02	COWL PANEL (DRIVER SIDE)	. 1
10	00228-G4	BOLT, #10 - 24 X 1/2" LG	8
11	11027-G3	NUT, 10 - 24	. 8
12	27821-G01	COWL PANEL (PASSENGER SIDE)	. 1
13	12064-G3	PUSHNUT, 3/16"	. 3
14	19817-G1	E-Z-GO NAMEPLATE	1
15	14601-G5	RIVET, 3/16" x 13/32" LG	. 5
16	22281-G2	TRIM	. 2
17			
18	26159-G01	DANGER DECAL	1
19	13437-G4	BOLT, 3/8 - 16 x 1" LG	. 2
20			
21	27814-G01	CHASE PANEL	. 1
22	20304-G1	DUST SEAL EXTRUSION	1
23	20304-G2	DUST SEAL EXTRUSION	1
24	12103-G1	CABLE CLIP BAR	1
25	27813-G02	WHEEL WELL PANEL (DRIVER SIDE)	1
26	27813-G01	WHEEL WELL PANEL (PASSENGER SIDE)	1
27	00106-G6	SCREW, #12 - 24 X 3/4" LG	24
28			
29	26170-G01	HITCH BAR	1
30	26160-G01	"U" BOLT	2

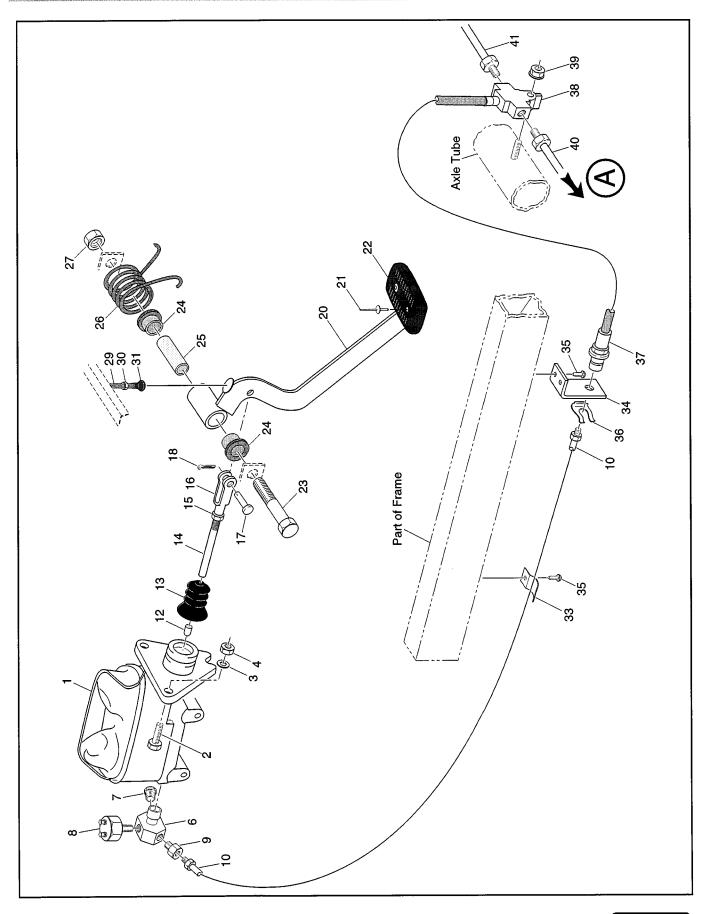


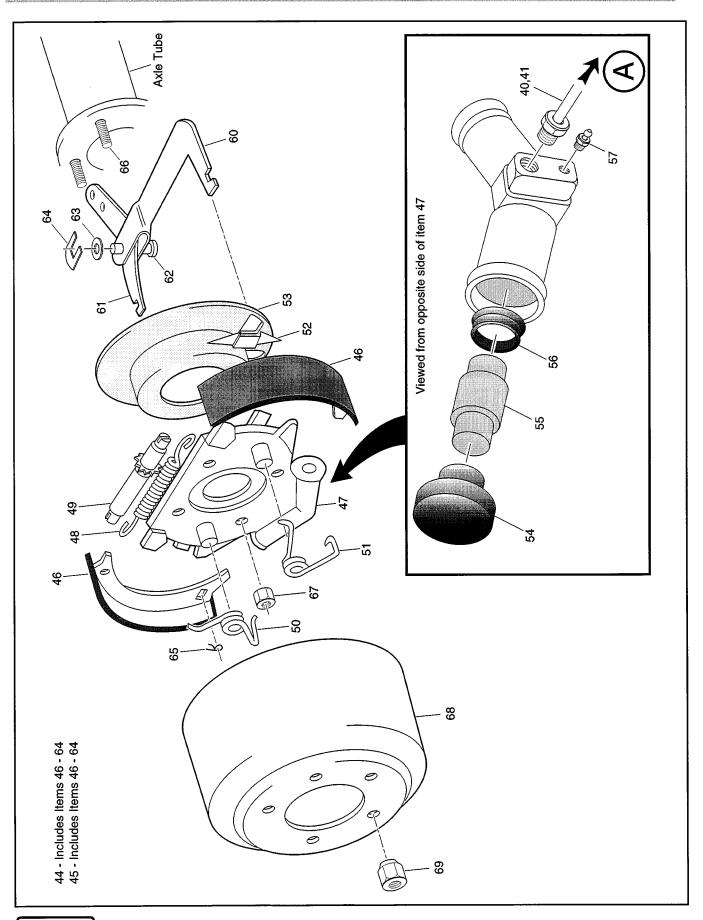
THE USE OF NON UL PARTS WILL VOID ANY UL LISTING.

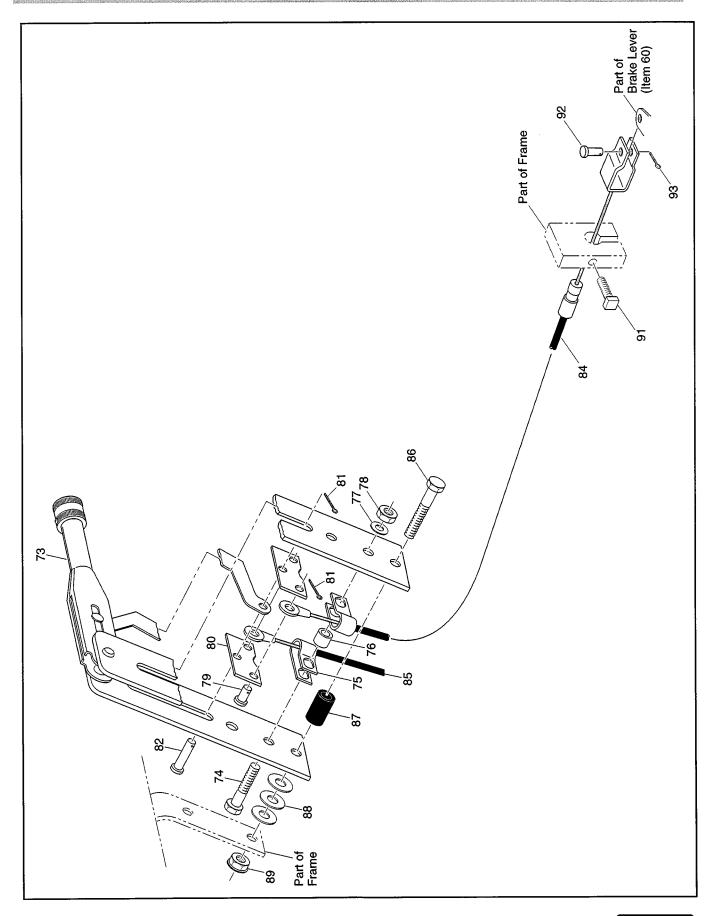
ITEM	PART NO.	1 2 3 4 5 DESCRIPTION	QTY.
31	00566-G1	LOCK WASHER, 3/8"	4
32	00532-G5	NUT, 3/8 - 16	4
33			
34	27440-G01	REAR BUMPER	1
35	00438-G8	BOLT, 5/16 - 18 X 1" LG	4
36	11027-G1	LOCK NUT, 5/16 - 18	4
37			
38	19818-G1	E-Z-GO DECAL (WHITE - GXT MODELS ONLY)	1
39	19818-G2	E-Z-GO DECAL (BLACK - GXI MODELS ONLY)	1
40	21844-G1	DECAL (WHITE - GXT MODELS ONLY)	1
41	21846-G1	DECAL (BLACK - GXI MODELS ONLY)	1
42			
43	27596-G01	METAL FENDER, DRIVER SIDE	1
44	27596-G02	METAL FENDER, PASSENGER SIDE	1
45	25954-G01	FENDER (DRIVER SIDE)	1
46	25954-G02	FENDER (PASSENGER SIDE)	1
47	21523-G1	BRACE	2
48	15058-G2	RIVET, 3/16" X 23/32" LG	4
49	00965-G03	BOLT, 1/4 X 20 X 1" LG	6
50			
51	26158-G01	HEAT WARNING DECAL	. 1
52	*	STAMPED NAMEPLATE	. 1
53	10570-G9	RIVET, 1/8" X 11/32" LG	. 4
54			
55	26142-G01	FLOORBOARD	. 1
56	26112-G01	FLOORBOARD PANEL (UPPER)	. 1
57	00106-G6	SCREW, #12 - 24 X 3/4" LG	. 17
58	22280-G1	TRIM	. 1
59			
60	21561-G1	OPERATING INSTRUCTIONS DECAL	. 1

ITEM	PART NO.		QTY.
61	21566-G1	CAUTION DECAL	1
62	21551-G1	IGNITION SWITCH DECAL	1
63	21602-G1	LOAD CAPACITY DECAL	1
			1









ITEM	PART NO.	1 2 3 4 5 DESCRIPTION	QTY.
1	24810-G2	MASTER CYLINDER	. 1
2	00427-G2	BOLT, 3/8 - 16 X 1 1/4" LG	. 2
3	00560-G1	WASHER, 3/8"	. 2
4	11098-G4	LOCK NUT, 3/8 - 16	. 2
5			
6	26469-G01	BRANCH TEE (MALE)	1
7	21503-G1	PIPE PLUG	1
8	21510-G1	STOPLIGHT SWITCH	1
9	21505-G1	NIPPLE (MALE)	1
10	21104-G1	BRAKE LINE TUBING (COMPLETE WITH NUTS)	1
11			
12	21509-G2	SPACER	1
13	32768-G1	MASTER CYLINDER BOOT	1
14	26465-G01	PUSH ROD	. 1
15	00532-G6	NUT, 3/8 - 24	. 1
16	21508-G1	CLEVIS YOKE	1
17	14443-G3	CLEVIS PIN, 5/16" X 1 1/8"	. 1
18	10387-G3	COTTER PIN, 3/32" X 3/4"	. 1
19			
20	26466-G01	BRAKE PEDAL	1
21	14269-G1	RIVET, 3/16"	. 2
22	11039-G1	PEDAL COVER PAD	1
23	00429-G4	BOLT, 3/8 - 16 X 3 1/2" LG	1
24	11079-G1	NYLON BUSHING	. 2
25	26448-G01	BUSHING	. 1
26	26446-G01	PEDAL RETURN SPRING	1
27	11098-G5	NUT, 3/8 - 16	1
28			
29	21545-G1	PEDAL ADJUSTMENT ROD	. 1
30	00544-G5	NUT, 3/8 - 16	. 1

BRAKES

ITEM	PART NO.	1 2 3 4 5 DESCRIPTION	QTY.				
31	21501-G2	RUBBER CAP	1				
32							
33	11227-G1	TUBING CLAMP					
34	11332-G2	TUBE FASTENER BRACKET	1				
35	00106-G6	SCREW, #12 - 24 X 3/4" LG	7				
36	11456-G1	CLIP	1				
37	11090-G1	FLEXIBLE HOSE	1				
38	21103-G1	FRAME TEE	1				
39	00556-G3	LOCK NUT, 5/16 - 18	1				
40	21104-G3	BRAKE LINE TUBING (SHORT - COMPLETE WITH NUTS)	1				
41	21104-G4	BRAKE LINE TUBING (LONG - COMPLETE WITH NUTS)	1				
42							
43							
44	27291-G01	BRAKE ASSEMBLY (DRIVER SIDE) (INCLUDES ITEMS 46 - 64)	1				
45	27291-G02	BRAKE ASSEMBLY (PASSENGER SIDE) (INCLUDES ITEMS 46 - 64)	1				
46	27290-G01	BRAKE SHOES (SET OF 2)	1				
47	21086-G1	TORQUE SPIDER	1				
48	13466-G1	SPRING	1				
49	21097-G1	ADJUSTER	1				
50	13465-G2	SPRING (GREEN)	1				
51	13465-G1	SPRING (RED)	1				
52	21096-G1	SHOE HOLD DOWN	2				
53	21908-G1	DUST SHIELD	1				
54	21088-G1	HYDRAULIC CUP	2				
55	21087-G1	WHEEL CYLINDER PISTON	2				
56	21089-G1	SEAL	2				
57	21094-G1	BLEEDER VALVE	1				
58							
59	*	PARKING BRAKE LEVER ASSEMBLY (INCLUDES ITEMS 60 - 64)	1				
60	13460-G1	CURVED LEVER	1				

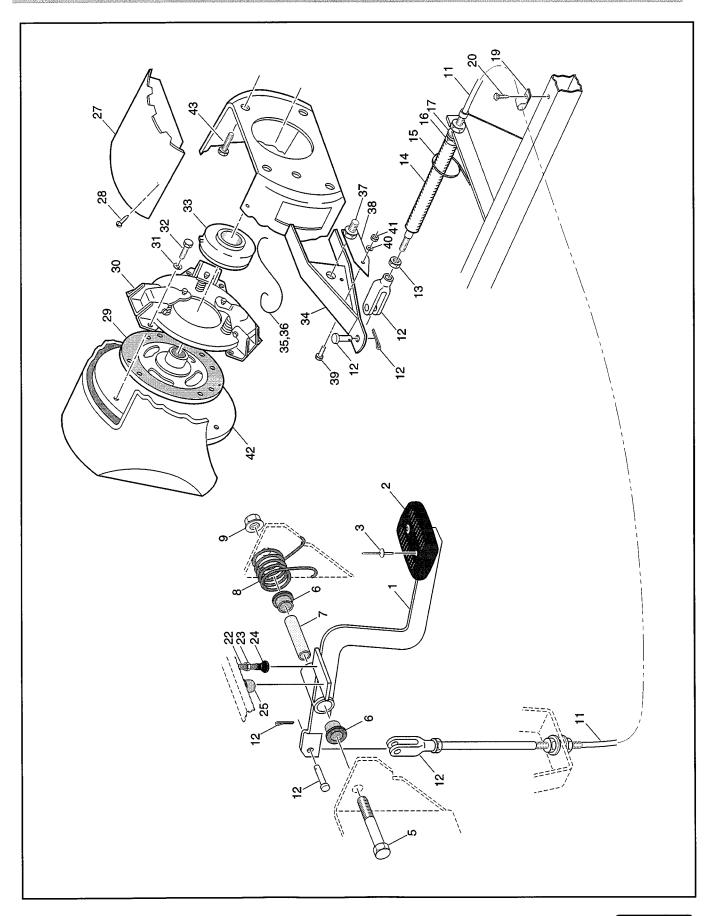
ITEM	PART NO.	1 2 3 4 5 DESCRIPTION	QTY.				
61	22604-G1	STRAIGHT LEVER	. 2				
62	13462-G1	CLEVIS PIN					
63	13463-G1	SPRING WASHER					
64	13464-G1	RETAINER					
65	13468-G1	CLIP	. 2				
66	14195-G1	BOLT	. 8				
67	21562-G1	NUT, 5/16 - 24	. 8				
68	17953-G1	BRAKE DRUM (REAR)	. 2				
69	14723-G3	LUG NUT, 7/16-20	. 10				
70	28066-G02	MASTER CYLINDER REPAIR KIT (NOT SHOWN)	AR				
71							
72							
73	27331-G01	PARKING BRAKE LEVER (INCLUDES ITEMS 74 - 82)	. 1				
74	00439-G4	BOLT, 5/16 - 18 X 2" LG	. 1				
75	21880-G1	CABLE CLAMP	. 2				
76	21878-G2	SPACER					
77	00571-G8	WASHER, 5/16"	. 1				
78	00544-G3	NUT, 5/16 - 18	. 1				
79	17651-G3	CLEVIS PIN, 5/16" X 5/8"	. 2				
80	27595-G01	CONNECTING LINK	. 2				
81	10387-G9	COTTER PIN, 1/8" X 1 1/4"	3				
82	17651-G4	CLEVIS PIN, 5/16" X 1 3/8"					
83							
84	21870-G1	BRAKE CABLE (DRIVER SIDE)	. 1				
85	21870-G2	BRAKE CABLE (PASSENGER SIDE)					
86	00439-G4	BOLT, 5/16 - 18 X 1 1/2" LG	. 2				
87	20586-G1	SPACER					
88	00559-G8	WASHER, 5/16"					
89	11027-G1	LOCK NUT, 5/16 - 18					
90							

BRAKES

PART NO.	1 2 3 4 5 DESCRIPTION	QTY		
00491-G4	SETSCREW, 1/4 - 20 X 1/2" LG			
10386-G3	CLEVIS PIN, 5/16" X 15/16"	2		
10387-G3	COTTER PIN, 3/32" X 3/4"	2		
	00491-G4 10386-G3	00491-G4 SETSCREW, 1/4 - 20 X 1/2" LG		

BRAKES





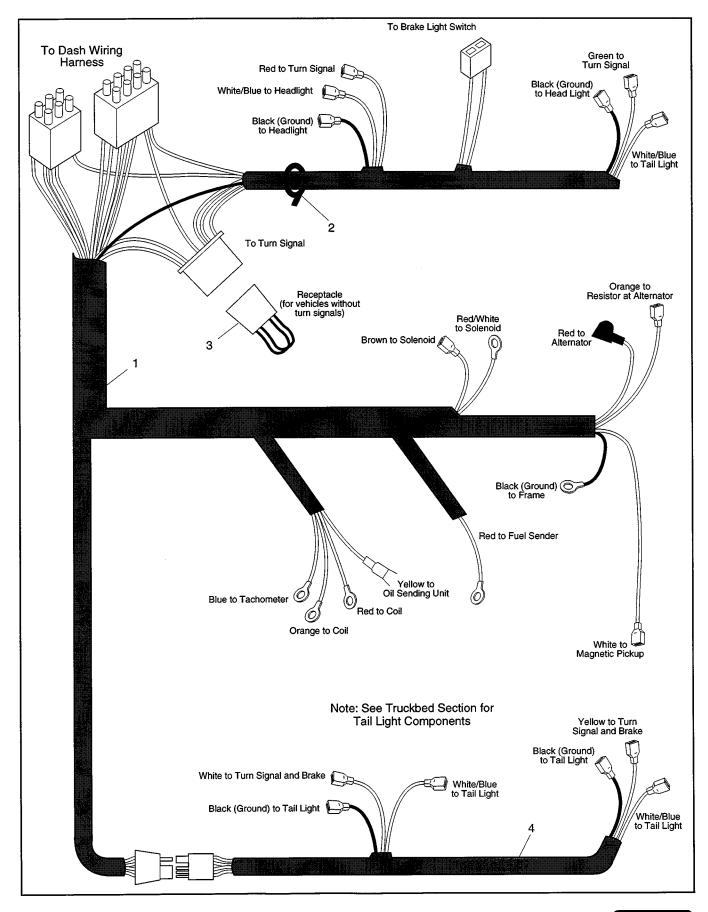
ITEM	PART NO.	1 2 3 4 5 DESCRIPTION	QTY.			
1	26466-G02	CLUTCH PEDAL	. 1			
2	11039-G1	PEDAL COVER PAD				
3	14269-G1	RIVET, 3/16"				
4						
5	00428-G6	BOLT, 3/8 - 16 X 2 3/4" LG	. 1			
6	11079-G1	NYLON BUSHING	2			
7	26448-G01	BUSHING	. 1			
8	26446-G01	PEDAL RETURN SPRING	. 1			
9	11098-G5	LOCK NUT, 3/8 - 16	. 1			
10						
11	21511-G1	CLUTCH CABLE	. 1			
12	21512-G1	CLEVIS, YOKE AND PINS	. 2			
13	00532-G2	NUT, 1/4 - 28				
14	22450-G1	CABLE BELLOWS				
15	17618-G1	NYLON CLAMP	. 1			
16	00545-G6	NUT, 5/8 - 18	. 1			
17	00595-G5	WASHER, 5/8"	. 1			
18						
19	11845-G2	CABLE CLAMP	. 3			
20	00106-G6	SCREW, #12 - 24 X 3/4" LG				
21						
22	21545-G1	PEDAL ADJUSTMENT ROD	1			
23	00544-G5	NUT, 3/8 - 16				
24	21501-G2	RUBBER CAP	. 1			
25	26210-G01	NEUTRAL SWITCH				
26						
27	21827-G1	CLUTCH HOUSING COVER	1			
28	00106-G6	SCREW, #12 - 24 X 3/4" LG				
29	21140-G1	DISC CLUTCH				
30	21139-G1	PRESSURE PLATE	1			

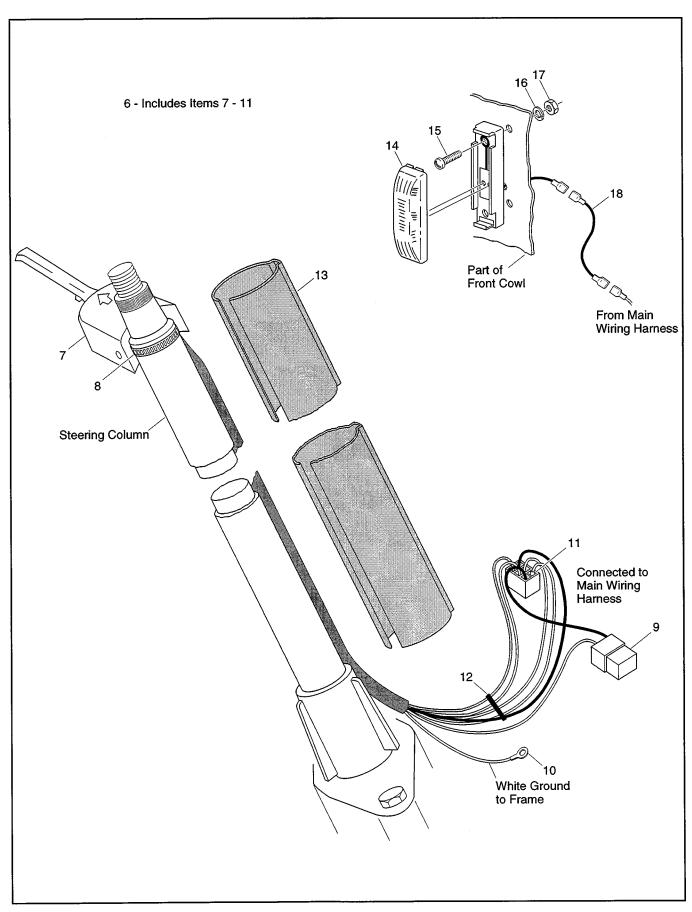
CLUTCH

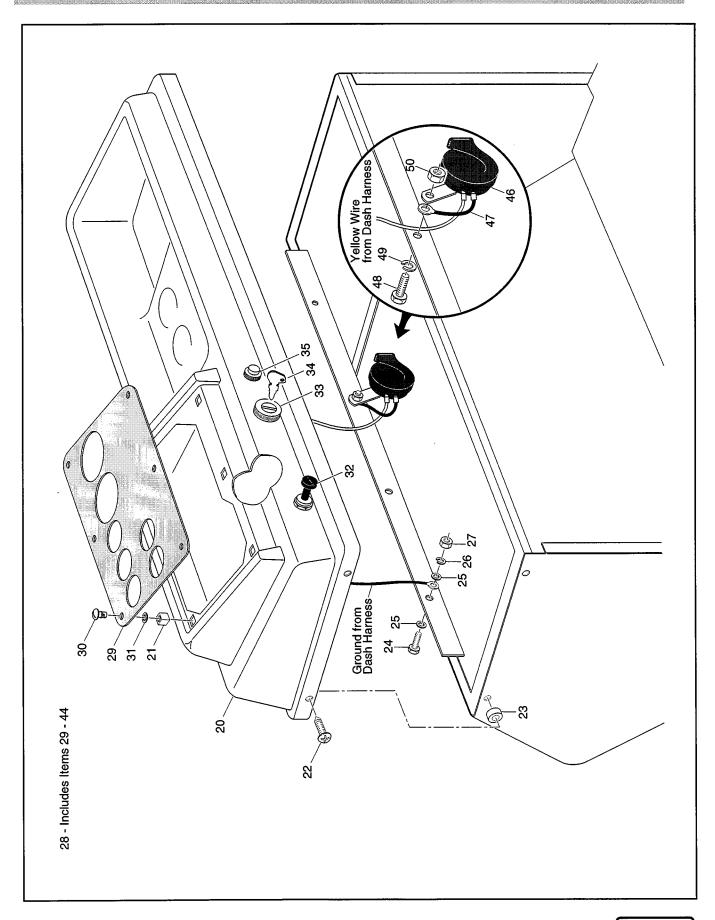
ITEM	PART NO.	1 2 3 4 5 DESCRIPTION	QTY.				
31	00565-G8	LOCK WASHER, 5/16"	6				
32	00438-G6	BOLT, 5/16 - 18 X 3/4" LG.	6				
33	21150-G1	THROW OUT BEARING	1 1				
34	21831-G1	THROW OUT FORK					
35	21149-G1	THROW OUT SPRING (DRIVER SIDE)	1 1				
36	21149-G2	THROW OUT SPRING (PASSENGER SIDE)	1				
37	22063-G1	PIVOT FORK BALL JOINT	1				
38	22065-G1	BALL JOINT RETAINER	1				
39	00414-G6	BOLT, 1/4 - 20 X 3/4" LG	. 1				
40	00567-G7	LOCK WASHER, 1/4"	. 1				
41	00532-G1	NUT, 1/4 - 20	. 1				
42	23891-G1	FLYWHEEL	. 1				
43	22193-G1	BOLT, FLANGED, M10 X 1.5" LG	4				

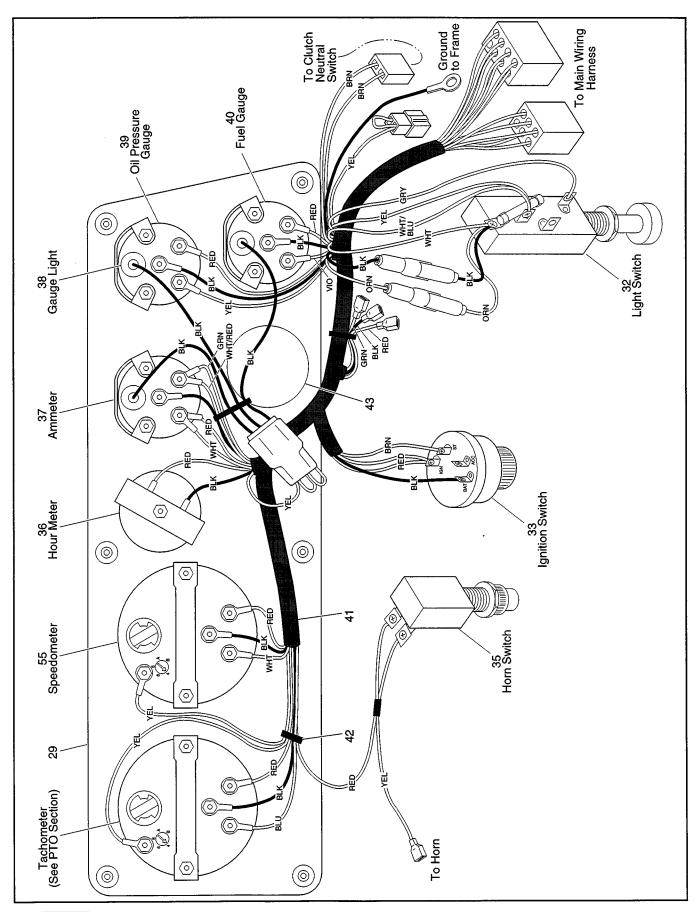
			T		u
L	L	u		C.	П

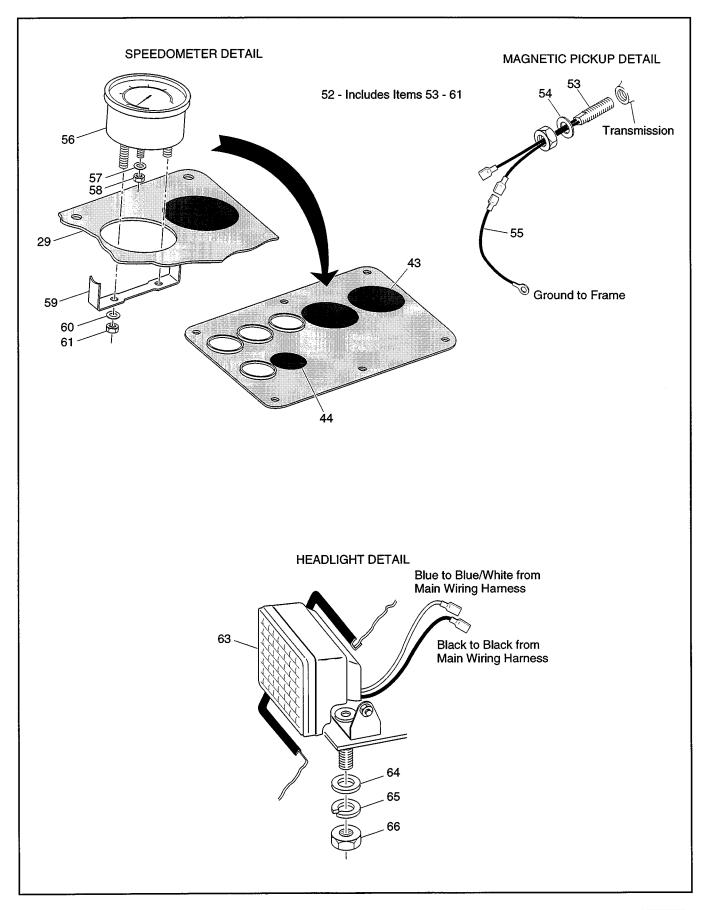


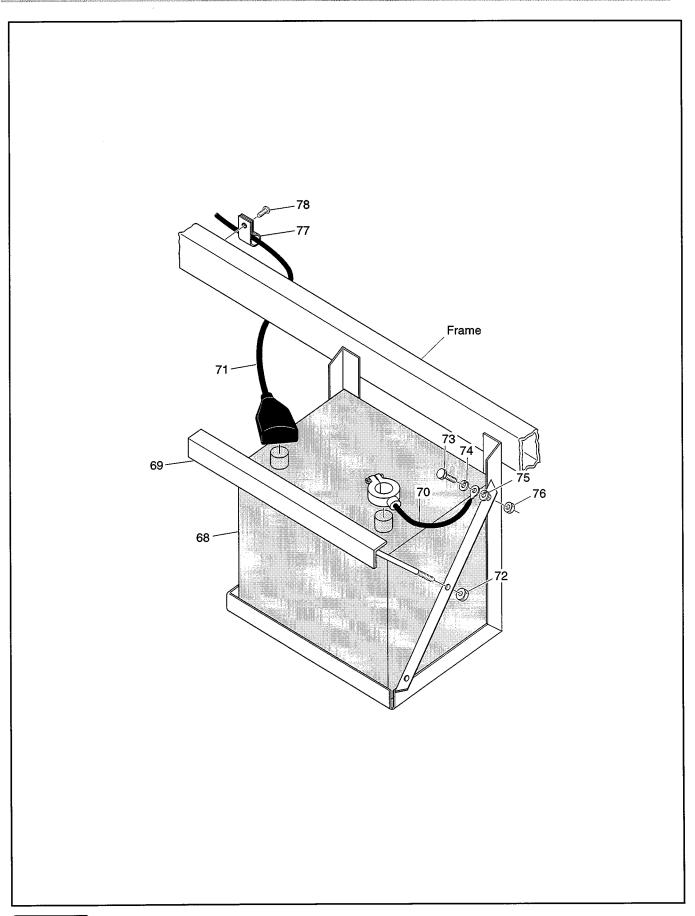










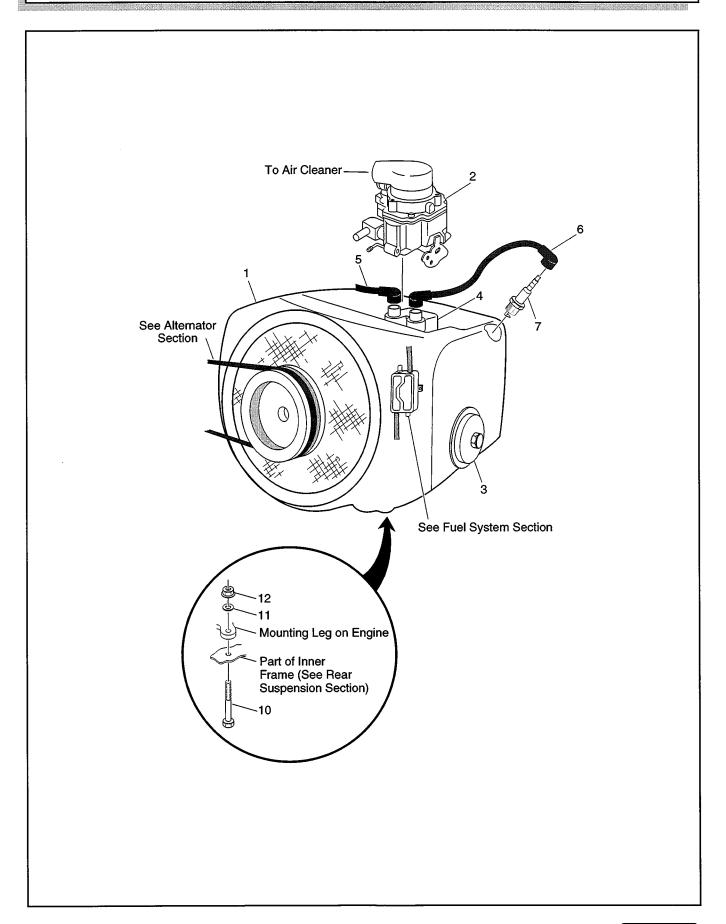


ITEM	PART NO.	1 2 3 4 5 DESCRIPTION	QTY.
1	27405-G01	MAIN WIRE HARNESS	1
2	17618-G1	NYLON CLAMP	4
3	*	RECEPTACLE (USED ON VEHICLES WITHOUT TURN SIGNALS)	1
4	27403-G01	TAIL LIGHT WIRING HARNESS	1
5			
6	21635-G2	TURN SIGNAL ASSEMBLY (INCLUDES ITEMS 7 - 11)	1
7	17751-G1	SWITCH	1
8	11391-G5	CLAMP	1
9	21640-G1	FLASHER	1
10	11343-G2	RING TERMINAL	1
11	14363-G1	TAB TERMINAL	6
12	17618-G1	NYLON CLAMP	3
13	20965-G4	STEERING COLUMN COVER (ON VEHICLES WITH TURN SIGNALS)	1
14	21636-G1	LAMP ASSEMBLY (COMPLETE)	2
15	00671-G6	SCREW, #10 - 24 X 3/4" LG	4
16	00565-G5	LOCK WASHER, #10	4
17	00526-G3	NUT, #10 - 24	4
18	24066-G1	WIRE (BLACK #16)	2
19			
20	26197-G01	DASH	1
21	26096-G01	RECEPTACLE	6
22	00106-G6	SCREW, #12 - 24 X 3/4" LG	4
23	20932-G1	RUBBER WASHER	4
24	00414-G8	BOLT, 1/4 - 20 X 1" LG	1
25	00559-G7	WASHER, 1/4"	2
26	00565-G7	LOCK WASHER, 1/4"	1
27	00532-G1	NUT, 1/4-20	. 1
28	26124-G02	INSTRUMENT PANEL ASSEMBLY (INCLUDES ITEMS 29 - 44)	. 1
29	26113-G01	INSTRUMENT PANEL	. 1
30	26098-G01	STUD, 1/4 TURN	. 6

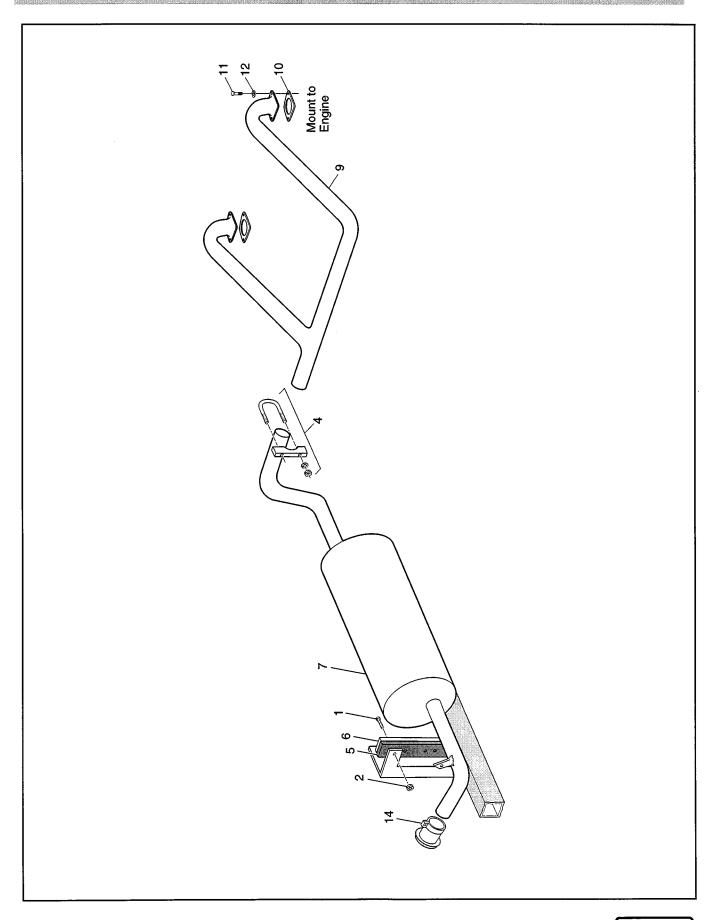
ITEM	PART NO.	1 2 3 4 5 DESCRIPTION	QTY.
31	26097-G01	RETAINER, 1/4 TURN	. 6
32	21564-G1	LIGHT SWITCH	. 1
33	21563-G1	IGNITION SWITCH (INCLUDES ITEM 34)	. 1
34	13942-G1	IGNITION KEY	. 1
35	26100-G01	HORN SWITCH	. 1
36	21573-G1	HOUR METER	1
37	20836-G1	AMMETER	1
38	21235-G1	GAUGE LIGHT	. з
39	22270-G1	OIL PRESSURE GAUGE	. 1
40	21553-G1	FUEL GAUGE	. 1
41	26126-G01	DASH WIRE HARNESS	. 1
42	17618-G1	NYLON CLAMP	. 3
43	30392-G2	PLUG (ONLY ON VEHICLES WITHOUT OPTIONAL TACHOMETER AND SPEEDOMETER	. 2
44	30392-G1	PLUG	2
45			
46	32860-G1	HORN	1
47	23942-G1	WIRE (BLACK 18 GA.)	1
48	00414-G6	BOLT, 1/4 - 20 X 3/4" LG	1
49	00565-G7	LOCK WASHER, 1/4"	. 1
50	00532-G1	NUT, 1/4 - 20	1
51			
52	22319-G1	SPEEDOMETER KIT (INCLUDES ITEMS 53 - 61)	1
53	22292-G1	MAGNETIC PICKUP	1
54	00761-G1	WASHER, NYLON 1.22 X .879 X .61	. 1
55	17319-G2	WIRE (BLACK)	. 1
56	21962-G1	SPEEDOMETER (INCLUDES ITEMS 57 - 61)	. 1
57	00567-G3	LOCK WASHER, #6	4
58	00527-G5	NUT, #6 - 32	. 4
59	22743-G1	CLAMP BRACKET	. 1

ITEM	PART NO.	1 2 3 4 5 DESCRIPTION	QTY.
60	00594-G4	LOCK WASHER, #8	2
61	00526-G1	NUT, #8 - 32	2
62			
63	20209-G2	HEADLIGHT	2
64	00560-G3	WASHER, 1/2"	2
65	00566-G3	LOCK WASHER, 1/2"	2
66	00533-G1	NUT, 1/2 - 13	2
67			
68	24775-G3	BATTERY, 12V	1
69	28064-G01	BATTERY HOLDOWN	1
70	21515-G1	NEGATIVE BATTERY CABLE	1
71	21516-G2	POSITIVE BATTERY CABLE (WITH PROTECTOR BOOT)	1
72	11098-G9	LOCK NUT, 5/16 - 24	2
73	00438-G6	BOLT, 5/16 - 18 X 3/4" LG	2
74	00565-G8	LOCK WASHER, 5/16"	1
75	00567-G8	LOCK WASHER, 5/16"	1
76	00532-G3	NUT, 5/16 - 18	1
77	11845-G2	INSULATED CABLE CLAMP	1
78	00106-G6	SCREW, #12 - 24 X 3/4" LG	1

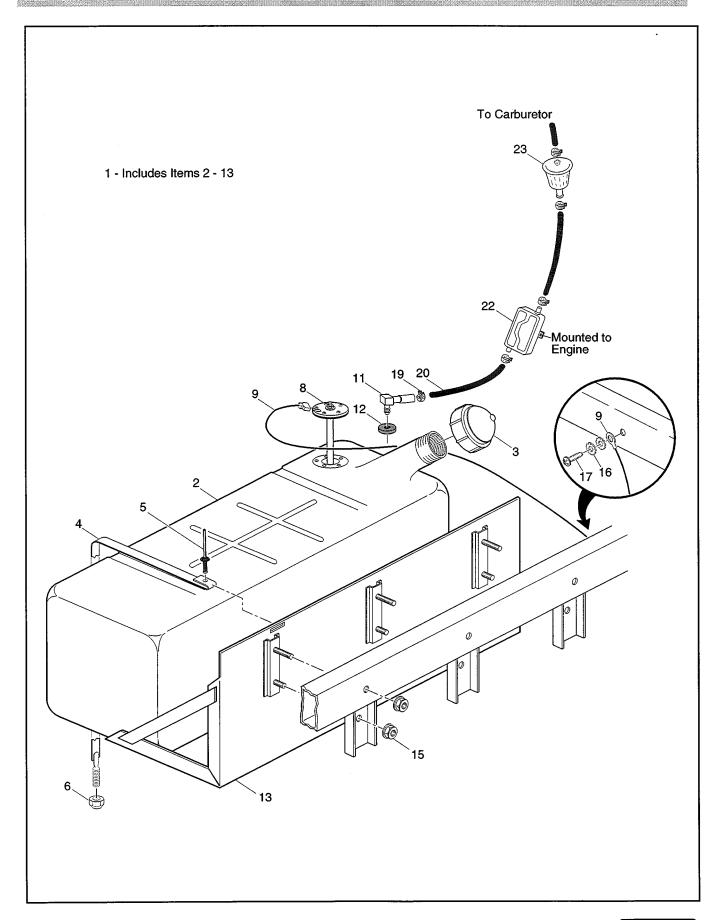




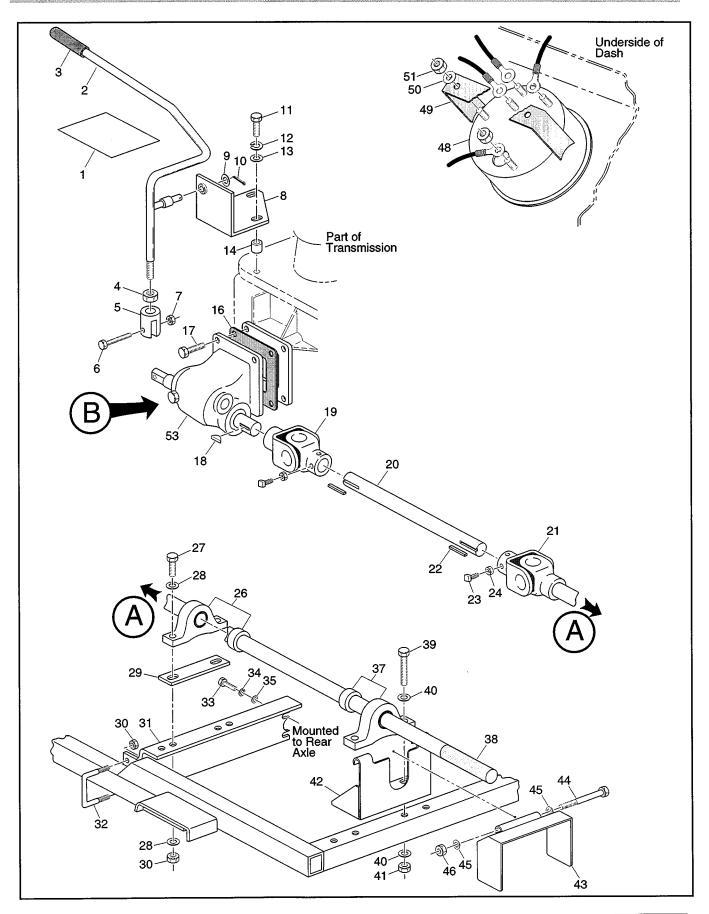
ITEM	PART NO.	1 2 3 4 5 DESCRIPTION	QTY.
1	23890-G2	ENGINE (20 HP ONAN)	. 1
2	28133-G01	CARBURETOR WITH GASKET	. 1
3	24812-G1	OIL FILTER	. 1
4	24816-G1	COIL	. 1
5	24824-G1	SPARK PLUG CABLE (18.5" LG.)	. 1
6	24825-G1	SPARK PLUG CABLE (9" LG.)	. 1
7	27869-G01	SPARK PLUG (CHAMPION RS17YX)	. 2
8			
9			
10	00427-G6	BOLT, 3/8 - 16 X 1 3/4" LG.	. 4
11	00560-G1	WASHER, 3/8"	4
12	11098-G4	LOCK NUT, 3/8 - 16	4
į			
	,		

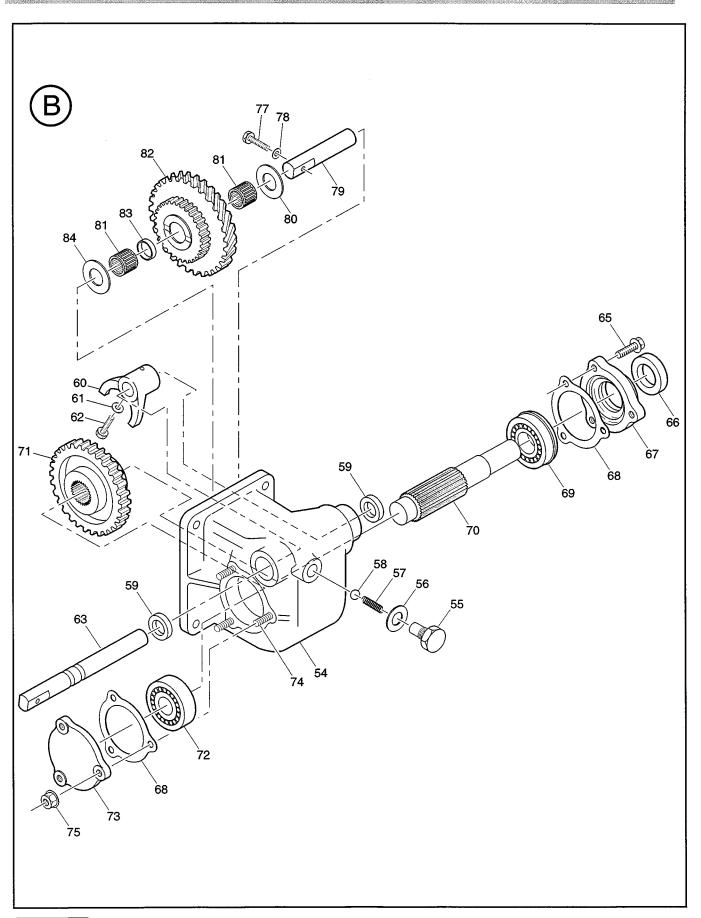


ITEM	PART NO.	1 2 3 4 5 DESCRIPTION	QTY.
1	00438-G8	BOLT, 5/16 - 18 X 1" LG.	. 2
2	11027-G1	LOCK NUT, 5/16 - 18	2
3			
4	21480-G1	MUFFLER CLAMP	1
5	21482-G1	RUBBER HANGER	. 1
6	24695-G2	MUFFLER SHIM	. 2
7	24801-G2	EXHAUST MUFFLER	. 1
8			
9	22003-G1	EXHAUST MANIFOLD	. 1
10	21107-G1	GASKET	. 2
11	21114-G1	SCREW, 5/16 - 18	. 4
12	00565-G8	LOCK WASHER, 5/16"	. 4
13			
14	20334-G2	SPARK ARRESTOR KIT	. 1



ITEM	PART NO.	1 2 3 4 5 DESCRIPTION	QTY.
1	20036-G1	FUEL TANK ASSEMBLY (INCLUDES ITEMS 2 - 13)	. 1
2	19716-G1	FUEL TANK	. 1
3	20039-G1	CAP	. 1
4	18302-G3	STRAP	. 2
5	14601-G5	RIVET, 3/8"	. 2
6	14390-G4	NUT, 1/4 - 20	. 2
7			
8	20048-G1	FUEL LEVEL SENDER	. 1
9	16754-G1	WIRE (BLACK 18 GA.)	. 1
10			
11	27210-G02	SIPHON TUBE	. 1
12	26060-G01	BUSHING	. 1
13	20037-G1	SUPPORT PAN	1
14			
15	11027-G1	NUT, 5/16 - 18	. 6
16	00567-G7	WASHER, 1/4"	. 2
17	00965-G01	SCREW, 1/4 - 20 X 3/4" LG	, 1
18			
19	18292-G1	CLAMP	6
20	17470-G1	BULK TUBING	. 1
21			
22	21591-G1	FUEL PUMP	. 1
23	12902-G1	FUEL FILTER	1
:			





ITEM	PART NO.	1 2 3 4 5 DESCRIPTION	QTY.
1	22036-G1	LABEL	1
2	22071-G1	LEVER	1
3	21164-G1	LEVER CAP	1
4	00545-G2	NUT, 1/2 - 20	1
5	22066-G1	PTO CLEVIS	1
6	12547-G8	BOLT, 6 MM X 1 X 35 MM LG	1
7	00765-G1	LOCK NUT, 6 MM	1
8	22027-G1	BRACKET	1
9	00560-G3	WASHER, 1/2"	1
10	10387-G4	COTTER PIN, 1/8" X 1" LG	1
11	12547-G5	BOLT, M6 X 1 X 40 MM LG	2
12	00565-G7	LOCK WASHER, 1/4"	2
13	00559-G7	WASHER, 1/4"	2
14	22205-G1	PIVOT SPACER	2
15			
16	22160-G1	GASKET	1
17	22161-G1	FLANGED BOLT	4
18	00757-G2	WOODRUFF KEY	1
19	21227-G3	FRONT UNIVERSAL JOINT	1
20	26525-G01	FRONT SHAFT	1
21	21227-G4	REAR UNIVERSAL JOINT	1
22	21228-G1	SQUARE KEY, 3/16" X 1 1/2" LG	3
23	00495-G8	SETSCREW, 3/8 - 16 X 1" LG	8
24	00544-G5	NUT, 3/8 - 16	8
25			
26	23109-G1	PILLOW BLOCK, 3/4"	1
27	00427-G4	BOLT, 3/8 - 16 X 1 1/2" LG	2
28	00560-G1	WASHER, 3/8"	4
29	27201-G01	SHIM	1
30	11098-G5	LOCK NUT, 3/8 - 16	4

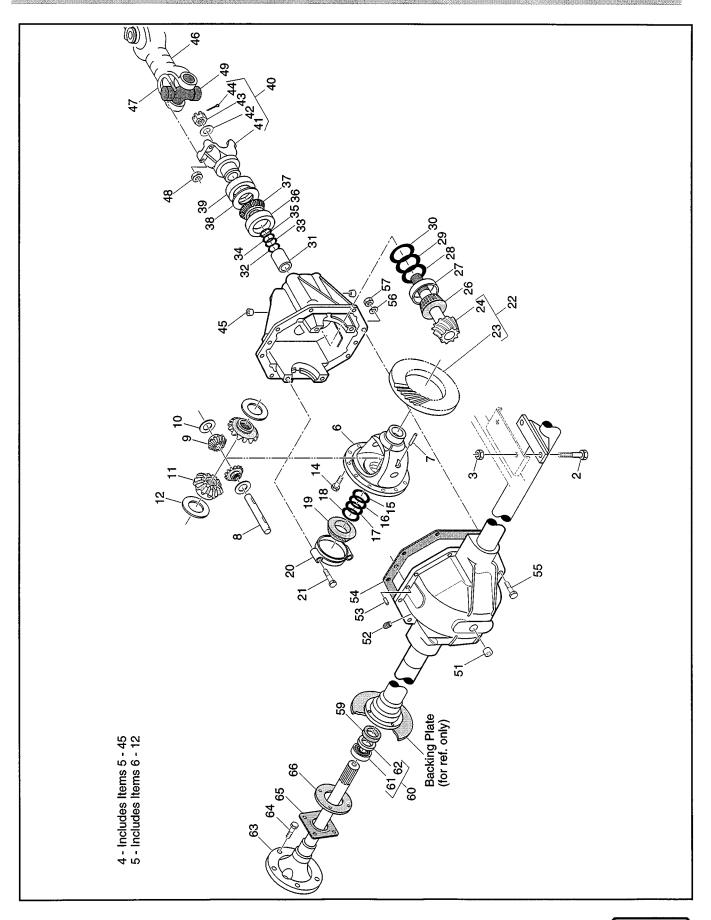
ITEM	PART NO.	1 2 3 4 5 DESCRIPTION	QTY.
31	26139-G01	MOUNTING BRACKET	. 1
32	23171-G1	"U" BOLT, 3/8 - 16	. 1
33	00426-G8	SCREW, 3/8 - 16 X 1" LG	. 2
34	00566-G1	LOCK WASHER, 3/8"	. 2
35	00560-G1	WASHER, 3/8"	. 2
36			
37	25431-G1	PILLOW BLOCK, 1"	. 1
38	26140-G01	REAR SHAFT	. 1
39	00429-G2	BOLT, 3/8 - 16 X 3 1/4" LG	. 2
40	00560-G1	WASHER, 3/8"	. 4
41	11098-G5	LOCK NUT, 3/8 - 16	. 2
42	27088-G01	BRACKET	1
43	27087-G02	COVER	. 1
44	00990-G06	BOLT, 3/8 - 16 X 7 3/4" LG	. 1
45	00560-G1	WASHER, 3/8"	2
46	11098-G5	LOCK NUT, 3/8 - 16	1
47			
48	21963-G1	TACHOMETER	, 1
49	*	BRACKET	, 1
50	*	LOCK WASHER	2
51	*	NUT	. 6
52			
53	22271-G1	PTO UNIT (COMPLETE) (INCLUDES ITEMS 54 - 84)	. 1
54	*	CASE	. 1
55	22178-G1	CAP	, 1
56	22177-G1	GASKET	. 1
57	22176-G1	SPRING	. 1
58	22175-G1	BALL	. 1
59	22156-G1	OIL SEAL	. 2
60	22141-G1	SHIFT FORK	. 1

PTO

ITEM	PART NO.	1 2 3 4 5 DESCRIPTION Q	QTY.
61	22157-G1	SPRING WASHER	1
62	22158-G1	SET BOLT	1
63	22155-G1	SHIFT ROD	1
64			
65	22147-G1	FLANGED BOLT	3
66	22148-G1	OIL SEAL	1
67	22139-G1	BEARING COVER	1
68	22146-G1	GASKET	2
69	22145-G1	BALL BEARING	1
70	22143-G1	OUTPUT SHAFT	1
71	22142-G1	PTO GEAR	1
72	22149-G1	BALL BEARING	1
73	22140-G1	FRONT COVER	1
74	22201-G1	STUD	3
75	22198-G1	FLANGED NUT	3
76			
77	22158-G1	SET BOLT	1
78	22157-G1	SPRING WASHER	1
79	22151-G1	IDLER SHAFT	1
80	22154-G1	THRUST WASHER	1
81	22153-G1	NEEDLE BEARING	2
82	22144-G1	IDLE GEAR	1
83	22152-G1	COLLAR	1
84	22241-G1	THRUST WASHER	1

	PTO





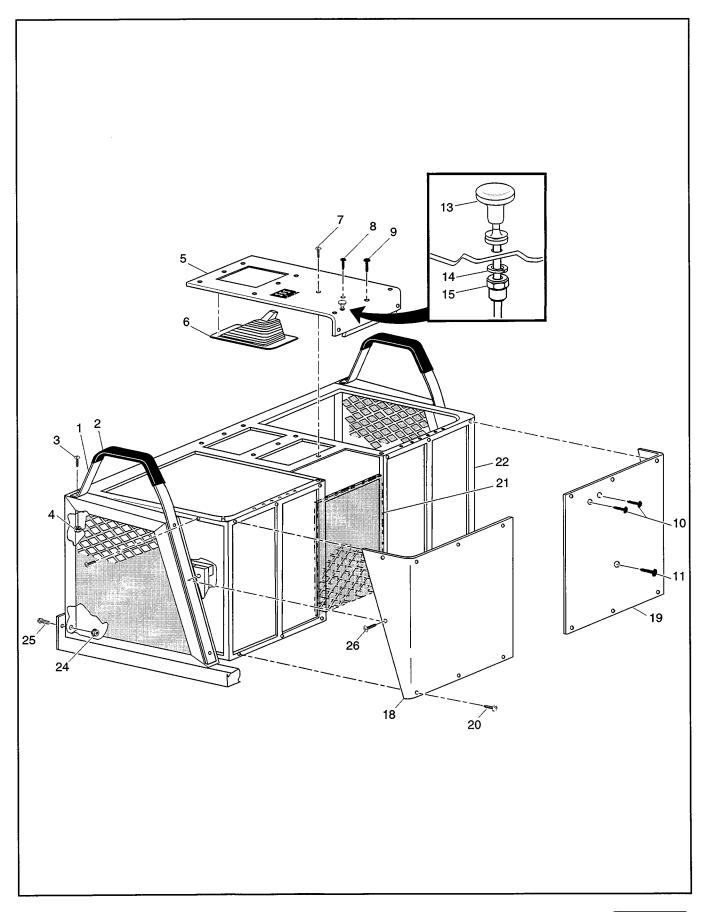
ITEM	PART NO.	1 2 3 4 5 DESCRIPTION	QTY.
1	27288-G02	REAR AXLE (COMPLETE WITH BRAKES - SEE SECTION E FOR BRAKE COMPONENTS)	. 1
2	00469-G4	BOLT, 7/16 - 20 X 1 1/2" LG	. 4
3	00734-G3	LOCK NUT, 7/16 - 20	. 4
4	*	CARRIER ASSEMBLY (INCLUDES ITEMS 5 - 45)	. 1
5	13900-G1	DIFFERENTIAL CASE ASSEMBLY (INCLUDES ITEMS 6 - 12)	. 1
6	13871-G1	DIFFERENTIAL CASE	. 1
7	13870-G1	LOCK PIN	. 1
8	13876-G1	SHAFT	. 1
9	13873-G1	DIFFERENTIAL BEVEL PINION MATE	. 2
10	13872-G1	THRUST WASHER	. 2
11	13874-G1	DIFFERENTIAL BEVEL SIDE GEAR	. 2
12	13875-G1	THRUST WASHER	2
13			
14	50528-G1	SCREW	. 10
15	13881-G1	SHIM (.003)	A/R
16	13882-G1	SHIM (.005)	. A/R
17	13943-G1	SHIM (.010)	. A/R
18	13883-G1	SHIM (.030)	. A/R
19	13880-G1	BEARING CONE	. 2
20	13879-G1	BEARING CUP	. 2
21	13878-G1	BOLT	. 4
22	22528-G1	PINION AND RING GEAR ASSEMBLY (INCLUDES ITEMS 23 AND 24)	. 1
23	*	HYPOID DRIVE GEAR	1
24	*	HYPOID DRIVE PINION	1
25			
26	13867-G1	BEARING CONE	. 1
27	13866-G1	BEARING CUP	1
28	13863-G1	SHIM (.003)	A/R
29	13864-G1	SHIM (.005)	. A/R

REAR AXLE

THE USE OF NON U.L. PARTS WILL VOID ANY U.L. LISTING. When ordering parts, please specify the model and serial number of the product. * Indicates a component that is not available as an individual part. G** Indicates consult Customer Service Department for additional information.

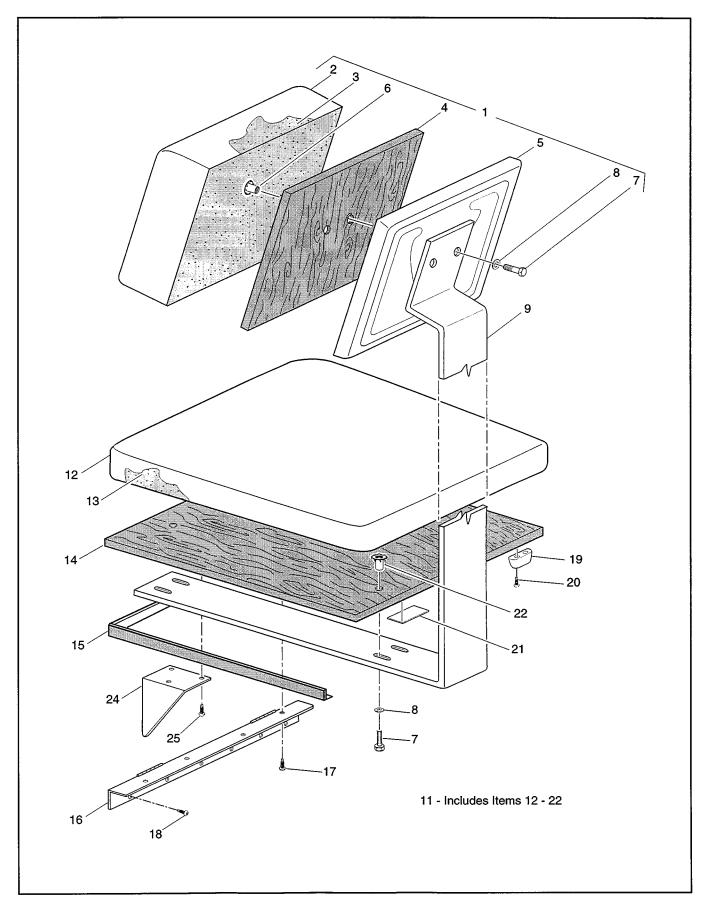
ITEM	PART NO.	1 2 3 4 5 DESCRIPTION	QTY.
30	13865-G1	SHIM (.010)	A/R
31	13860-G1	SPACER	1
32	13859-G1	SHIM (.030)	A/R
33	13858-G1	SHIM (.010)	A/R
34	13857-G1	SHIM (.005)	A/R
35	13856-G1	SHIM (.003)	A/R
36	13855-G1	BEARING CUP	1
37	13854-G1	BEARING CONE	1
38	13853-G1	WASHER	1
39	13852-G1	PINION OIL SEAL	1
40	*	YOKE, WASHER AND NUT (INCLUDES ITEMS 41 - 44)	1
41	13851-G1	YOKE	1
42	15487-G1	WASHER	1
43	13848-G1	NUT	1
44	10387-G1	COTTER PIN, 1/8" X 1 1/2" LG	1
45	13861-G1	PIPE PLUG	2
46	21960-G1	DRIVE SHAFT ASSEMBLY	1
47	21167-G1	"U" BOLT, 5/16 - 24	4
48	11098-G9	LOCK NUT, 5/16-24	4
49	22612-G1	DRIVE SHAFT REPAIR KIT (UNIVERSAL)	2
50			,
51	13889-G1	PIPE PLUG	1
52	13962-G1	VENT TUBE	1
53	13887-G1	DOWEL PIN	2
54	13885-G1	HOUSING GASKET	1
55	00445-G2	BOLT, 5/16-24 X 1 1/2" LG	8
56	00567-G8	LOCK WASHER, 5/16"	8
57	00529-G4	NUT, 5/16-24	8
58			
59	14585-G1	INNER OIL SEAL	2

ITEM	PART NO.	1 2 3 4 5 DESCRIPTION	QTY.
60	*	BEARING AND RETAINER KIT (INCLUDES ITEMS 61 - 62)	. 1
61	13084-G1	WHEEL BEARING	. 1
62	14584-G1	RETAINER RING	. 1
63	13970-G1	AXLE SHAFT ASSEMBLY (INCLUDES WHEEL BOLT)	1
64	13896-G1	WHEEL BOLT	. 10
65	21559-G1	WIPER SEAL	. 2
66	13091-G1	GASKET	. 2
;			
		<u> </u>	L



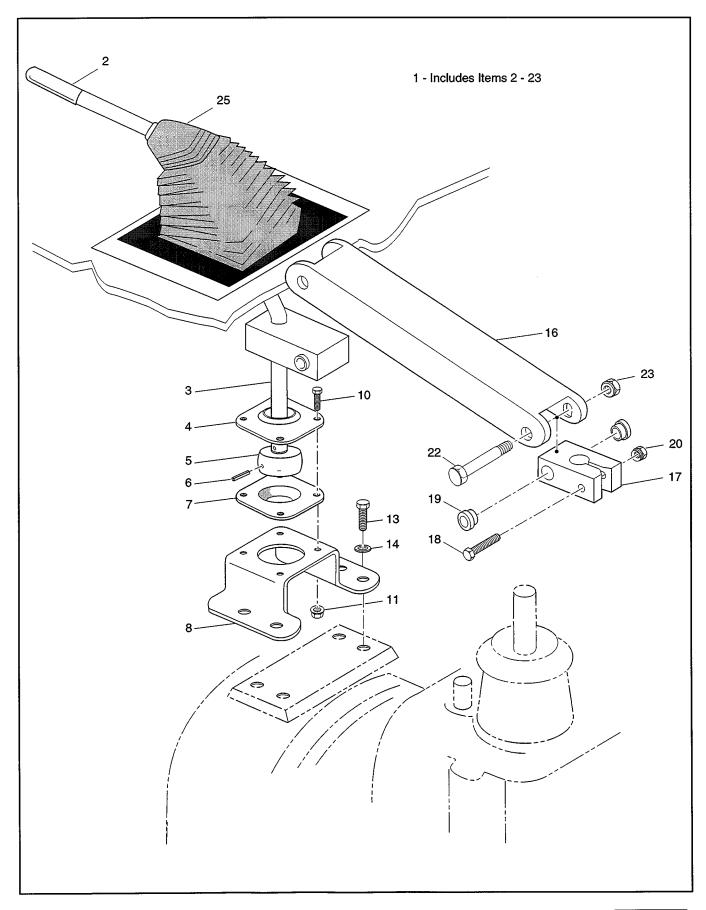
SEAT FRAME

ITEM	PART NO.	1 2 3 4 5 DESCRIPTION	QTY.
1	21710-G1	HAND HOLD ASSEMBLY (INCLUDES ITEM 2)	. 2
2	23152-G1	HAND GRIP	. 1
3	16705-G1	SCREW, 1/4 - 20 X 1" LG	. 6
4	11027-G2	LOCK NUT, 1/4 - 20	. 6
5	27888-G01	CONTROL PANEL	. 1
6	21805-G1	BOOT	1
7	00106-G6	SCREW, #12 - 24 X 3/4" LG	. 11
8	20271-G2	HOLE PLUG, 1/2"	. 1
9	20271-G5	HOLE PLUG, 3/4"	. 1
10	20271-G1	HOLE PLUG, 3/8"	2
11	20271-G6	HOLE PLUG, 7/8"	. 1
12			
13	27890-G01	CHOKE CABLE ASSEMBLY (INCLUDES ITEMS 14 - 15)	1
14	00566-G1	LOCK WASHER, 3/8"	1
15	00532-G6	NUT, 3/8 - 24	1
16			
17	26196-G02	SEAT FRAME AND PANEL ASSEMBLY (INCLUDES ITEMS 18 - 26)	1
18	27889-G01	FRONT PANEL (PASSENGER SIDE)	1
19	27889-G02	FRONT PANEL (DRIVER SIDE)	1
20	00106-G6	SCREW, #12 - 24 X 3/4 " LG	. 14
21	27899-G01	GRILL	1
22	26195-G01	SEAT FRAME	1
23			
24	11027-G1	LOCK NUT, 5/16 - 18	_ 2
25	13437-G3	LOCK SCREW, 5/16 - 18 X 1" LG	_ 2
26	00106-G6	SCREW, 12-24 x 3/4" LG	. 2



ITEM	PART NO.	1 2 3 4 5 DESCRIPTION	QTY.
1	19579-G**	BACK REST ASSEMBLY (INCLUDES ITEMS 2 - 9)	. 1
2	14371-G**	COVER	. 1
3	*	FOAM	. 1
4	*	PLYWOOD	. 1
5	14724-G**	BACK COVER	. 1
6	11782-G2	TEE NUT, 1/4 - 20	2
7	00240-G8	BOLT, 1/4 - 20 X 1" LG	6
8	00559-G7	WASHER, 1/4"	6
9	26019-G01	BRACKET	. 1
10			
11	19585-G**	SEAT BOTTOM ASSEMBLY (INCLUDES ITEMS 12 - 22)	. 1
12	19584-G**	COVER	. 1
13	*	FOAM	. 1
14	*	PLYWOOD	. 1
15	17113-G4	TRIM	. 1
16	10222-G1	HINGE	. 1
17	00592-G6	SCREW, #12 - 14 X 3/4" LG	4
18	00106-G6	SCREW, #12 - 24 X 3/4" LG	. 6
19	11097-G1	BUMPER PAD	. 2
20	00128-G8	SCREW, #5 - 20 X 1" LG	. 4
21	22981-G1	WEATHER STRIPPING (BULK)	AR
22	11782-G2	TEE NUT, 1/4 - 20	4
23			
24	11809-G1	SEAT PROP BRACKET (DRIVER SIDE ONLY)	. 1
25	00592-G6	SCREW, #12 - 14 X 3/4" LG	. 3

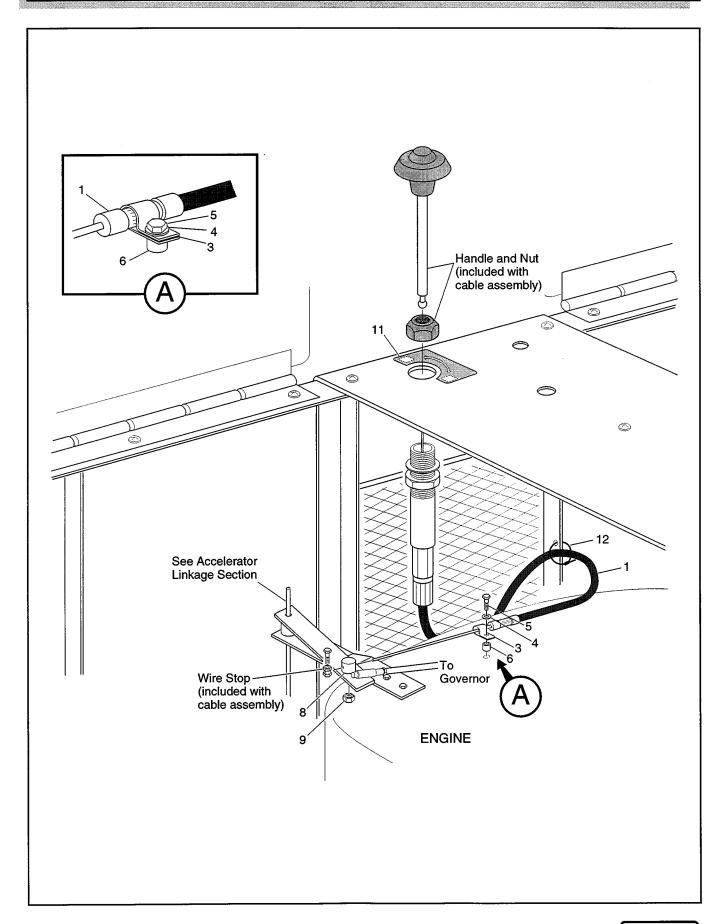
SHIFTER AND LINKAGE



SHIFTER AND LINKAGE

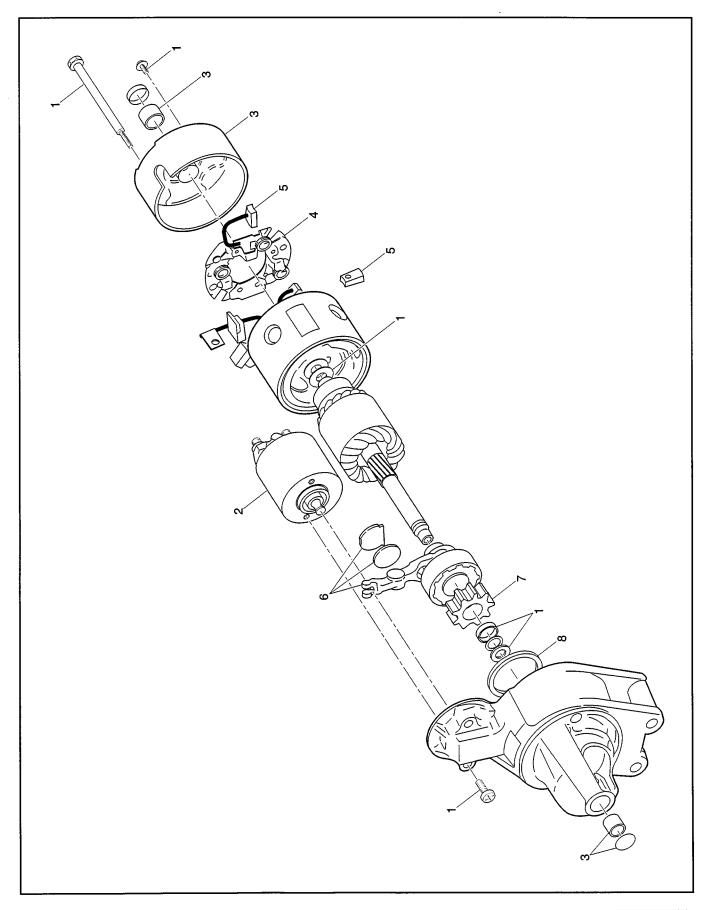
ITEM	PART NO.	1 2 3 4 5 DESCRIPTION	QTY.
1	25079-G2	GEAR SHIFTER AND LINKAGE ASSEMBLY (INCLUDES ITEMS 2 - 23)	. 1
2	21159-G1	TRANSMISSION KNOB	. 1
3	25061-G1	GEAR SHIFTER ROD	. 1
4	25085-G1	UPPER HOUSING BEARING	
5	25077-G1	GEAR SHIFT BEARING	. 1
6	00946-G1	ROLL PIN, 3/16 X 1 1/4" LG	
7	25411-G1	LOWER HOUSING BEARING	. 1
8	25073-G1	MOUNTING PLATE	. 1
9			
10	00414-G6	BOLT, 1/4 - 20 X 3/4" LG	. 4
11	00556-G1	LOCK NUT, 1/4 - 20	. 4
12			
13	00438-G6	SCREW, 5/16 - 18 X 3/4" LG	. 4
14	00565-G8	LOCK WASHER,5/16	. 4
15			
16	25084-G1	SHIFTER ARM	. 1
17	25083-G1	PIVOT BLOCK	. 1
18	00427-G6	BOLT, 3/8 - 16 X 1 3/4"	. 1
19	10097-G6	BUSHING	. 4
20	11098-G5	LOCK NUT, 3/8 - 16	. 1
21		•	
22	25415-G1	SHOULDER BOLT	. 2
23	00556-G3	LOCK NUT, 5/16 - 18	2
24			
25	****	BOOT (SEE SEAT FRAME SECTION FOR PART NO.)	. 1
:			

SPEED CONTROL

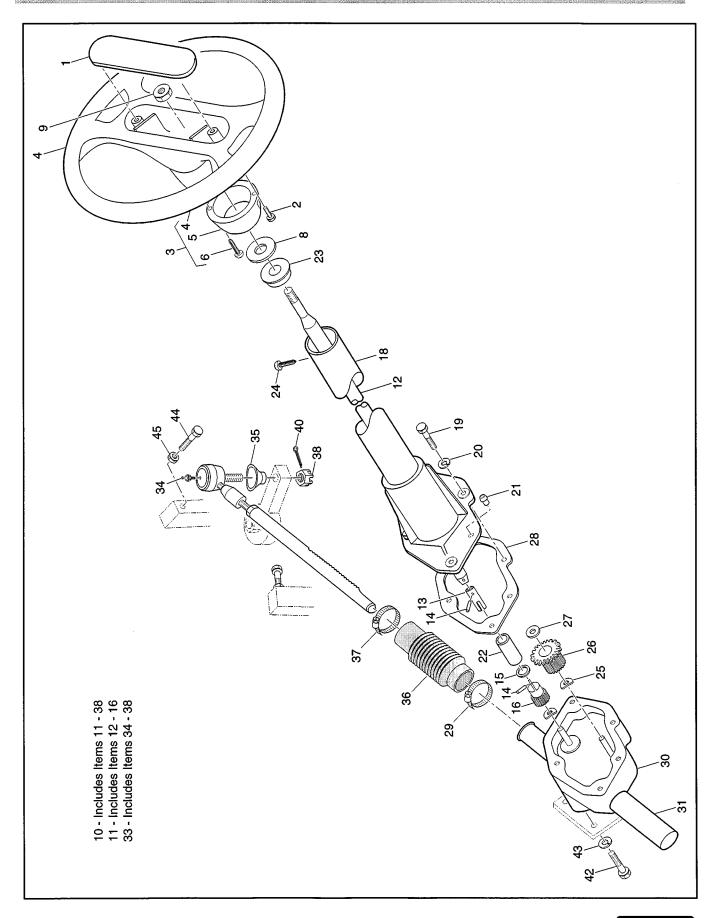


SPEED CONTROL

ITEM	PART NO.	1 2 3 4 5 DESCRIPTION	QTY.
1	26486-G01	THROTTLE CABLE	. 1
2			
3	26530-G01	CABLE CLAMP	. 1
4	00565-G7	LOCK WASHER, 1/4"	. 1
5	00414-G8	SCREW, 1/4 - 20 X 1" LG	. 1
6	22205-G1	SPACER	. 1
7			
8	25999-G01	PIVOT	. 1
9	11027-G2	NUT, 1/4 - 20	. 1
10			
11	27892-G01	DECAL	. 1
12	17618-G1	NYLON CLAMP	. 1
:			



ITEM	PART NO.	1 2 3 4 5 DESCRIPTION	QTY.
1	25481-G1	STARTER HARDWARE KIT	. 1
2	25482-G1	STARTER SOLENOID KIT	1
3	25483-G1	STARTER BUSHING KIT	1
4	24864-G1	BRUSH HOLDER	. 1
5	24865-G1	STARTER BRUSH KIT	. 1
6	25486-G1	STARTER SHIFT LEVER KIT	. 1
7	25487-G1	STARTER CLUTCH	1
8	25488-G1	DUST SEAL	1
9	24863-G1	STARTER (COMPLETE)	1



STEERING

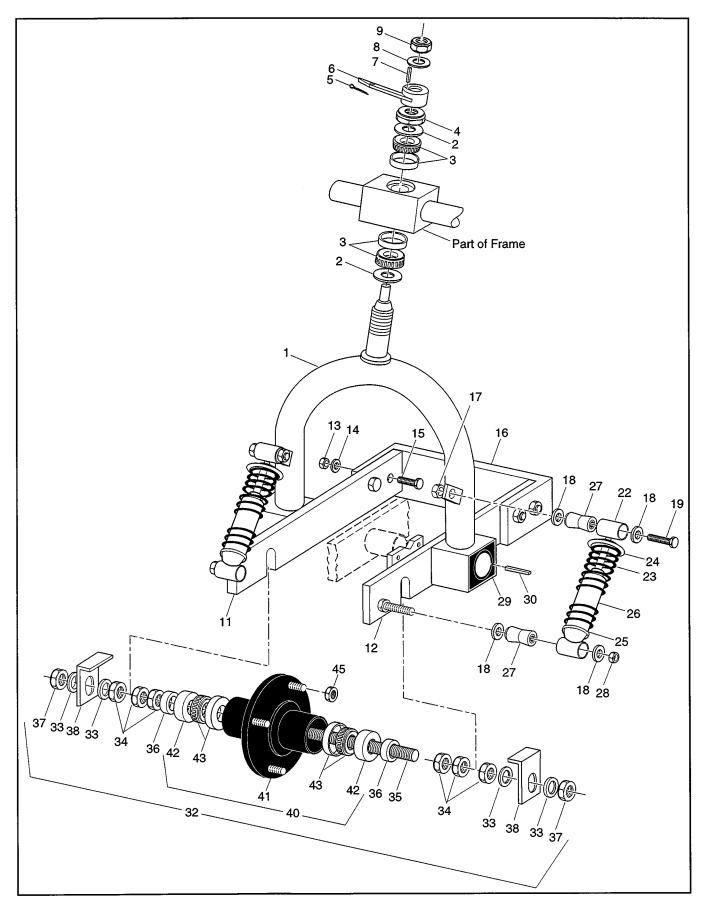
ITEM	PART NO.	1 2 3 4 5 DESCRIPTION	QTY.
1	33333-G01	STEERING WHEEL COVER	. 1
2	18464-G2	SCREW, #8 X 1/2" LG	. 2
3	18325-G1	STEERING WHEEL ASSEMBLY (INCLUDES ITEMS 4 - 6)	1
4	*	STEERING WHEEL	. 1
5	23225-G1	HUB COVER	. 1
6	00999-G01	SCREW, #8	. 2
7			
8	16772-G1	STEERING WHEEL SEAL	1
9	14390-G2	LOCK NUT, 5/8 - 18	1
10	19152-G7	STEERING UNIT ASSEMBLY (INCLUDES ITEMS 11 - 38)	. 1
11	17163-G2	STEERING SHAFT ASSEMBLY (INCLUDES ITEMS 12 - 16)	. 1
12	*	STEERING SHAFT	1
13	*	COUPLING	1
14	*	DOWEL PIN, 1/4"	. 2
15	*	THRUST WASHER	1
16	*	STEERING PINION	1
17			
18	19153-G7	STEERING COLUMN	1
19	00444-G8	SCREW, 5/16 - 24 X 1" LG	. 4
20	00565-G8	LOCK WASHER, 5/16"	4
21	*	GREASE FITTING	1
22	17140-G1	SLEEVE	1
23	17161-G1	BUSHING	. 1
24	00118-G2	SCREW, #6 - 18 X 1/4" LG	. 1
25	51294-G1	WAVE WASHER	. 2
26	23279-G1	REDUCTION GEAR	1
27	13059-G2	THRUST WASHER	1
28	19154-G1	GASKET	. 1
29	17618-G1	NYLON CLAMP	1
30	13097-G1	HOUSING ASSEMBLY (INCLUDES ITEM 31)	1

STEERING

ITEM	PART NO.	1 2 3 4 5 DESCRIPTION	QTY.
31	13570-G2	RACK COVER	1
32			
33	15407-G2	RACK AND ROD END ASSEMBLY (INCLUDES ITEMS 34 - 38)	1
34	18456-G1	GREASE FITTING	1
35	*	RUBBER BOOT	1
36	26579-G01	BELLOWS	1
37	11391-G1	HOSE CLAMP	1
38	50209-G1	SLOTTED NUT, 7/16 - 20	1
39			
40	10387-G2	COTTER PIN, 3/16 X 1" LG	1
41			
42	00444-G8	SCREW, 5/16 - 24 X 1" LG	3
43	00565-G8	LOCK WASHER, 5/16"	3
44	00415-G4	SCREW, 1/4 - 20 X 1 1/2" LG	2
45	00532-G1	NUT, 1/4 - 20	2
-			

STEERING

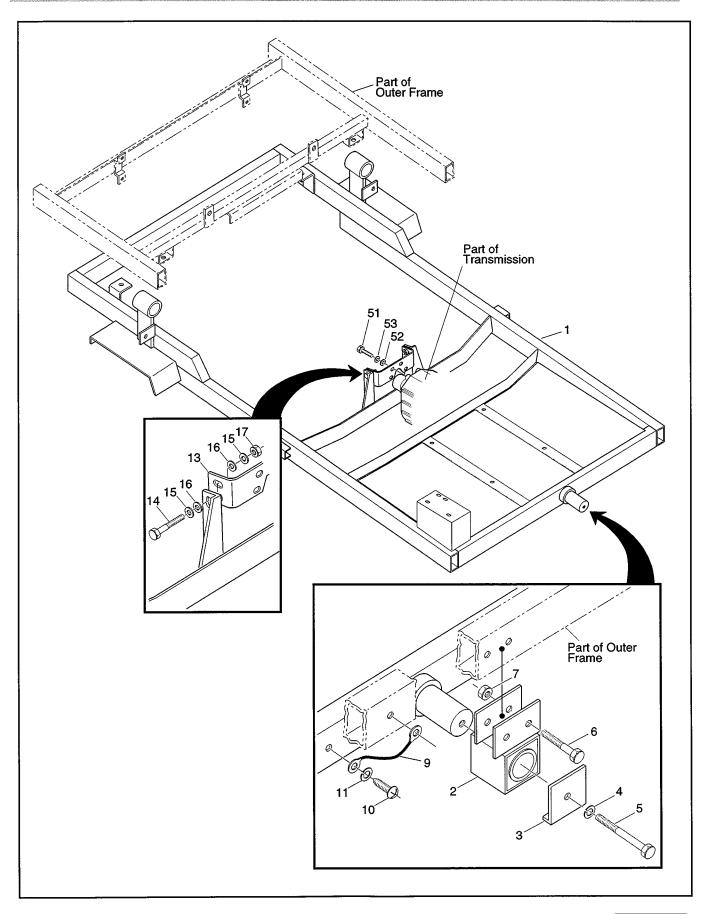


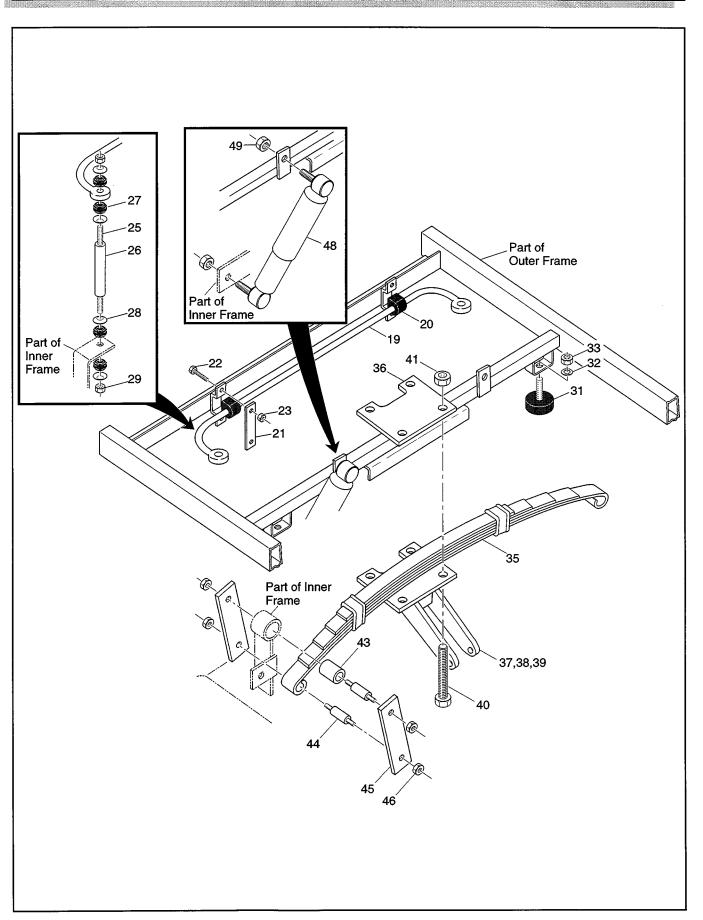


ITEM	PART NO.	1 2 3 4 5 DESCRIPTION	QTY.
1	19956-G1	FRONT FORK	. 1
2	10669-G3	WASHER, 1 7/16"	. 2
3	11103-G1	BEARING AND RACE	. 2
4	11098-G1	LOCK NUT, 1 3/8 - 12	. 1
5	10387-G5	COTTER PIN, 3/32" X 1 1/4"	. 1
6	26456-G01	STEERING ARM	. 1
7	21230-G1	KEY, 1/4"	. 1
8	00566-G5	LOCK WASHER, 3/8 - 16	1
9	00545-G5	NUT, 5/8 - 11	. 1
10			
11	25491-G1	PIVOT (PASSENGER SIDE)	1
12	25491-G2	PIVOT (DRIVER SIDE)	. 1
13	00532-G5	NUT, 3/8 - 16	4
14	00566-G1	LOCK WASHER, 3/8"	4
15	00427-G6	BOLT, 3/8 - 16 X 1 3/4" LG	4
16	25489-G1	PIVOT BRACKET	1
17	00545-G2	NUT, 1/2 - 20	2
18	00560-G5	WASHER, 5/8"	. 8
19	15589-G1	BOLT, 1/2 - 20 X 2 1/4" LG	2
20			
21	21297-G1	SHOCK ABSORBER ASSEMBLY (INCLUDES ITEMS 22 - 26)	2
22	21784-G1	SHOCK ABSORBER	. 1
23	18123-G2	SPRING	1
24	*	SPRING RETAINER	. 1
25	*	RING	. 1
26	*	PROTECTIVE SLEEVE	. 1
27	21779-G1	BUSHING	. 2
28	00557-G2	NUT, 1/2 - 20	. 2
29	21282-G1	RUBBER TORSION BLOCK	2
30	21299-G1	KEY, 3/16"	. 2

ITEM	PART NO.	1 2 3 4 5 DESCRIPTION	QTY.
31			
32	21348-G1	AXLE AND HUB ASSEMBLY (INCLUDES ITEMS 33 - 43)	1
33	00560-G6	WASHER, 3/4"	4
34	00545-G8	NUT, 3/4 - 16	6
35	10223-G2	FRONT AXLE	1
36	11655-G1	WHEEL BEARING SPACER	2
37	11081-G1	NUT, 3/4 - 16	2
38	21346-G1	AXLE RETAINER BRACKET	2
39			
40	*	HUB ASSEMBLY (INCLUDES ITEMS 41 - 43)	1
41	21344-G1	HUB	1
42	19471-G1	BEARING SEAL	2
43	50908-G1	BEARING AND RACE	2
44			
45	14723-G3	LUG NUT	5
			:

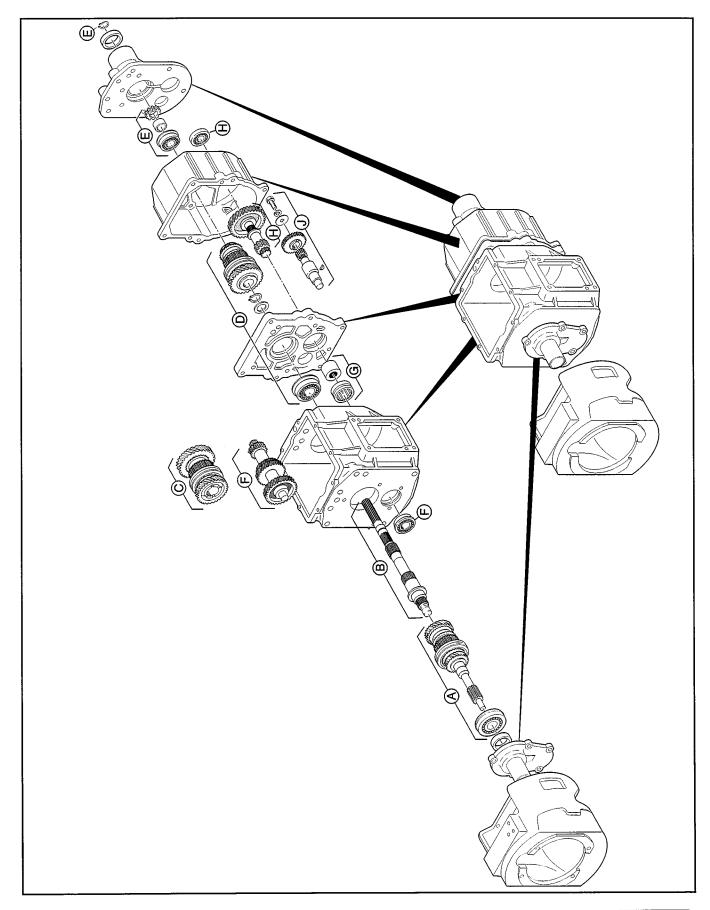


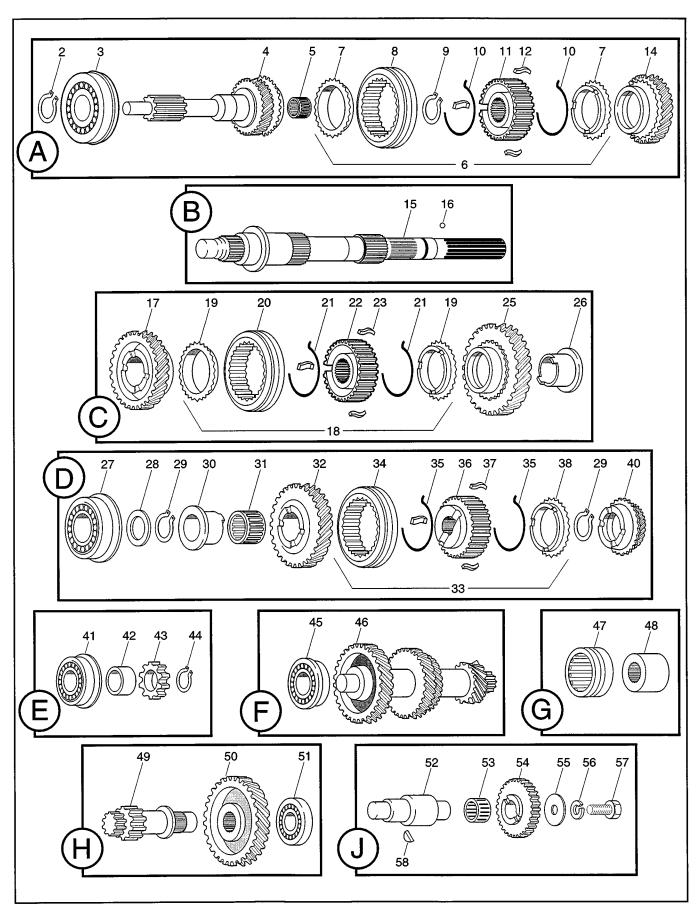


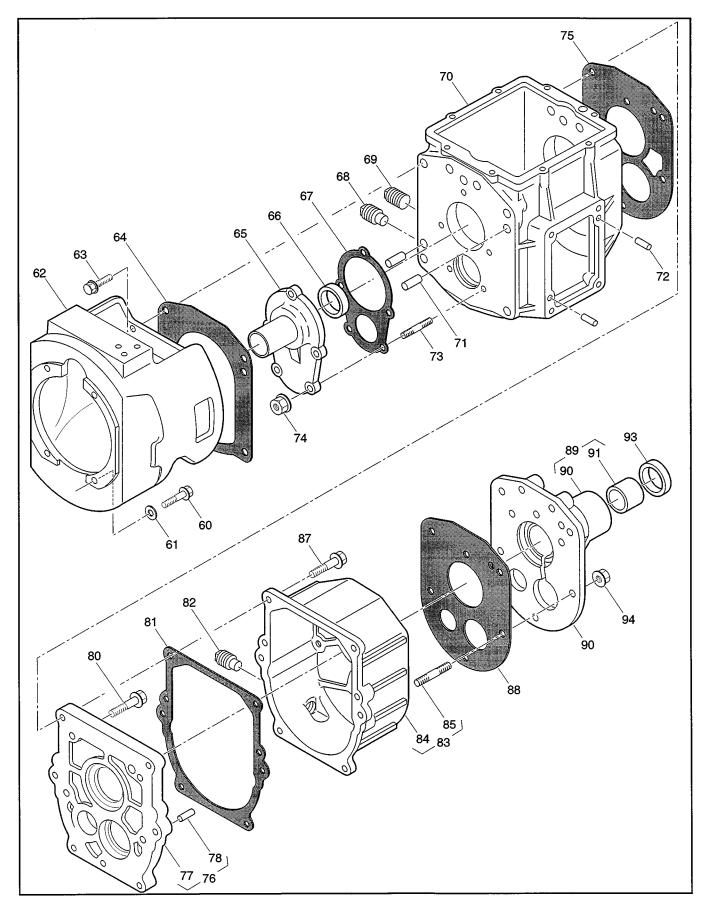


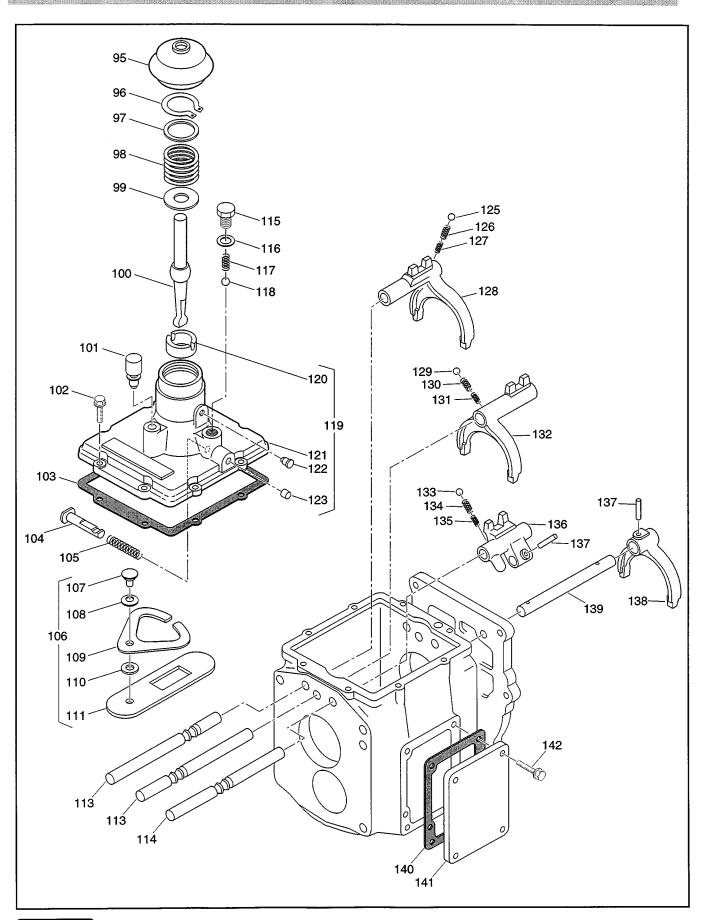
ITEM	PART NO.	1 2 3 4 5 DESCRIPTION	QTY.
1	26277-G01	INNER FRAME	1
2	11042-G1	HOUSING AND PIVOT	1
3	11374-G1	BRACKET	1
4	00566-G3	LOCK WASHER, 1/2"	1
5	00234-G8	BOLT, 1/2 - 13 X 1" LG	1
6	00296-G4	BOLT, 7/16 - 20 X 2 1/2" LG	2
7	00734-G3	LOCK NUT, 7/16 - 20	2
8			
9	13378-G1	GROUND CABLE	1
10	00965-G01	BOLT, 1/4 - 20 X 3/4" LG	2
11	00567-G7	LOCK WASHER, 1/4"	4
12			
13	21826-G1	TRANSMISSION SUPPORT	1
14	00469-G4	BOLT, 7/16 - 20 X 1 1/2" LG	4
15	00560-G2	WASHER, 7/16"	8
16	00560-G3	WASHER, 1/2"	8
17	00734-G3	LOCK NUT, 7/16 - 20	4
18			
19	17284-G1	STABILIZER BAR ASSEMBLY (INCLUDES ITEM 20)	1
20	11155-G1	RUBBER BUSHING	2
21	10290-G1	STABILIZER MOUNT	2
22	00438-G8	BOLT, 5/16 - 18 X 1" LG	4
23	11027-G1	NUT, 5/16 - 18	4
24			
25	10579-G2	THREADED ROD	2
26	21547-G1	SPACER	2
27	10194-G1	RUBBER BUSHING	8
28	10435-G1	SHOCK ABSORBER WASHER	8
29	00532-G5	NUT, 3/8 - 16	4
30			

ITEM	PART NO.	1 2 3 4 5 DESCRIPTION	QTY.
31	10210-G1	RUBBER BUMPER	. 2
32	00566-G1	LOCK WASHER, 3/8"	. 2
33	00532-G6	NUT, 3/8 - 24	. 2
34			
35	18569-G1	LEAF SPRING	. 1
36	21308-G1	TOP PLATE	. 1
37	27909-G01	CYLINDER MOUNTING PLATE (FOR USE WITH ELECTRIC DUMP ONLY)	. 1
38	21309-G1	CYLINDER MOUNTING PLATE (FOR USE ON VEHICLES WITH REAR HYDRAULIC DUMP)	. 1
39	21308-G3	SPRING MOUNT TOP PLATE (FOR USE ON VEHICLES WITH MANUAL TILT BEDS)	. 1
40	00407-G4	BOLT, 1/2 - 13 X 5 1/2" LG	. 4
41	00551-G1	NUT, 1/2 - 13	. 4
42			
43	18570-G1	BUSHING	. 2
44	21492-G1	SHACKLE BOLT	. 4
45	21494-G1	SHACKLE PLATE	. 4
46	21491-G1	LOCK NUT, 3/8"	. 8
47			
48	11428-G1	SHOCK ABSORBER (COMPLETE)	. 2
49	00557-G1	LOCK NUT, 1/2-13	. 4
50			
51	00759-G1	SCREW, M10 X 1.5 X 25MM	. 4
52	00968-G01	LOCK WASHER, M10	. 4
53	00967G01	WASHER, M10	4









ITEM	PART NO.	1 2 3 4 5 DESCRIPTION	QTY.
1	27413-G01	TRANSMISSION (5 SPEED) (INCLUDES ITEMS 2 - 142)	1
2	22095-G1	RETAINER RING	1
3	22094-G1	BALL BEARING	1
4	22093-G1	DRIVE GEAR	1
5	22096-G1	NEEDLE CAGE	1
6	22135-G1	SYNCHRONIZER SET (INCLUDES ITEMS 7 - 12)	1
7	22103-G1	SYNCHRONIZER RING	2
8	22100-G1	CLUTCH SLEEVE	1
9	22095-G1	RETAINER RING	1
10	22102-G1	SYCHRONIZER SPRING	2
11	22099-G1	CLUTCH HUB	1
12	22101-G1	SYCHRONIZER KEY	3
13			
14	22098-G1	THIRD GEAR	1
15	22097-G1	MAIN SHAFT	1
16	22133-G1	STEEL BALL	1
17	22104-G1	SECOND GEAR	1
18	22136-G1	SYNCHRONIZER SET (INCLUDES ITEMS 19 - 23)	1
19	22103-G1	SYNCHRONIZER RING	2
20	22100-G1	CLUTCH SLEEVE	1
21	22102-G1	SYCHRONIZER SPRING	2
22	22105-G1	CLUTCH HUB	1
23	22101-G1	SYCHRONIZER KEY	3
24			
25	22106-G1	FIRST GEAR	1
26	22107-G1	FIRST GEAR SLEEVE	1
27	22108-G1	BALL BEARING	1
28	22114-G1	SPACER	1
29	22110-G1	RETAINER RING	2
30	22113-G1	REVERSE GEAR SLEEVE	1

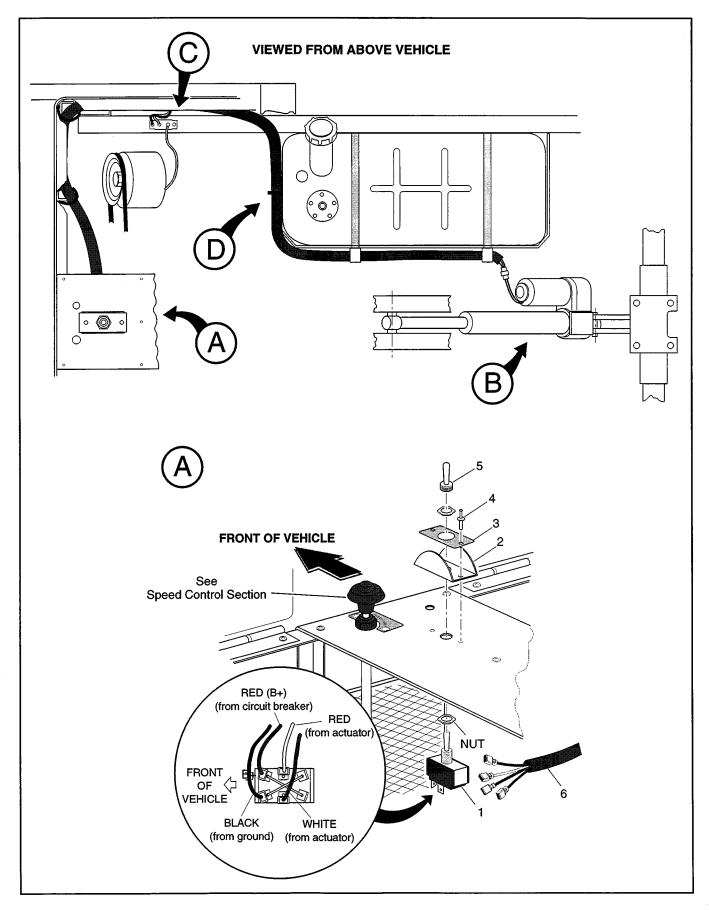
ITEM	PART NO.	1 2 3 4 5 DESCRIPTION	QTY.
31	22111-G1	NEEDLE CAGE	1
32	22112-G1	REVERSE GEAR	1
33	22137-G1	SYCHRONIZER SET (INCLUDES ITEMS 34 - 38)	1
34	22100-G1	CLUTCH SLEEVE	1
35	22102-G1	SYCHRONIZER SPRING	2
36	22115-G1	CLUTCH HUB	1
37	22101-G1	SYCHRONIZER KEY	3
38	22103-G1	SYNCHRONIZER RING	2
39			
40	22116-G1	FIFTH GEAR	1
41	22117-G1	BALL BEARING	1
42	22131-G1	SPACER	1
43	22132-G1	ROTOR SPEED SENSOR	1
44	22134-G1	RETAINING RING	1
45	22119-G1	BALL BEARING	1
46	22118-G1	COUNTER SHAFT GEAR	1
47	22120-G1	NEEDLE BEARING	1
48	22109-G1	SLEEVE JOINT	1
49	22121-G1	REVERSE GEAR COUNTER	1
50	22122-G1	GEAR COUNTER	1
51	22123-G1	BALL BEARING	1
52	22125-G1	REVERSE IDLE SHAFT	1
53	22127-G1	NEEDLE CAGE	1
54	22124-G1	REVERSE IDLE GEAR	1
55	22128-G1	THRUST WASHER	. 1
56	22129-G1	SPRING WASHER	. 1
57	22130-G1	BOLT, SET	. 1
58	22126-G1	WOODRUFF KEY	. 1
59			
60	00427-G4	BOLT, 3/8 - 24	. 4

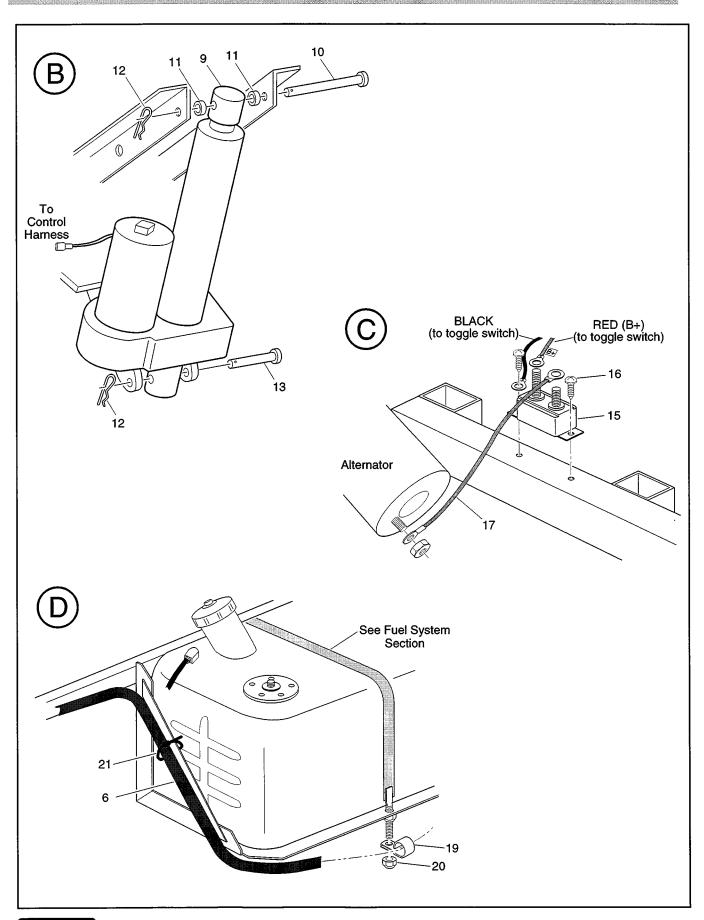
ITEM	PART NO.	1 2 3 4 5 DESCRIPTION	QTY.
61	00560-G1	WASHER	4
62	22250-G1	CLUTCH HOUSING	1
63	22193-G1	FLANGED BOLT	4
64	22194-G1	CLUTCH HOUSING GASKET	1
65	22195-G1	FRONT COVER	1
66	22196-G1	OIL SEAL	1
67	22197-G1	FRONT CASE GASKET	1
68	22202-G1	MAGNETIC PLUG	1
69	22203-G1	OIL PLUG	1
70	*	TRANSMISSION CASE	1
71	22199-G1	KNOCK PIN	2
72	22200-G1	KNOCK PIN	2
73	22201-G1	STUD	5
74	22198-G1	FLANGED NUT	5
75	22204-G1	REAR CASE GASKET	1
76	22215-G1	REAR PLATE ASSEMBLY (INCLUDES ITEMS 77, 78)	1
77	*	REAR PLATE	1
78	22200-G1	KNOCK PIN	2
79			
80	22206-G1	FLANGED BOLT	5
81	22207-G1	CASE GASKET	1
82	22202-G1	MAGNETIC PLUG	1
83	22216-G1	OVERRIDE/REVERSE CASE ASSEMBLY (INCLUDES ITEMS 84, 85)	1
84	*	CASE	1
85	22208-G1	STUD	5
86			
87	22161-G1	FLANGED BOLT	6
88	22210-G1	REAR COVER GASKET	1
89	22217-G1	REAR COVER ASSEMBLY (INLUDES ITEMS 90, 91)	1
90	*	COVER	1

ITEM	PART NO.	1 2 3 4 5 DESCRIPTION	QTY.
91	22211-G2	BUSHING	. 1
92			
93	22212-G1	OIL SEAL	. 1
94	22213-G1	FLANGED NUT	. 5
95	22172-G1	BOOT	1
96	22171-G1	RETAINER RING	1
97	22170-G1	PLATE RING	1
98	22168-G1	COIL SPRING	1
99	22169-G1	SEAT SPRING	1
100	27284-G01	CHANGE CONTROL LEVER	1
101	22166-G1	BREATHER	1
102	22147-G1	FLANGED BOLT	8
103	22179-G1	TOP COVER GASKET	1
104	22173-G1	REVERSE LOCK SPINDLE	1
105	22174-G1	COIL SPRING	1
106	27536-G01	CHANGE GUIDE ASSEMBLY (INCLUDES ITEMS 107 - 111)	1
107	*	PIN	. 1
108	*	CONICAL WASHER	1
109	*	ARM	. 1
110	*	SHIM	1
111	*	PLATE	. 1
112			
113	22181-G1	SHIFT ROD	. 2
114	22182-G1	SHIFT ROD	1
115	22178-G1	CAP SPRING	. 1
116	22177-G1	GASKET	. 1
117	22176-G1	COIL SPRING	. 1
118	22175-G1	STEEL BALL	. 1
119	27536-G01	TOP COVER ASSEMBLY (INCLUDES ITEMS 120 - 123)	1
120	22163-G1	LEVER BUSHING	. 1

ITEM	PART NO.	1 2 3 4 5 DESCRIPTION	QTY.
121	*	COVER	1
122	22164-G1	KNOCK PIN	2
123	22165-G1	PLUG	1
124			
125	22175-G1	STEEL BALL	1
126	27861-G01	COIL SPRING	1
127	22186-G1	COIL SPRING	1
128	27860-G01	SHIFT FORK (FIRST AND SECOND)	1
129	22175-G1	STEEL BALL	1
130	27861-G01	COIL SPRING	1
131	22186-G1	COIL SPRING	1
132	27862-G01	SHIFT FORK (THIRD AND TOP)	1
133	22175-G1	STEEL BALL	1
134	27861-G01	COIL SPRING	1
135	22186-G1	COIL SPRING	1
136	27863-G01	SHIFT END (REVERSE/OVERRIDE)	1
137	22190-G1	SPRING PIN	2
138	22188-G1	SHIFT FORK (REVERSE/OVERRIDE)	1
139	22183-G1	SHIFT END ROD (REVERSE/OVERRIDE)	1
140	22160-G1	GASKET	1
141	22533-G1	PTO COVER PLATE	1
142	22161-G1	FLANGED BOLT	4

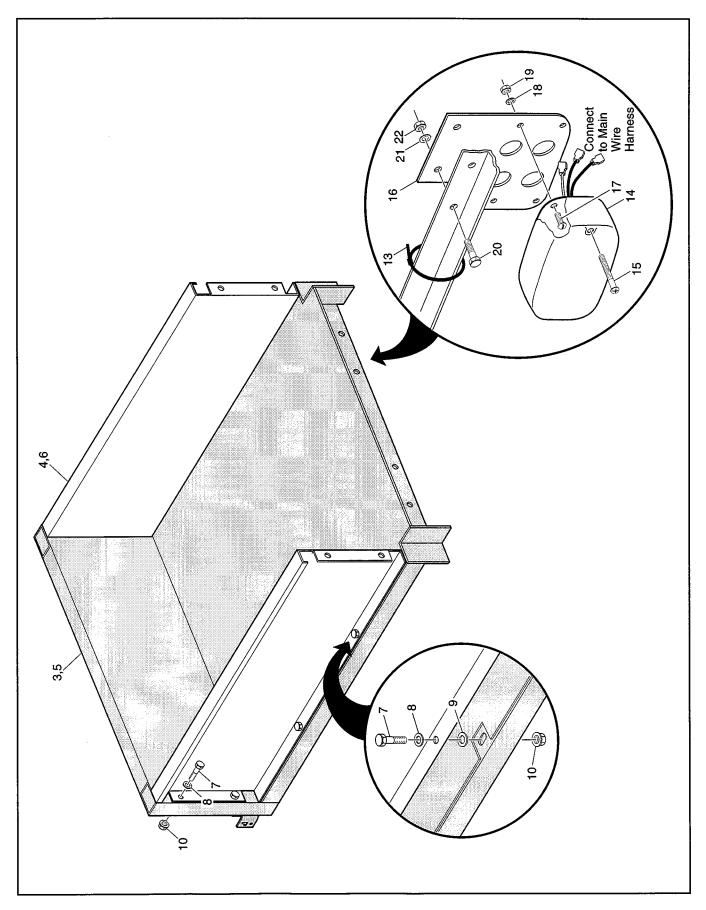


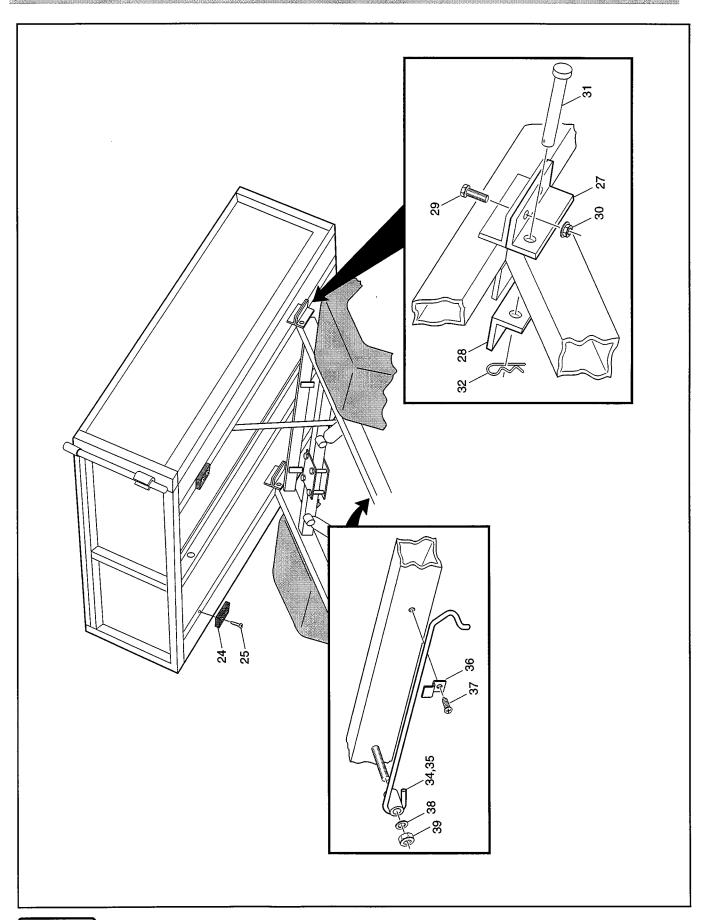




ITEM	PART NO.	1 2 3 4 5 DESCRIPTION	QTY.
1	27680-G01	TOGGLE SWITCH	1
2	27362-G01	TOGGLE GUARD	1
3	27901-G01	LABEL	1
4	10570-G9	RIVET, 1/8" X 11/32" LG	2
5	26071-G01	SWITCH BOOT	1
6	27921-G01	HARNESS	1
7			
8			
9	27908-G01	ELECTRIC ACTUATOR	1
10	14443-G10	CLEVIS PIN, 1/2" X 3" LG	1
11	27613-G01	SPACER	2
12	21683-G1	COTTER PIN, 13/32" X 2 11/16" LG	2
13	14443-G12	CLEVIS PIN, 1/2" X 2 7/32" LG	1
14			:
15	21320-G3	CIRCUIT BREAKER	1
16	00614-G4	SCREW, #8 - 18 X 1/2" LG	2
17	25976-G08	WIRE (RED 14 GA.)	1
18			
19	11845-G2	CLAMP	2
20	14390-G4	LOCK NUT, 1/4 - 20	2
21	17618-G1	NYLON CLAMP	3

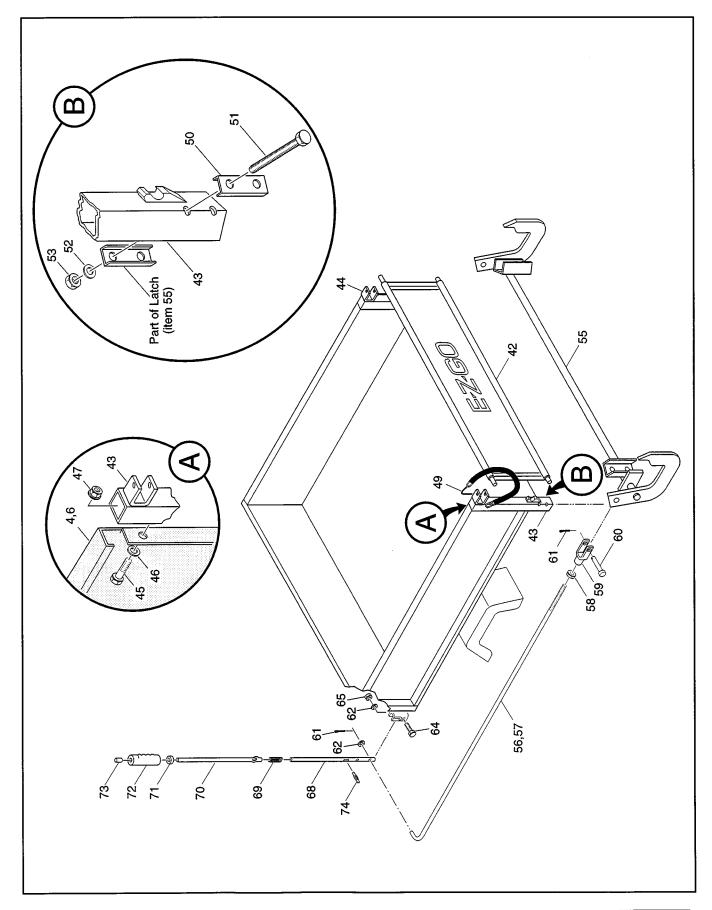


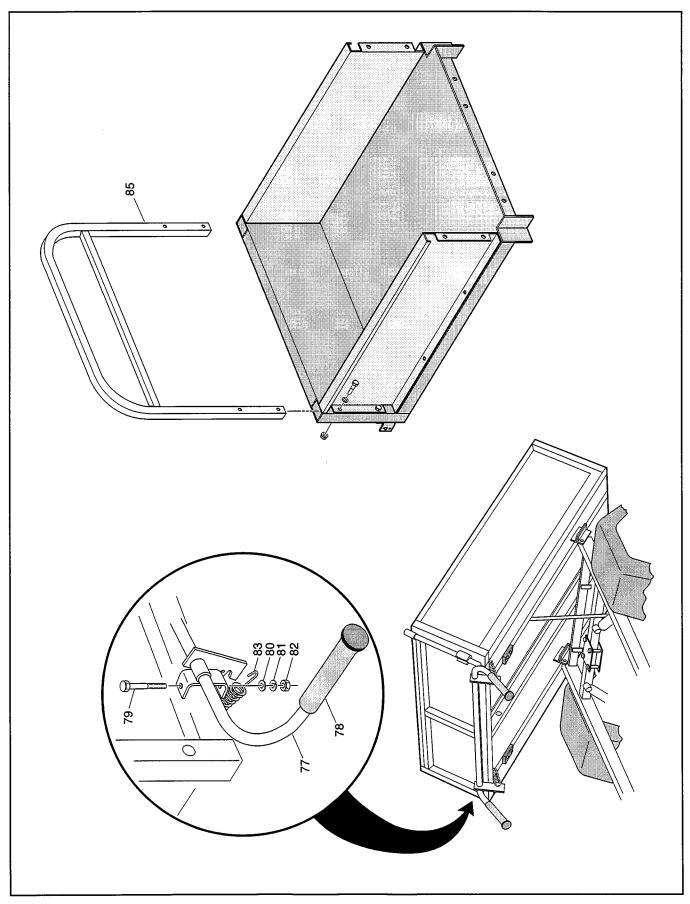




WHEELS AND TIRES







TRUCKBED

When ordering parts, please specify the model and serial number of the product.

* Indicates a component that is not available as an individual part.

	for additional information.

ITEM	PART NO.	1 2 3 4 5 DESCRIPTION	QTY.
1	*	TRUCKBED ASSEMBLY (54") (INCLUDES ITEMS 3, 4, 7 - 10, 24, 25)	1
2	*	TRUCKBED ASSEMBLY (46") (INCLUDES ITEMS 5, 6, 7 - 10, 24, 25)	1
3	21417-G2	FLAT BED (54" LG.)	1
4	27817-G02	SIDE BOX (54" LG.)	2
5	27367-G01	FLAT BED (46" LG.)	1
6	27820-G02	SIDE BOX (46" LG.)	2
7	00438-G6	SCREW, 5/16 - 18 X 3/4" LG	8
8	00559-G8	WASHER, 5/16"	8
9	16538-G1	WASHER	4
10	11027-G1	LOCK NUT, 5/16 - 18	. 8
11			
12			
13	17618-G1	NYLON CLAMP	. 3
14	22288-G2	STOP/TAIL LIGHT LAMP	. 2
15	00513-G4	SCREW, #8 - 18 X 1 1/2" LG	. 4
16	27492-G01	BRACKET	. 2
17	00138-G4	SCREW, #6 X 1/2" LG	. 8
18	00565-G3	WASHER, #6	. 8
19	00525-G5	NUT, #6	. 8
20	00414-G8	BOLT, 1/4 - 20 X 1" LG.	. 4
21	00567-G7	LOCK WASHER, 1/4"	. 4
22	00532-G1	NUT, 1/4 - 20	. 4
23			
24	21436-G1	BUMPER	. 2
25	00106-G6	SCREW, #12 - 24 X 3/4" LG	. 4
26			
27	21544-G1	PIVOT ANGLE (DRIVER SIDE)	. 1
28	21543-G1	PIVOT ANGLE (PASSENGER SIDE)	. 1
29	00438-G8	BOLT, 5/16 - 18 X 1" LG	. 8
30	11027-G1	LOCK NUT, 5/16 - 18	. 8


ITEM	PART NO.	1 2 3 4 5 DESCRIPTION	QTY.	
31	21682-G1	CLEVIS PIN, 13/32" X 3" LG	. 2	
32	21683-G1	COTTER PIN, 13/32" X 2 11/16" LG		
33				
34	24099-G2	SAFETY ROD (FOR USE ON 46" TRUCKBED)	. 1	
35	24099-G1	SAFETY ROD (FOR USE ON 54" TRUCKBED)	. 1	
36	21548-G1	CLIP	. 1	
37	18449-G1	SCREW, #8 - 18 X 1/2" LG	. 1	
38	00560-G1	WASHER, 3/8"	. 1	
39	11098-G4	LOCK NUT, 3/8 - 16	. 1	
40				
41				
42	28071-G01	TAILGATE	. 1	
43	26206-G02	STAKE ASSEMBLY, DRIVER SIDE (INCLUDES ITEMS 49)	. 1	
44	26206-G01	STAKE ASSEMBLY, PASSENGER SIDE (INCLUDES ITEMS 49)	. 1	
45	00438-G6	BOLT, 5/16 - 18 X 3/4" LG	. 4	
46	00559-G8	WASHER, 5/16"	. 4	
47	11027-G1	LOCK NUT, 5/16 - 18	. 4	
48				
49	21455-G1	TAILGATE HOOK	. 1	
50	21438-G2	CLAMP	. 2	
51	00405-G8	BOLT, 1/2 - 13 X 4" LG	. 4	
52	00566-G3	LOCK WASHER, 1/2"	. 4	
53	00533-G1	NUT, 1/2 - 13	. 4	
54				
55	26187-G01	LATCH	. 1	
56	26179-G01	LATCH ROD, 54" BED	1	
57	26179-G02	LATCH ROD, 46" BED	. 1	
58	00544-G6	NUT, 3/8 - 24	. 1	
59	26167-G01	YOKE	. 1	
60	26168-G01	CLEVIS PIN, 3/8" X 1 1/4" LG	. 1	

TRUCKBED

ITEM	PART NO.	1 2 3 4 5 DESCRIPTION	QTY.
61	00798-G9	COTTER PIN, 9/64" X 3/4" LG	2
62	00922-G2	WASHER, 3/8"	2
63			
64	00427-G8	BOLT, 3/8 - 16 X 2" LG	2
65	11098-G5	LOCK NUT, 3/8-16	1
66			
67			
68	*	HANDLE TUBE	1
69	26164-G01	SPRING	- 1
70	26183-G01	ROD	1
71	26169-G01	SPACER	1
72	26157-G01	GRIP	1
73	27761-G01	CAP	1
74	26217-G01	GROOVED PIN, 1/4" X 1 1/2" LG	1
75			
76			
77	26299-G01	DUMP BED LOCKDOWN ASSEMBLY (INCLUDES ITEM 78)	1
78	21454-G1	HANDLE GRIP	2
79	00416-G8	BOLT, 1/4 - 20 X 3" LG	2
80	00559-G7	WASHER, 1/4"	2
81	00565-G7	LOCK WASHER, 1/4"	2
82	00532-G1	NUT, 1/4 - 20	2
83	21435-G1	SPRING	2
84			<u> </u>
85	27414-G01	TIE DOWN KIT	1

TRUCKBED





WHEELS AND TIRES

ITEM	PART NO.	1 2 3 4 5 DESCRIPTION	QTY.
1	21525-G3	WHEEL AND TIRE COMPLETE (INCLUDES ITEMS 2 - 4)	1
2	21526-G2	18 X 9.5 - 8" 6 PLY TIRE	1
3	10641-G2	RIM	. 1
4	11657-G1	VALVE STEM	1
5			
6	32028-G2	FRONT WHEEL AND TIRE COMPLETE (INCLUDES ITEMS 7 - 9)	. 1
7	27775-G02	18.5 X 8.5 - 8" 6 PLY TIRE	. 1
8	10641-G2	RIM	1
9	11657-G1	VALVE STEM	. 1

WHEELS AND TIRES



SPECIAL TOOLS

SPECIAL TOOLS LISTING



SPECIAL TOOLS

SPECIAL TOOLS	Part No.
CURRENT INDICATOR	16489-G2
DIGITAL VOLT OHM METER (DVOM)	27481 - G01
PAINT	Part No.
PRIMER (13 OZ. SPRAY)	51130-G1
GLOSS BLACK (12 OZ. SPRAY)	50633-G1
FLAT BLACK (13 OZ. SPRAY)	15430-G1
HUNTER GREEN (13 OZ. SPRAY)	28140-G09
FLEET VELLOW (13 OZ SPRAV)	28140-G14

ACCESSORIES

ACCESSORIES LISTING

ACCESSORIES

ACCESSORIES LISTING	Part No.
TURN SIGNALS WITH 4-WAY FLASHERS KIT	21639-G2
SPEEDOMETER KIT	22319-G1
SPARK ARRESTER MUFFLER KIT	20334-G2
POWER TAKEOFF AND TACHOMETER WITH LOCKABLE HAND SPEED CONTR	OL KIT 27946-G01
TUBULAR FRONT BUMPER KIT	19891-G2
TUBULAR SIDE RUB RAILS KIT	20525-G2
TAILGATE LOADING RAMP KIT	19684-G1
CHROME HUB CAP (REAR)	16042-G1
POWER INVERTER KIT	22470-G1
TIE DOWN KIT	274 1 4-G01
CAB, DOORS AND WINDSHIELD WIPER KIT (WHITE)	27075-G08
ELECTRIC TRUCKBED DUMP KIT	27920-G02
SPEED CONTROL KIT	27893-G02
REFUSE DUMP BOX KIT	22684-G1
BOTTOM OPENING TAILGATE KIT	28062-G01
HEAVY DUTY REAR BUMPER	28131-G02
VICON SPREADER MOUNTING KIT	23231-G1



E-Z-GO Division of Textron Inc.

P.O. Box 388 Augusta, Georgia 30903-0388 USA

Inside USA Phone: 1-800-241-5855, FAX: 1-800-448-8124

Outside USA Phone: 010-1-706-798-4311, FAX: 010-1-706-771-4609

Copyrighted Material
This manual may not be reproduced in whole or
in part without the express permission of
E-Z-GO Division of Textron Inc.
Technical Communications Department