


ELECTRIC AND 4 CYCLE GASOLINE POWERED TRUCK

SERVICE PARTS MANUAL



MODEL YEARS: 95/96

MANUAL NO. 28269-G01

ISSUED: 05/30/95

SERVICE PARTS MANUAL

ELECTRIC AND GASOLINE POWERED TRUCK

TRUCKS

XI - 500 XT - 500 GXI - 804 TUFF 1

GXT - 804 TUFF 1

CUSTOMER SERVICE DEPARTMENT PHONE 1-800-227-7029 FAX 1-800-752-6175 E-Z-GO DIVISION OF TEXTRON, INC., P.O.BOX 388, AUGUSTA, GEORGIA 30903-0388, 1-800-241-5855

LIMITED WARRANTY

WARRANTY

TO OBTAIN A COPY OF THE LIMITED WARRANTY THAT IS APPLICABLE TO THE VEHICLE, CALL OR WRITE THE LOCAL DISTRIBUTOR, BRANCH OR E-Z-GO WARRANTY DEPARTMENT WITH VEHICLE SERIAL NUMBER AND MANUFACTURE CODE.

THE USE OF NON E-Z-GO PARTS MAY VOID THE WARRANTY.

OVERFILLING OF BATTERIES MAY VOID THE WARRANTY.

TAMPERING WITH OR ADJUSTING OF GOVERNOR TO PERMIT THE VEHICLE TO OPERATE AT ABOVE FACTORY SETTINGS (15 MPH) WILL VOID YOUR VEHICLE WARRANTY.



ENGINE EXHAUST FROM THIS PRODUCT CONTAINS CHEMICALS KNOWN, IN CERTAIN QUANTITIES, TO CAUSE CANCER, BIRTH DEFECTS, OR OTHER REPRODUCTIVE HARM.

SECTIONS	Page No.
How to use the E-Z-GO Service Manual	-
California Emissions Warrantry Statement	

Illustrated Parts Breakdown:

	ELECTRIC	GASOLINE	ELECTRIC/GASOLINE
	TRUCK	TRUCK	TRUCK
Illustration	Page No.	Page No.	Page No.
ACCELERATOR LINKAGE	A-1	A-3	
 Accelerator Pedal 			
 Accelerator Rod 			
BATTERY CHARGER, TOTAL CHARGE 36 VOLT (UL) CSA	® Ⅲ, B-1		
Onboard			
Portable			
BODY AND ASSOCIATED PARTS			C-1
 Bagwell 			
 Battery Racks 			
Center Console			
 Floorboard 			
 Direction Selector Indicator 			
 Hip Handhold 			
 Seat Wrap 			
 Vinyl Bumper Body Trim 			
BRAKE LINKAGES		•••••••	D-1
 Brake Linkage 			
Brake Pedal			
 Compensating Link 			
CARBURETOR		E-1	
• Jets			
Choke Valve			
CLUTCHES		F-1	
Drive Belt			
Drive Clutch			
Driven Clutch			
DIRECTION SELECTOR	H-1	H-5	
 Contact Board 			

Illustrated Parts Breakdown:

machatea i alto Dicardowii.			
	ELECTRIC	GASOLINE	ELECTRIC/GASOLINE
	TRUCK	TRUCK	TRUCK
Illustration	Page No.	Page No.	Page No.
ELECTRICAL SYSTEM		J-1	
Battery			
Coil and Bracket			
• Fuse Holder			
Ignition Switch			
Ignitor Unit			
Voltage Regulator			
Wiring Harness, Starter/Gener			
ENGINE AND MUFFLER	••••••••••••	K-1	
• Air Cleaner			
• Engine			
• Muffler			
Oil Filter			
Spark Plug Spark Plug			
Spark Plug Wire ENGINE/STARTER MOUNTING			
Starter/Generator Belt	••••••••••••	L•1	
Engine Mounts			
Isolation Mounts			
Engine Guard			
FILTERED AIR SYSTEM		M_1	
• Air Filter			
FRESH AIR INTAKE SYSTEM		N-1	
Air Intake Box			•
Air Box Gasket			
Air Hose			
FRONT SHIELD			Q-1
FRONT SUSPENSION			
Front Axle			
• Hub			
• Idler			
 Leaf Springs 			
Spindle			
Tie Rod			
 Shock Aborbers 			

Illustrated Parts Breakdown:

Illustration	ELECTRIC TRUCK Page No.	GASOLINE TRUCK Page No.	ELECTRIC/GASOLINE TRUCK Page No.
FUEL SYSTEM		S-1	
Choke Cable			
Fuel Filter			
 Fuel Gauge 			
Fuel Pump			
 Fuel Tank 			
HORN AND ACCESSORY WIRING			T-1
 Headlamp 			
• Horn			
Rear Lamp			
State of Charge Meter			
• Turn Signal			
Wire Harness			
MOTOR, 2 HP	-		
POWER WIRING	V-1		
Charger Wiring Harness			
Direction Selector Wiring Indicato	r		
Ignition Switch Kit	14/ /		
REAR AXLERear Axle	W-1	W-3	
Rear Axle Rear Axle Shaft			
Vent Valve			
REAR SUSPENSION	V 1	V C	
Leaf Springs		сх-э	
Shock Absorber			
Spring Shackle			
SEATING	Y-1		
SEATING (GXI/T-804 TUFF 1)		Y-3	
SOLID STATE SPEED CONTROL			
Control Rod			
Electronic Speed Control			
Mounting Assembly			
Solenoid			
 Speed Control Cover 			

.....

Illustrated Parts Breakdown:

	ELECTRIC TRUCK	GASOLINE TRUCK	ELECTRIC/GASOLINE TRUCK
Illustration	Page No.	Page No.	Page No.
STATER/GENERATOR • Brush • Pulley		AA-1	
 Terminal STEERING Rack and Rod Steering Unit 			BB-1
Steering Wheel TRUCK BED TRUCKBED (BOLT DOWN) TRUCK BED AND ELECTRIC LIFT UNI			
WHEEL BRAKE • Brake Assembly • Brake Drum • Brake Shoe Set			DD-1
 Lug Bolt WHEELS AND TIRES Tire Tire and Wheel Rim Valve Stem Wheel Rim 			EE-1
SPECIAL TOOLS LISTING			Appendix-A

HOW TO USE THE E-Z-GO SERVICE PARTS MANUAL

This manual is divided into several sections:

- GENERAL INFORMATION
- ILLUSTRATED PARTS BREAKDOWN FOR ELECTRIC AND 4 CYCLE GASOLINE POWERED TRUCKS
- SPECIAL TOOLS LISTING

The first section, GENERAL INFORMATION, contains the following information:

•WARRANTY INFORMATION

•GENERAL INDEX

•HOW TO USE THE E-Z-GO SERVICE PARTS MANUAL

The second section, ILLUSTRATED PARTS BREAKDOWN (IPB) FOR THE ELECTRIC AND 4 CYCLE GASOLINE POWERED TRUCKS, contains illustrations and parts lists for all systems of the vehicle.

The third section, SPECIAL TOOLS, contains a listing of E-Z-GO service accessories and special tools and that may be purchased from the company to aid in the servicing of the vehicle.

USE OF THE MANUAL

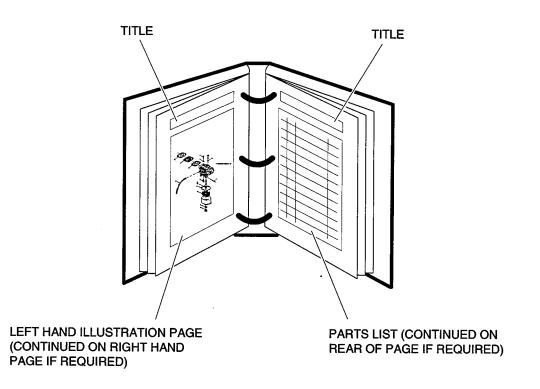
To use this manual, consult the GENERAL INDEX to locate the information or illustration required.

Introduction of some revisions varies due to supply of components; therefore, it is possible that various combinations of components may be found that are not directly reflected by each illustration. Consult the illustration that best suits your situation and then contact the Service Parts Department. It is important that the serial number of your vehicle and its model number be supplied to Service Parts when ordering any replacement components.

Locate the serial number plate (see Model Details located in the IPB section of this manual for its location) and note the complete vehicle serial number and manufacture code shown on the plate.

All relevant systems are listed in the General Index and has an alphabetical prefix. The illustration always appears first and is followed by its related parts list.

HOW TO USE THE E-Z-GO SERVICE PARTS MANUAL



1. WHEN THE PART NUMBER IS NOT KNOWN

- Determine the function and application of the part required. Turn to the General Index and select the most appropriate title.
- Turn to the page number indicated and locate the desired part on the illustration.
- From the illustration, obtain the item number assigned to the desired part. Refer to the accompanying description for specific information regarding the part.

2. IF YOU KNOW THE PART NUMBER

• Locate the part number or description in the appropriate column on the parts list page.

NOTE: It is suggested that you confirm that the part selected is correct by verifying it with the pictorial representation on the illustrated page.

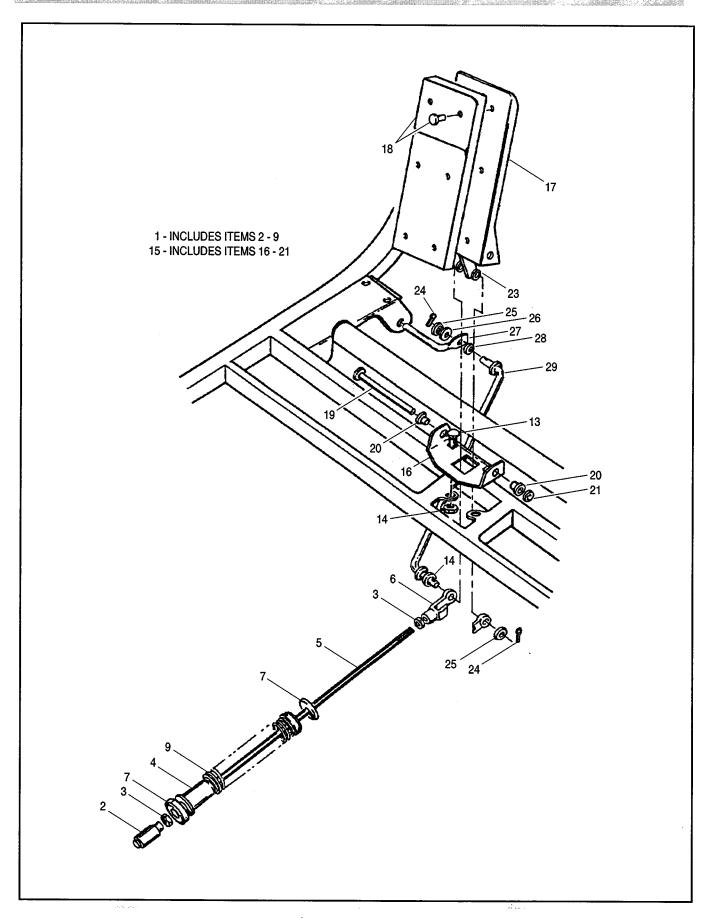
Should an asterisk (*) appear in the part number column on the parts list page, read upwards until a part number is found. The part number is the *lowest* assembly sold by E-Z-GO and the asterisk (*) indicates that the part depicted is not available for sale by E-Z-GO.

NOTE: Descriptions are *indented* under the assembly that they are used on. That assembly is, in turn listed under the assembly that it is used on. This process is repeated until the highest *final assembly* is reached.

To facilitate the maintenance and repair of the vehicle, a Technicians Repair and Service Manual [E-Z-GO p/n 25122-G1(XI-500, XT-500) and E-Z-GO p/n 27206-G01 (GXT-804, GXI-804 TUFF 1)] is available from the E-Z-GO Service Parts Department.

ILLUSTRATED PARTS BREAKDOWN

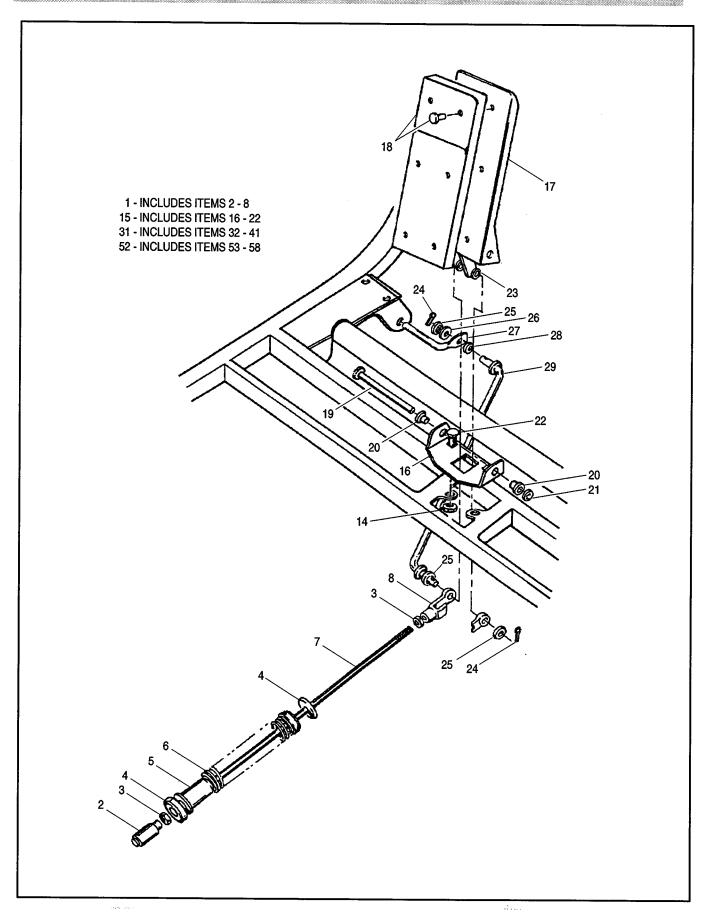
Electric Vehicle



THE USE OF NON UL PARTS WILL VOID ANY UL LISTING.

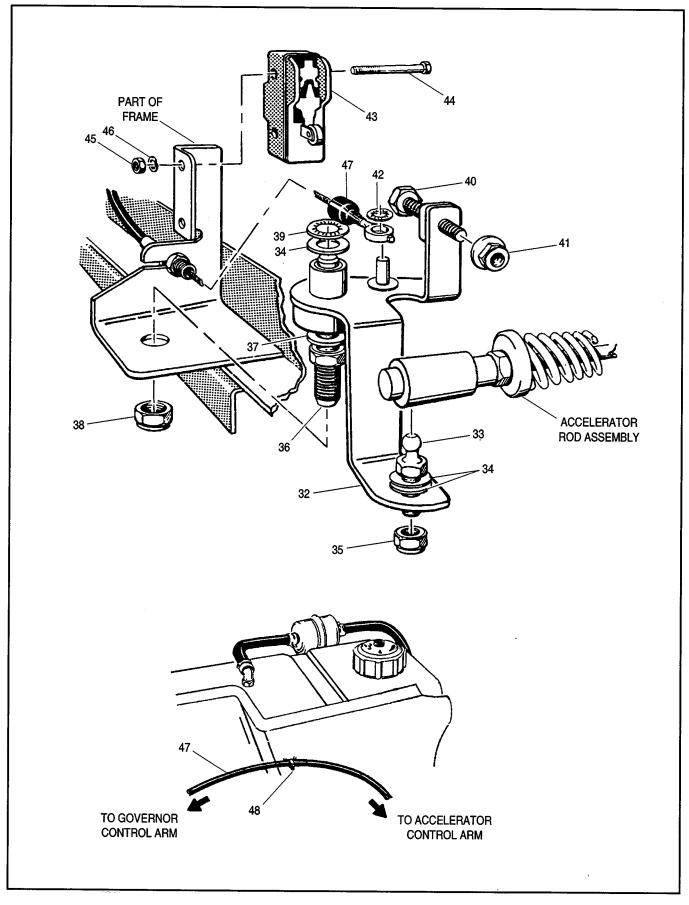
ITEM	PART NO.	1 2 3 4 5 DESCRIPTION	ΩΤΥ.
1	25780-G1	ACCELERATOR ROD ASSEMBLY (INCLUDES ITEMS 2 - 9)	. 1
2	14444-G3	BALL JOINT, SOCKET	1
3	00554-G4	NUT, 5/16 - 24	2
4	17979-G1	BUSHING, ACCELERATOR ROD	. 1
5	23613-G1	ROD, ACCELERATOR	1
6	10385-G4	YOKE, CLEVIS	
7	17677-G1	RETAINER, SPRING	2
8			
9	17675-G1	SPRING, COMPRESSION	1
10			
11			
12			
13	00414-G6	BOLT, CARRIAGE, 1/4 - 20 X 3/4 LG.	. 2
14	11027-G2	NUT, LOCK, 1/4 - 20	2
15	18083-G2	ACCELERATOR PEDAL ASSEMBLY (INCLUDES ITEMS 16 - 21)	1
16	12511-G1	BASE PLATE, ACCELERATOR	. 1
17	18084-G1	PEDAL, ACCELERATOR	. 1
18	27844-G01	ACCELERATOR PEDAL PAD KIT (INCLUDES RIVETS)	1
19	12512-G1	PIN, ACCELERATOR PEDAL	. 1
20	12513-G1	BEARING	2
21	12064-G2	PUSHNUT, 1/4	1
22			
23	17255-G1	WASHER, TEFLON	. 1
24	10387-G3	PIN, COTTER, 3/16 X 3/4 LG	. 1
25	00559-G8	WASHER, 5/16	. 1
26	20835-G1	WASHER, NYLON	. 1
27	19708-G1	ARM, PIVOT	. 1
28	17838-G1	BUSHING	
29	19707-G1	ROD, LINKAGE	. 1
1			

Gasoline Vehicle

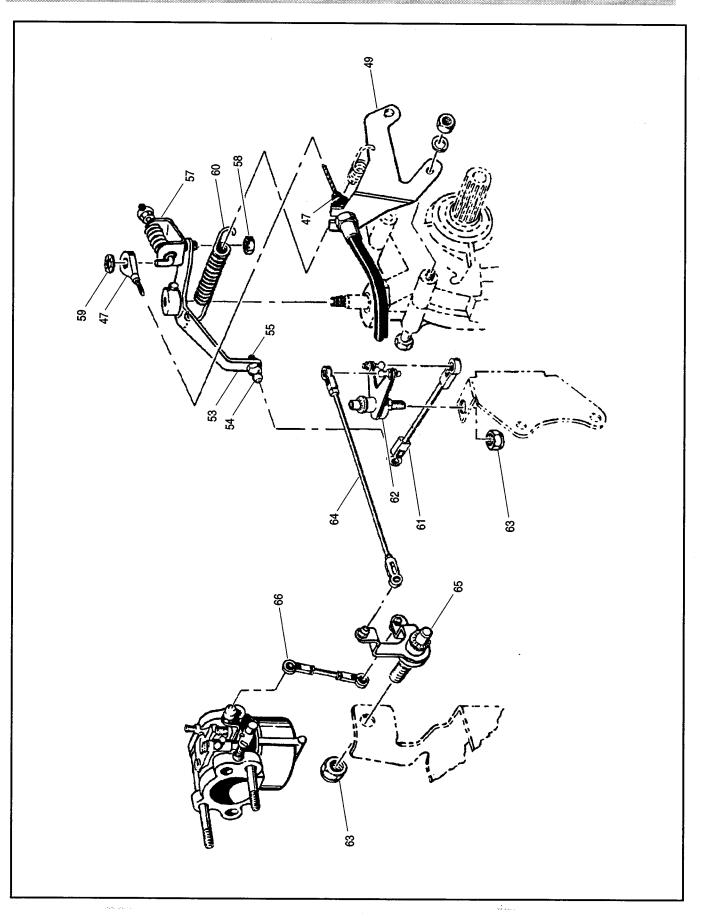


Gasoline Vehicle

ACCELERATOR LINKAGE



Gasoline Vehicle

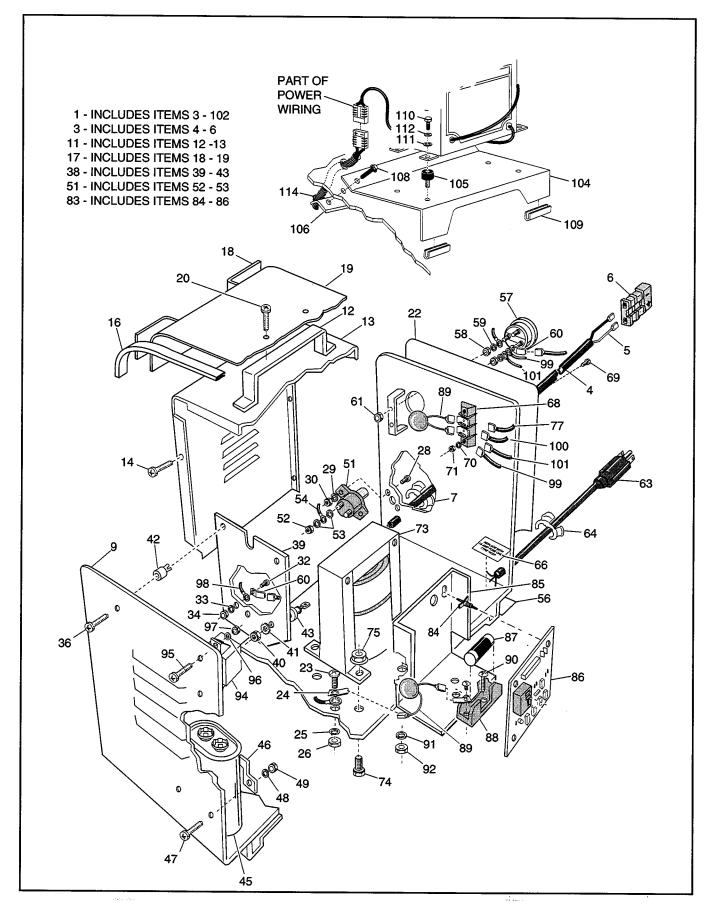


1 2 3	18091-G1 14444-G3 00544-G4 17677-G1	ACCELERATOR ROD ASSEMBLY (INCLUDES ITEMS 2 - 8) BALL JOINT, SOCKET	
	00544-G4	BALL JOINT, SOCKET	I i
3			. 1
	17677 01	NUT, 5/16 - 24	2
4	1/0//-01	RETAINER, SPRING	2
5	17979-G1	BUSHING, ACCELERATOR ROD	. 1
6	17675-G1	SPRING, COMPRESSION	. 1
7	19710-G1	ROD, ACCELERATOR	. 1
8	10385-G4	YOKE, CLEVIS	. 1
9			
10			
11			
12			
13			
14	11027-G2	NUT, LOCK, 1/4 - 20	2
15	18083-G2	ACCELRATOR PEDAL ASSEMBLY (INCLUDES ITEMS 16 - 22)	. 1
16	12511-G1	BASE PLATE, ACCELERATOR	. 1
17	18084-G1	PEDAL, ACCELERATOR	1
18	27844-G01	ACCELRATOR PEDAL PAD KIT (INCLUDES RIVETS)	1
19	12512-G1	PIN, ACCELERATOR PEDAL	1
20	12513-G1	BEARING	2
21	12064-G1	PUSHNUT, 1/4	1
22	26480-G01	BOLT, CARRIAGE, 1/4 - 20 X 3/4 LG	2
23	17255-G1	WASHER, TEFLON	2
24	10387-G3	PIN, COTTER, 3/16 X 3/4 LG	2
25	00559-G8	WASHER, 5/16	3
26	20835-G1	WASHER, NYLON	1
27	19708-G1	ARM, PIVOT	1
28	17838-G1	BUSHING	1
29	24030-G1	ROD, LINKAGE	1
30			

ITEM	PART NO.	1 2 3 4 5 DESCRIPTION	QTY.
31	25338-G1	CONTROL ARM ASSEMBLY (INCLUDES ITEMS 32 - 41)	. 1
32	25337-G1	ARM, CONTROL	. 1
33	15944-G3	BALL JOINT BALL	. 1
34	00559-G8	WASHER, 5/16	. 2
35	11098-G9	NUT, LOCK, 5/16 - 24	. 1
36	25768-G01	ROD, PIVOT	
37	24621-G1	WASHER, NYLON	. 1
38	14390-G1	NUT, LOCK, 3/8 - 24	. 1
39	12064-G1	PUSHNUT, 5/16	. 1
40	18759-G1	SCREW, STAINLESS STEEL, 1/4 - 20 X 1 LG.	. 1
41	11027-G2	NUT, LOCK, 1/4 - 20	. 1
42	12064-G3	PUSHNUT, 3/16	. 1
43	10606-G2	SWITCH, MICRO	. 1
44	00957-G1	SCREW, #6 - 32 X 1 1/4 LG	. 1
45	00525-G5	NUT, #6 - 32	. 1
46	00565-G3	WASHER, LOCK, #6	. 1
47	25694-G01	CABLE, ACCELERATOR	. 1
48	25956-G01	CLAMP, PUSH MOUNT	. 1
49	25653-G01	BRACKET, ACCELERATOR CABLE	. 1
50			
51			
52	25690-G02	GOVERNOR CONTROL ARM ASSEMBLY (INCLUDES ITEMS 53 - 58)	. 1
53	25765-G01	ARM, GOVERNOR CABLE	. 1
54	24479-G1	BALL JOINT BALL	. 1
55	00734-G5	NUT, LOCK, #10 - 32	. 1
56			
57	22751-G3	BRACKET, GOVERNOR	. 1
58	14390-G4	NUT, LOCK, 1/4 - 20	. 1
59	12064-G3	PUSHNUT	. 1
60	25738-G01	SPRING	. 1

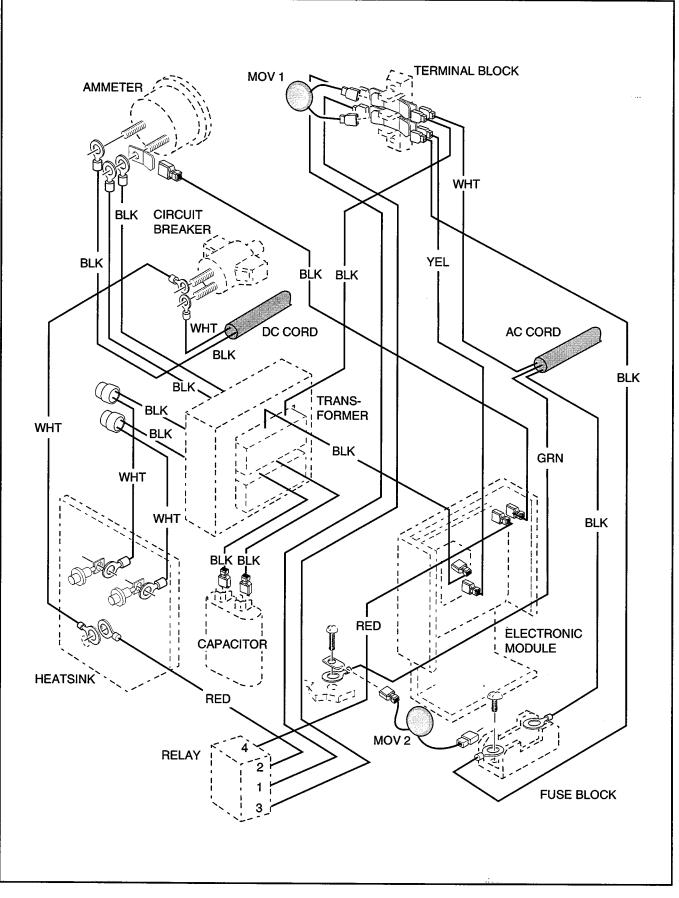
ITEM	PART NO.	1 2 3 4 5 DESCRIPTION	QTY.
61	25737-G03	ROD, GOVERNOR LINKAGE	1
62	25763-G01	ARM, GOVERNOR PIVOT	
63	14390-G1	NUT, LOCK, 3/8 - 24	2
64	25737-G02	ROD, LONG THROTTLE LINKAGE (COMPLETE)	1
65	25760-G01	ARM, CARBURETOR PIVOT	1
66	25737-G01	ROD, CARBURETOR LINKAGE, SHORT	1
ļ			
		· · · · · · · · · · · · · · · · · · ·	

Electric Vehicle



Electric Vehicle

BATTERY CHARGER, ONBOARD



ITEM	PART NO.	1 2 3 4 5 DESCRIPTION	QTY.
1	26986-G01	BATTERY CHARGER, 36 V, TOTAL CHARGE III, ONBOARD (INCLUDES ITEMS 3 - 102)	
2			1
3	22052-G1	DC CORD ASSEMBLY (INCLUDES ITEMS 4 - 6)	
4	*	DC CORD	
5	28030-G01	CONTACT, CONNECTOR (INCLUDES ITEM 6)	
6	*	CONNECTOR, BLACK	
7	13557-G3		
8	10007-00	STRAIN RELIEF (DC CORD)	1
9	24920-G1	CHASSIS	
3 10	24920-01	CHASSIS	1
10	19092-G2	TOP COVER ASSEMBLY (INCLUDES ITEMS 12, 13)	1
12	*	BRACKET, CHARGER HANDLE	
13	*	TOP	
14	00614-G4	SCREW, #8 - 18 X LG	
15	00014 04		10
16	18970-G1	STRIP, PROTECTOR SHIELD	1
17	22047-G1	SHIELD ASSEMBLY (INCLUDES ITEMS 18, 19)	
18	*	BAR, CORD HOLDER	
19	*	SHIELD	
20	00614-G4	SCREW, #8 - 18 X LG	
21			Ŭ
22	*	LABEL, OPERATING INSTRUCTIONS (SERIALIZED)	1
23	00372-G3	SCREW, #8 - 32 X 3/8 LG	
24	12914-G1	TAB, FASTON	
25	00565-G4	WASHER, LOCK, #8	
26	00526-G1	NUT, #8 - 32	1
27	-	,	•
28	00372-G6	SCREW, #8 - 32 X 3/4 LG.	2
29	00565-G4	WASHER, LOCK, #8	2
			-

THE USE OF NON UL PARTS WILL VOID ANY UL LISTING.

ITEM	PART NO.	1 2 3 4 5 DESCRIPTION	QTY.
30	00526-G1	NUT, #8 - 32	. 2
31			
32	00378-G4	SCREW, #10 - 24 X 1/ 2 LG	1
33	00565-G5	WASHER, LOCK, #10	. 1
34	00526-G3	NUT, #10 - 24	. 1
35			
36	00512-G7	SCREW, #8 - 18 X 7/8 LG	. 3
37			
38	18768-G1	HEAT SINK ASSEMBLY (INCLUDES ITEMS 39 - 43)	1
39	18489-G1	HEAT SINK	1
40	00532-G2	NUT, 1/4 - 28	2
41	00567-G7	WASHER, LOCK, #12	2
42	11572-G2	NUT, PLASTIC EXPANSION	3
43	18488-G1	DIODE, SILICON RECTIFIER	2
44			
45	17077-G1	CAPACITOR	. 1
46	11559-G1	BRACKET, CAPACITOR	. 1
47	00372-G4	SCREW, #8 - 32 X 1/2 LG	2
48	00565-G4	WASHER, LOCK, #8	2
49	00526-G1	NUT, #8 - 32	2
50			
51	19362-G1	CIRCUIT BREAKER (INCLUDES ITEMS 52 - 53)	. 1
52	00526-G4	NUT, #10 - 32	2
53	00559-G5	WASHER, #10	. 4
54	19441-G1	WIRE	. 1
55			
56	25775-G01	LABEL, CHARGER WARNING	. 1
57	24243-G1	AMMETER (INCLUDES BRACKET)	. 1
58	00526-G4	NUT, #10 - 32	2
59	00565-G5	WASHER, LOCK, #10	2

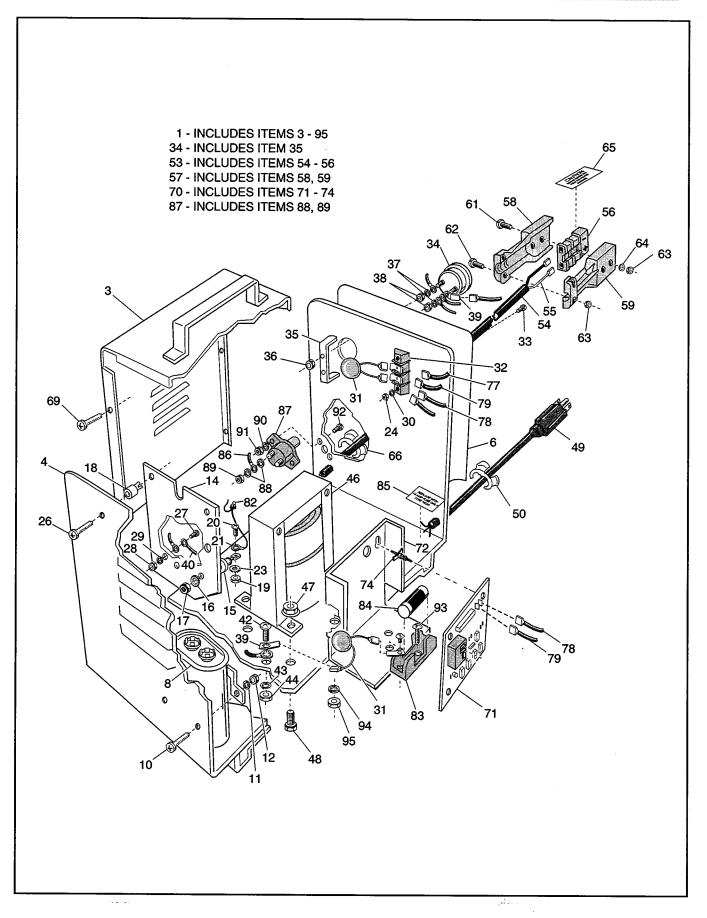
THE USE OF NON UL PARTS WILL VOID ANY UL LISTING.

ITEM	PART NO.	1 2 3 4 5 DESCRIPTION	QTY
60	12914-G1	TAB, FASTON	2
61	00525-G5	NUT, #6 - 32	2
62			
63	19388-G1	AC CORD	1
64	13557-G2	STRAIN RELIEF (AC CORD)	1
65			
66	19434-G1	LABEL, FUSE	1
67			
68	26962-G01	BLOCK, TERMINAL	1
69	00987-G06	SCREW, #6 - 32 X 3/4 LG.	2
70	00565-G3	WASHER, LOCK, #6	2
71	00525-G5	NUT, #6 - 32	
72			
73	19372-G8	TRANSFORMER	1
74	00414-G5	SCREW, 1/4 - 20 X 5/8 LG	4
75	11027-G2	NUT, LOCK, 1/4 - 20	
76			
77	19402-G1	WIRE	1
78			
79			
80			
81			
82			
83	19460-G1	ELECTRONIC MODULE ASSEMBLY (INCLUDES ITEMS 84 - 86)	1
84	27877-G01	SPACER, STANDOFF	4
85	19459-G1	BRACKET	1
86	27417-G01	ELECTRONIC MODULE	1
87	19361-G1	FUSE	1
88	19363-G1	FUSE BLOCK	1

THE USE OF NON UL PARTS WILL VOID ANY UL LISTING.

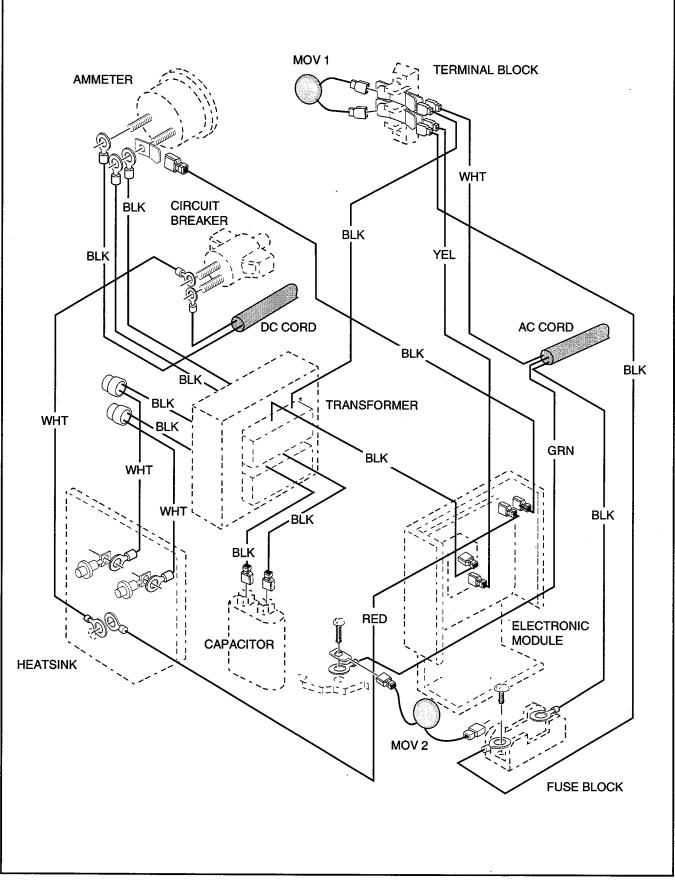
ITEM	PART NO.	1 2 3 4 5 DESCRIPTION	QTY.
89	26320-G01	MOV	. 2
90	00372-G5	SCREW, #8 - 32 X 5/8 LG	2
91	00565-G4	WASHER, LOCK, #8	. 2
92	00526-G4	NUT, #8 - 32	2
93			
94	21971-G1	RELAY	. 1
95	00138-G5	SCREW, #6 - 32 X 5/8 LG	2
96	00565-G3	WASHER, LOCK, #6	2
97	00525-G5	NUT, #6 - 32	2
98	*	WIRE	. 1
99	*	WIRE	. 1
100	22992-G1	WIRE	. 1
101	25977-G07	WIRE	. 1
102	26340-G01	WIRE	. 1
103			
104	30470-G1	CHARGER SUPPORT	. 1
105	32478-G1	MOUNT, ISOLATION	4
106	30468-G1	REINFORCEMENT	. 1
107			
108	13437-G4	SCREW, LOCK, 3/8 - 16 X 1 LG	2
109	22281-G3	TRIM, 1 1/2 LG	2
110	16705-G4	SCREW, STAINLESS STEEL	4
111	00660-G7	WASHER, STAINLESS STEEL, 1/4	. 4
112	00565-G7	WASHER, LOCK, 1/4	4
113			
114	17618-G1	CLAMP, NYLON	. 1

Electric Vehicle



Electric Vehicle

BATTERY CHARGER, PORTABLE



THE USE OF NON UL PARTS WILL VOID ANY UL LISTING.

ITEM	PART NO.	1 2 3 4 5 DESCRIPTION	QTY.
1	26984-G01	BATTERY CHARGER ASSEMBLY, TOTAL CHARGE® III,	
2		PORTABLE 36V, 10 FT. D.C. CORD (INCLUDES ITEMS 3 - 95)	1
3	19096-G1	TOP COVER	
4	24919-G1	CHASSIS	
5	24313-01		1
6	*	LABEL, OPERATING INSTRUCTIONS (SERIALIZED)	1
7		LADEL, OF LITATING INSTRUCTIONS (SERIALIZED)	
8	17077-G1	CAPACITOR (WITH MOUNTING BRACKET)	1
9			
10	00372-G4	SCREW, #8 - 32 X 1/2 LG	2
11	00565-G4	WASHER, LOCK, #8	
12	00526-G1	NUT, #8 - 32	
13			-
14	18768-G1	HEATSINK	1
15	18488-G1	DIODE, SILICON RECTIFIER	
16	00567-G7	WASHER, LOCK, 1/4	
17	00532-G2	NUT, 1/4 - 28	
18	11572-G2	NUT, PLASTIC EXPANSION	3
19	00525-G5	NUT, #6 - 32	
20	00138-G3	SCREW, #6 - 32 X 3/8 LG	
21	18769-G2	WIRE	2
22			
23	00567-G3	WASHER, LOCK, #6	2
24	00525-G5	NUT, #6 - 32	2
25			
26	00512-G7	SCREW, SELF TAPPING, #8 X 7/8 LG.	3
27	00378-G4	SCREW, #10 - 24 X 1/2 LG	1
28	00526-G3	NUT, #10 - 24	1
29	00565-G5	WASHER, LOCK, #10	1

THE USE OF NON UL PARTS WILL VOID ANY UL LISTING.

When ordering parts, please specify the model and serial number of the product. * Indicates a component that is not available as an individual part.

G** Indicates consult Customer Service Department for additional information.

			QTY
30	00565-G3	WASHER, #6 - 32	2
31	26320-G01	MOV	2
32	26962-G01	TERMINAL BLOCK	. 1
33	00987-G06	SCREW, #6 - 32 X 3/4 LG.	2
34	24243-G1	AMMETER (INCLUDES ITEM 35)	. 1
35	*	BRACKET, AMMETER	. 1
36	00525-G5	NUT, #6 - 32	. 2
37	00565-G5	WASHER, LOCK, #10	2
38	00526-G4	NUT, #10 - 32	2
39	12914-G1	TAB, FASTON	. 2
40	19952-G1	WIRE	. 1
41			
42	00372-G3	SCREW, #8 - 32 X 3/8 LG	. 1
43	00565-G4	WASHER, LOCK, #8	. 1
44	00526-G1	NUT, #8 - 32	1
45			
46	19928-G1	TRANSFORMER	. 1
47	11027-G2	NUT, LOCK, 1/4 - 20	4
48	00414-G5	BOLT, 1/4 - 20 X 5/8 LG	4
49	19388-G1	AC CORD	. 1
50	13557-G2	STRAIN RELIEF (AC CORD)	1
51			
52			
53	18747-G1	DC CORD ASSEMBLY (INCLUDES ITEMS 54 - 56)	1
54	*	DC CORD	1
55	28030-G01	CONNECTOR, CONTACT (INCLUDES ITEM 56)	2
56	*	CONNECTOR	1
57	18972-G1	CHARGER RECEPTACLE HANDLE KIT (INCLUDES ITEMS 58, 59)	1
58	*	HANDLE, HALF, L.H	

ITEM	PART NO.	1 2 3 4 5 DESCRIPTION	QTY.
59	*	HANDLE, HALF, R.H	1
60			
61	00647-G8	SCREW, STAINLESS STEEL, #6 - 32 X 29/32 LG	2
62	00647-G3	SCREW, STAINLESS STEEL, #6 - 32 X 3/8 LG	2
63	13521-G5	NUT, LOCK, #6 - 32	4
64	00650-G2	WASHER, #5	2
65	20628-G1	LABEL, CAUTION	1
66	13557-G3	STRAIN RELIEF (DC CORD)	1
67			
68			
69	00614-G4	SCREW, SELF TAPPING, #8 - 18 X 1/2 LG.	10
70	19460-G1	ELECTRONIC MODULE ASSEMBLY (INCLUDES ITEMS 71 - 74)	1
71	27417-G01	ELECTRONIC MODULE	1
72	19459-G1	BRACKET	1
73			
74	27877-G01	SPACER, SUPPORT	4
75			
76			
77	19402-G1	WIRE	1
78	19949-G1	WIRE	1
79	19954-G1	WIRE	1
80			
81			
82	19360-G1	SPLICE, WIRE, CLOSED END	2
83	19363-G1	FUSE BLOCK	1
84	19361-G1	FUSE, 15 AMP	1
85	19434-G1	LABEL, IDENTIFICATION	1
86	19441-G1	WIRE	1
87	19362-G1	CIRCUIT BREAKER, 50 AMP (INCLUDES ITEMS 88, 89)	2

THE USE OF NON UL PARTS WILL VOID ANY UL LISTING.


When ordering parts, please specify the model and serial number of the product.

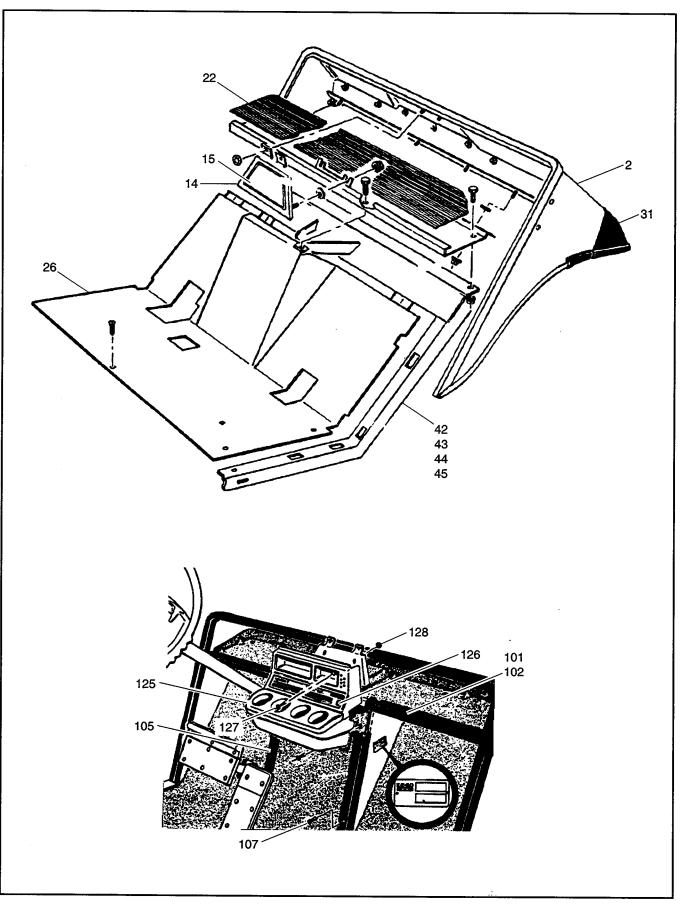
* Indicates a component that is not available as an individual part.

G** Indicates consult Customer Service Department for additional information.

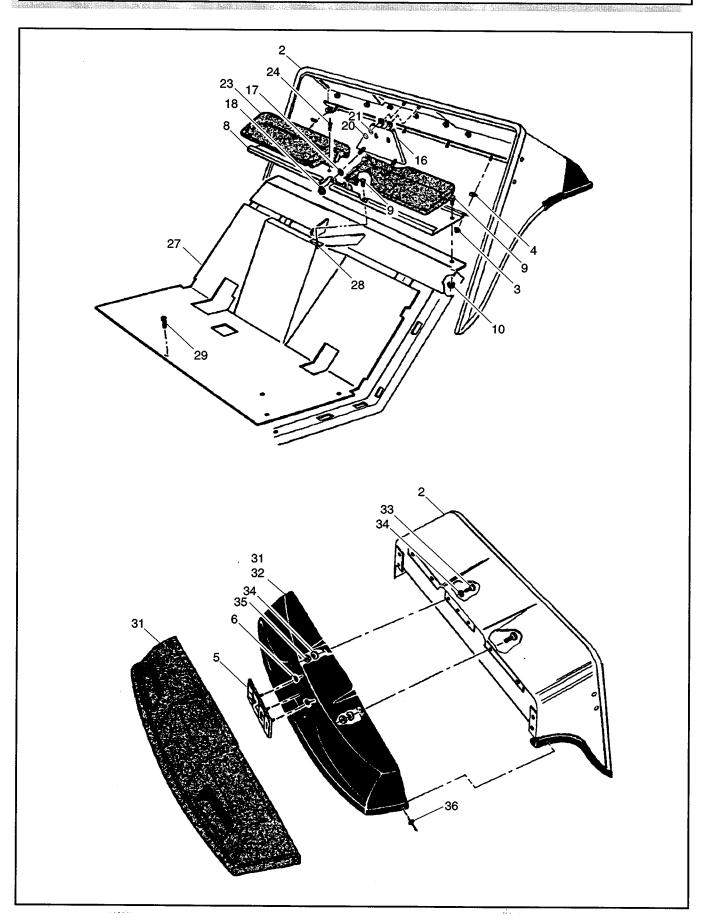
ITEM	PART NO.	1 2 3 4 5 DESCRIPTION	QTY.
88	00559-G5	WASHER, #10	. 4
89	00526-G4	NUT, #10 - 32	. 2
90	00565-G4	WASHER, LOCK, #8	. 2
91	00526-G1	NUT, #8 - 32	. 2
92	00372-G6	SCREW, #8 - 32 X 3/4 LG	. 2
93	00372-G5	SCREW, #8 - 32 X 5/8 LG	. 2
94	00565-G4	WASHER, #8	. 2
95	00526-G1	NUT, #8 - 32	. 2

Electric/Gasoline Vehicle



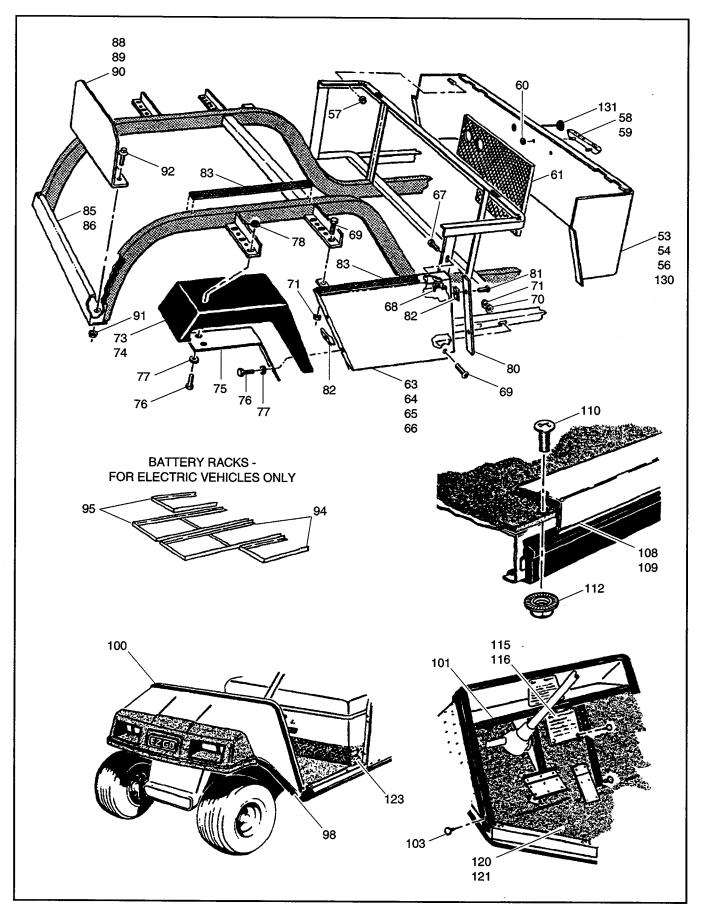


BODY AND ASSOCIATED PARTS



Electric/Gasoline Vehicle

BODY AND ASSOCIATED PARTS



BODY AND ASSOCIATED PARTS Electric/Gasoline Vehicle

THE USE OF NON UL PARTS WILL VOID ANY UL LISTING.

ITEM	PART NO.	1 2 3 4 5 DESCRIPTION	QTY.
1			
2	26513-G02	COWL	1
3	11027-G2	NUT, 1/4 - 20	16
4	00559-G8	WASHER, 5/16	5
5	19817-G1	NAMEPLATE, E-Z-GO	1
6	12064-G3	PUSHNUT	3
7			-
8	18353-G2	TRAY, DASH	1
9	00414-G6	SCREW, 1/4 - 20 X 3/4 LG	5
10	11027-G2	NUT, LOCK, 1/4 - 20	3
11			
12			
13	17108-G1	SUPPORT, COWL (INCLUDES ITEMS 14, 15) XI-500	1
14	*	SUPPORT	1
15	20412-G1	DECAL, WARNING	1
16	23148-G1	COWL SUPPORT (OPTIONAL ON XI-500)	1
17	00560-G1	WASHER, 3/8	
18	11027-G2	NUT, 1/4 - 20	
19			
20	27024-G01	RETAINER, PUSHON	2
21	24621-G1	WASHER, NYLON	
22	17097-G1	MAT, DASH TRAY, XI-500	1
23	22911-G1	DASH TRAY LINER (INCLUDES ITEM 24) OPTIONAL ON XI-500	1
24	18436-G1	RIVET	
25			_
26	15671-G2	FLOORBOARD (INCLUDES ITEM 28) XI-500	1
27	15671-G3	FLOORBOARD (INCLUDES ITEM 28) OPTIONAL ON XI-500	
28	14776-G1	"J" NUT, 1/4 - 20	
29	00106-G6	SCREW, SELF TAPPING, #12 - 24 X 3/4 LG	23
30		·, ·· · · ·· ·· · · · · · · · · · · ·	20

BODY AND ASSOCIATED PARTS

THE USE OF NON UL PARTS WILL VOID ANY UL LISTING.

When ordering parts, please specify the model and serial number of the product. * Indicates a component that is not available as an individual part.

G** Indicates consult Customer Service Department for additional information.

ITEM	PART NO.	1 2 3 4 5 DESCRIPTION	QTY.
31	27147-G01	COWL CAP, XI-500 AND GXI-804	. 1
32	27164-G01	COWL CAP, XT-500 AND GXT-804	1
33	00414-G2	SCREW, 1/4 - 20 X 3/4 LG	. 9
34	00559-G7	WASHER, 1/4 - 20	. 18
35	14390-G4	NUT, LOCK, 1/4 - 20	. 9
36	15058-G4	RIVET	. 2
37			
38			
39			
40			
41			
42	25454-G3	SIDERAIL, PASSENGER SIDE, XI/T-500	. 1
43	25454-G4	SIDERAIL, DRIVER'S SIDE, XI/T-500	1
44	15664-G2	SIDERAIL, PASSENGER SIDE, GXI/T-804	1
45	15665-G2	SIDERAIL, DRIVER'S SIDE, GXI/T-804	. 1
46			
47			
48			
49			
50			
51			
52			
53	20443-G3	SEATWRAP, XI-500	1
54	20443-G1	SEATWRAP, XT-500	
55			
56	23961-G2	SEATWRAP, GXI/T-804 (AIR BOX MOUNT ON FRAME)	. 1
57	11027-G2	NUT, LOCK, 1/4 - 20	1 1
58	19882-G1	INDICATOR, DIRECTION SELECTOR, XI/T-500	
59	23791-G4	INDICATOR, DIRECTION SELECTOR, XI/T-804	
60	12064-G3	PUSHNUT	

BODY AND ASSOCIATED PARTS Electric/Gasoline Vehicle

THE USE OF NON UL PARTS WILL VOID ANY UL LISTING.

ITEM	PART NO.	1 2 3 4 5 DESCRIPTION	QTY.
61	22428-G1	SOUND CONTROL PANEL, GXI/T-804	1
62			
63	18982-G1	LOWER PANEL, PASSENGER SIDE, XI/T-500	1
64	18982-G2	LOWER PANEL, DRIVER'S SIDE, XI/T-500	1
65	18191-G3	LOWER PANEL, PASSENGER SIDE, GXI/T-804	1
66	18191-G4	LOWER PANEL, DRIVER'S SIDE, GXI/T-804	1
67	13437-G3	SCREW, 5/16 - 18 X 1 LG	2
68	11840-G1	SPEEDNUT, 5/16	2
69	16705-G2	SCREW, STAINLESS STEEL, 1/4 - 20 X 3/4 LG.	6
70	00559-G7	WASHER, 1/4	6
71	14390-G4	NUT, 1/4 - 20	6
72			
73	18213-G1	FENDER, PASSENGER SIDE	1
74	18213-G2	FENDER, DRIVER'S SIDE	1
75	18249-G1	BRACE, FENDER	2
76	00414-G6	SCREW, 1/4 - 20 X 3/4 LG	8
77	00559-G7	WASHER, 1/4	8
78	11027-G2	NUT, LOCK, 1/4 - 20	
79			
80	22224-G1	ТВІМ	2
81	16705-G1	SCREW, 1/4 - 20 X 1 LG	4
82	14776-G1	"J" NUT, 1/4 - 20	
83	14382-G1	STRIP, NOISE SUPPRESSOR	
84	:		
85	23800-G2	BUMPER, REAR	1
86			-
87			
88	22282-G1	REAR SHIELD, TAILLIGHT MOUNTING, XI-500	1
89	19876-G1	REAR SHIELD	
90	22291-G1	REAR SHIELD, TAILLIGHT MOUNTING, GXI-804	

BODY AND ASSOCIATED PARTS

THE USE OF NON UL PARTS WILL VOID ANY UL LISTING.

When ordering parts, please specify the model and serial number of the product. * Indicates a component that is not available as an individual part.

G** Indicates consult Customer Service Department for additional information.

ITEM	PART NO.	1 2 3 4 5 DESCRIPTION	QTY.
91	11027-G2	NUT, LOCK, 1/4 - 20	. 2
92	13437-G9	SCREW, 1/4 - 20 X 3/4 LG	. 2
93			
94	25457-G2	BATTERY RACK, PASSENGER SIDE	. 1
9 5	25457-G3	BATTERY RACK, DRIVER'S SIDE	. 1
96			
97			
98	22888-G3	VINYL BUMPER BODY TRIM, FRONT AND SIDE	1
99			
100	22273-G1	VINYL BUMPER BODY TRIM, BACK OF COWL	1
101	17203-G4	DASH VINYL BUMPER BODY TRIM, XI-500	. 1
102	17203-G9	DASH VINYL BUMPER BODY TRIM, XT-500, GXI/T-804	. 1
103	15058-G2	RIVET	. 4
104			
105	24620-G3	TRIM, FLOORMAT (CUT TO LENGTH)	2
106			
107	18436-G1	RIVET	8
108	22223-G1	TRIM, ROCKER PANEL, PASSENGER SIDE	. 1
109	22223-G2	TRIM, ROCKER PANEL, DRIVER' S SIDE	. 1
110	00827-G8	BOLT, CARRIAGE, STAINLESS STEEL, 1/4 - 20 X 1 LG	2
111		· · · · ·	
112	00891-G2	NUT, LOCK, 1/4 - 20	. 4
113			
114	17117-G2	DECAL AND PLATE ASSEMBLY (INCLUDES ITEMS 115, 116) XI-500	. 1
115	*	PANEL, MOUNTING PLATE	. 1
116	23446-G1	LABEL, OPERATING INSTRUCTIONS	. 1
117	15058-G2	RIVET	. 3
118			
119			
120	25091-G2	FLOORMAT (WITH HOLES FOR BATTERY CHARGER) XI-500	. 1

BODY AND ASSOCIATED PARTS Electric/Gasoline Vehicle

THE USE OF NON UL PARTS WILL VOID ANY UL LISTING.

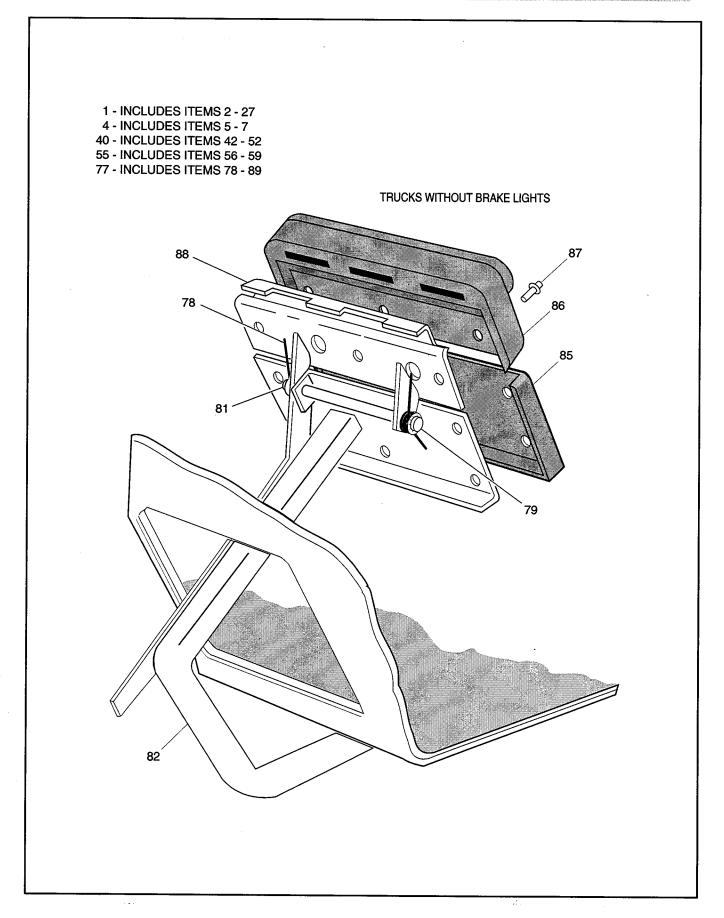
When ordering parts, please specify the model and serial number of the product. * Indicates a component that is not available as an individual part.

G** Indicates consult Customer Service Department for additional information.

ITEM	PART NO.	1 2 3 4 5 DESCRIPTION	QTY.
121	25091-G1	FLOORMAT	1
122			
123	26437-G1	SCUFF GUARD, SEAT WRAP	1
124			
125	26570-G**	CENTER CONSOLE (INCLUDES ITEM 126) SPECIFY MODEL WHEN ORDERING	1
126	*	LABEL, SAFETY	1
127	18436-G1	RIVET	4
128	00559-G7	WASHER, 1/4	2
129			
130	23692-G5	SEAT WRAP, GXI/T-804 TUFF 1 ONLY	1
131	20271-G2	HOLE PLUG, GXI/T-804 TUFF 1 ONLY	1



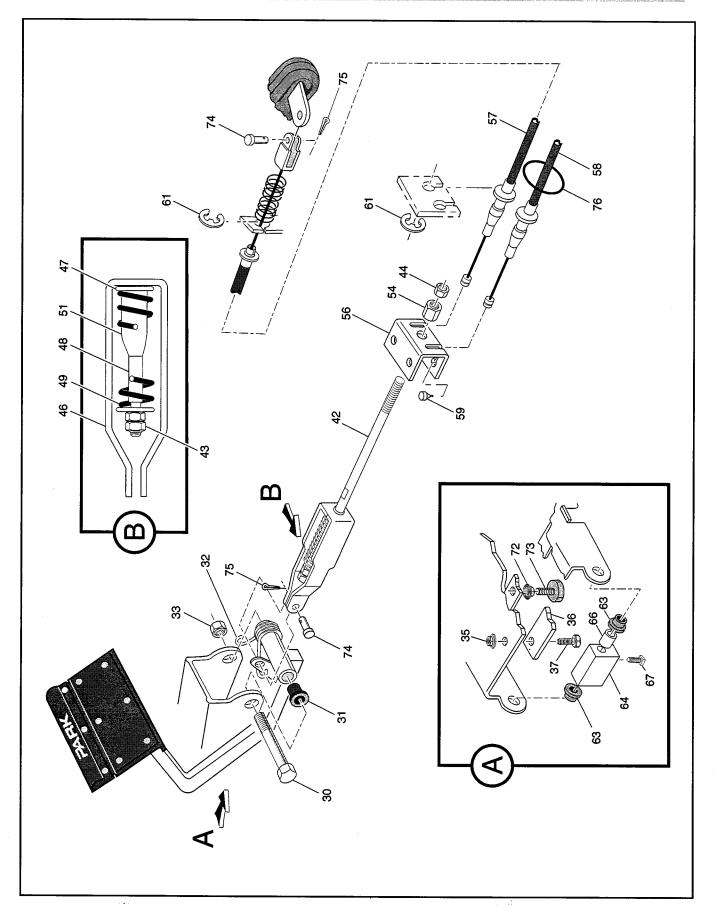
Electric Vehicle



Electric Vehicle

BRAKE LINKAGE

Electric Vehicle



Service Parts Manual

THE USE OF NON UL PARTS WILL VOID ANY UL LISTING.

ITEM	PART NO.	1 2 3 4 5 DESCRIPTION	QT
1	27581-G01	BRAKE PEDAL ASSEMBLY (INCLUDES ITEMS 2 - 27) TRUCKS WITH BRAKE LIGHTS	. 1
2	*	PEDAL, BRAKE	1
3	*	PEDAL, PARK BRAKE	1
4	27843-G01	BRAKE/PARK BRAKE PEDAL PAD KIT (INCLUDES ITEMS 5 - 7)	1
5	*	PAD, BRAKE PEDAL	1
6	*	PAD, PARK BRAKE	. 1
7	15766-G1	RIVET, 3/8 x 15/32 LG	. 9
8			
9	*	PLATE, BRAKE PEDAL	. 1
10	15932-G2	PIN, PARK BRAKE PEDAL	. 1
11	11737-G1	SPRING, TORSION, PARK BRAKE	2
12	12064-G1	PUSHNUT, 5/16	1
13	00737-G8	SCREW, #10 - 24 X 1 LG.	4
14	00739-G1	NUT, RUBBER, #10 - 24	2
15	22362-G3	STANDOFF, BRAKE PEDAL	2
16	27137-G01	SPRING, CONICAL	. 2
17	11098-G7	NUT, LOCK, #10 - 24	. 2
18	10606-G8	SWITCH, MICRO	1
19	00645-G2	SCREW, #6 - 32 X 1 1/4 LG	2
20	00559-G3	WASHER, #6	2
21	00565-G3	WASHER, LOCK, #6	2
22	00525-G5	NUT, #6 - 32	. 2
23	*	SCREW, BRASS	2
24	00567-G3	WASHER, LOCK, #6	6
25	14628-G1	TAB, FASTON, 5/16 X 5/16 LG	. 2
26	22447-G1	WIRE HARNESS, BRAKE	. 1
27	17618-G1	NYLON CLAMP	. 3
28			
29			

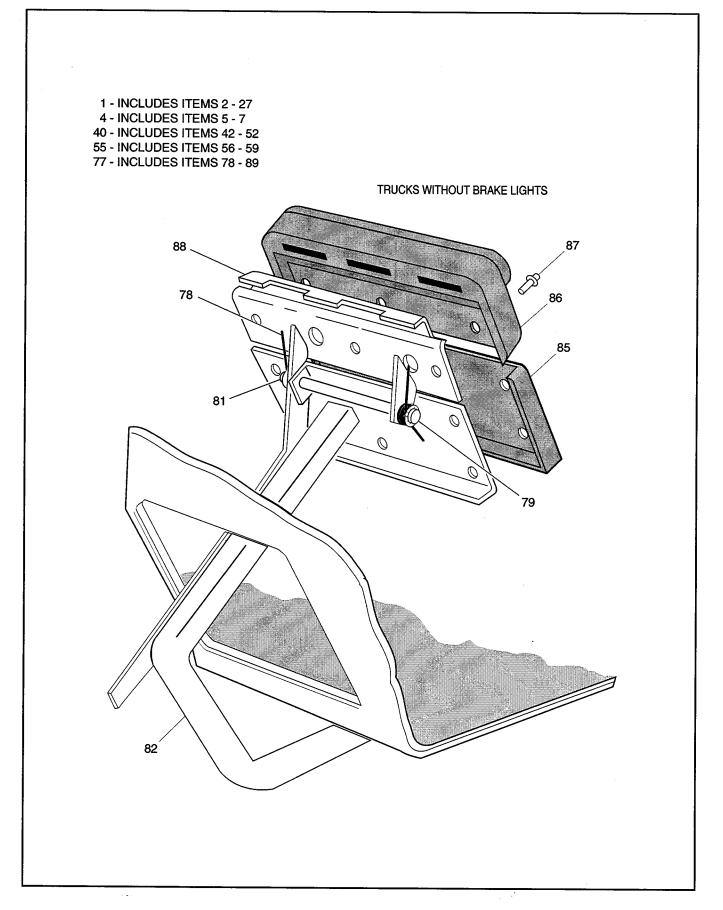
Electric Vehicle

THE USE OF NON UL PARTS WILL VOID ANY UL LISTING.

ITEM	PART NO.	1 2 3 4 5 DESCRIPTION	QTY.
30	14158-G01	BOLT, SHOULDER, 3/8 - 16 X 3 LG	1
31	11079-G1	BUSHING, FLANGED	2
32	25292-G1	SPRING, TORSION	1
33	13521-G4	NUT, LOCK, 3/8 - 16	1
34			
35	11027-G2	NUT, LOCK, 1/4 - 20	2
36	70080-G01	CATCH BRACKET, PARK BRAKE	1
37	00414-G6	BOLT, 1/4 - 20 X 3/4 LG.	2
38			
39			
40	70272-G02	COMPENSATOR ASSEMBLY (INCLUDES ITEMS 42 - 54)	1
41			
42	25882-G03	ROD, LINK	1
43			
44	11098-G9	NUT, LOCK, 5/16 - 24	1
45			
46	27330-G01	YOKE, BRAKE	1
47	15121-G1	WASHER, 3/8	
48	23061-G2	TUBE	
49	23463-G1	SPRING, COMPRESSION	
50		· · · · ·	
51	17979-G1	BUSHING, ACCELERATOR ROD	1
52			
53			
54	00963-G01	NUT, SPHERICAL, 5/16 - 24	1
55	70273-G01	EQUALIZER AND BRAKE CABLE ASSEMBLY (INCLUDES ITEMS 56 - 59)	
56	28082-G01	BRACKET, EQUALIZER	
57	*	CABLE, BRAKE, PASSENGER SIDE	
58	*	CABLE, BRAKE DRIVER'S SIDE	
59	28083-G01	BUMPER, BRAKE COMPENSATOR	

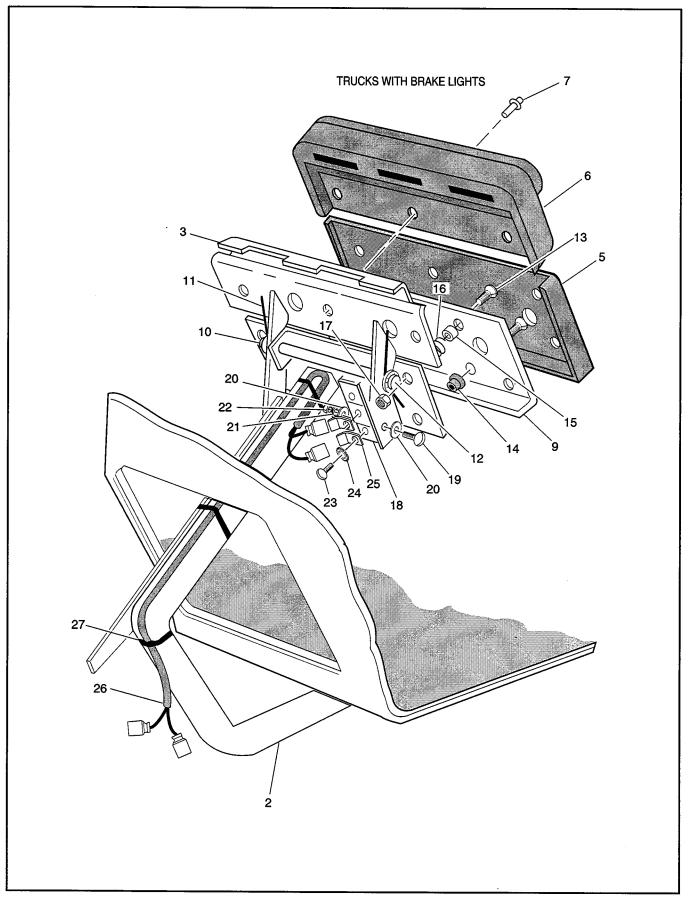
THE USE OF NON UL PARTS WILL VOID ANY UL LISTING.

ITEM	PART NO.	1 2 3 4 5 DESCRIPTION	QTY.
60			
61	12305-G1	RING, RETAINING	4
62			
63	10097-G6	BEARING, FLANGED	2
64	25103-G1	CAM, KICK-OFF	1
65			
66	14134-G4	SPACER	. 1
67	00491-G4	SETSCREW, 1/4 - 20 X 1/2 LG	2
68			
69			
70			
71			
72	11027-G1	NUT, LOCK, 5/16 - 18	1
73	70113-G01	ADJUSTABLE BUMPER	1
74	10386-G3	PIN, CLEVIS, 5/16 X 15/16 LG.	3
75	10387-G3	PIN, COTTER, 3/32 X 3/4 LG	5
76	12416-G1	NYLON CLAMP	2
77	27580-G01	BRAKE PEDAL ASSEMBLY (INCLUDES ITEMS 78 - 88) TRUCKS WITHOUT BRAKE LIGHTS	. 1
78	25292-G1	SPRING, TORSION PARK BRAKE	2
79	12064-G1	PUSHNUT, 5/16	. 1
80		· · · · ·	
81	15932-G2	PIN, PARK BRAKE	. 1
82	*	BRAKE PEDAL	. 1
83			
84	27843-G01	BRAKE/PARK BRAKE PEDAL PAD KIT (INCLUDES ITEMS 85 - 87)	. 1
85	*	PAD, BRAKE PEDAL	. 1
86	*	PAD, PARK BRAKE PEDAL	
87	15766-G1	RIVET, 3/8 X 15/32 LG	
88	*	PARK BRAKE PEDAL	

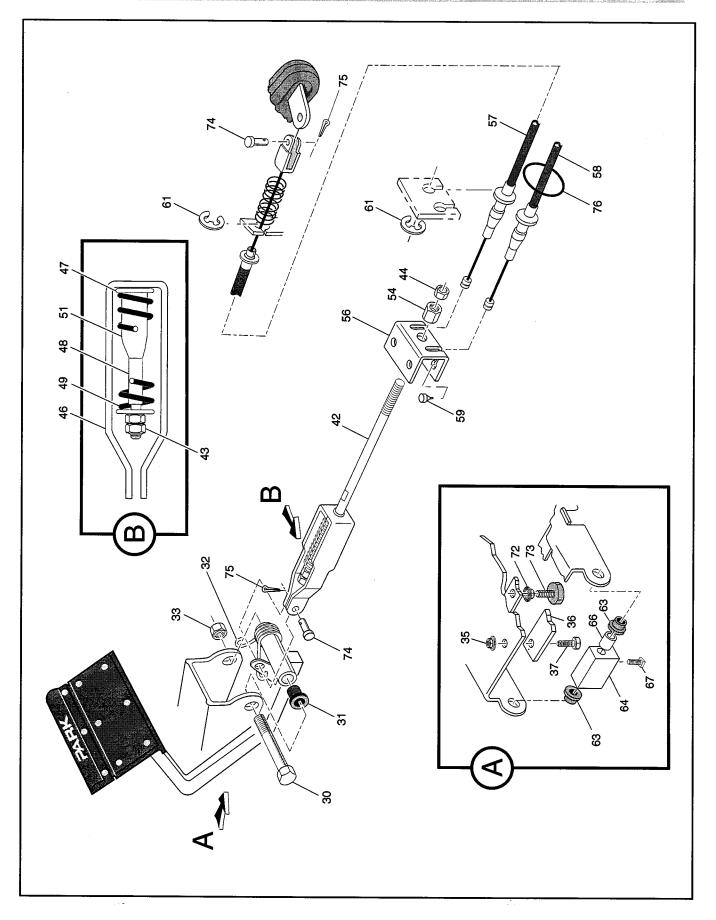


Gasoline Vehicle

BRAKE LINKAGE



Gasoline Vehicle



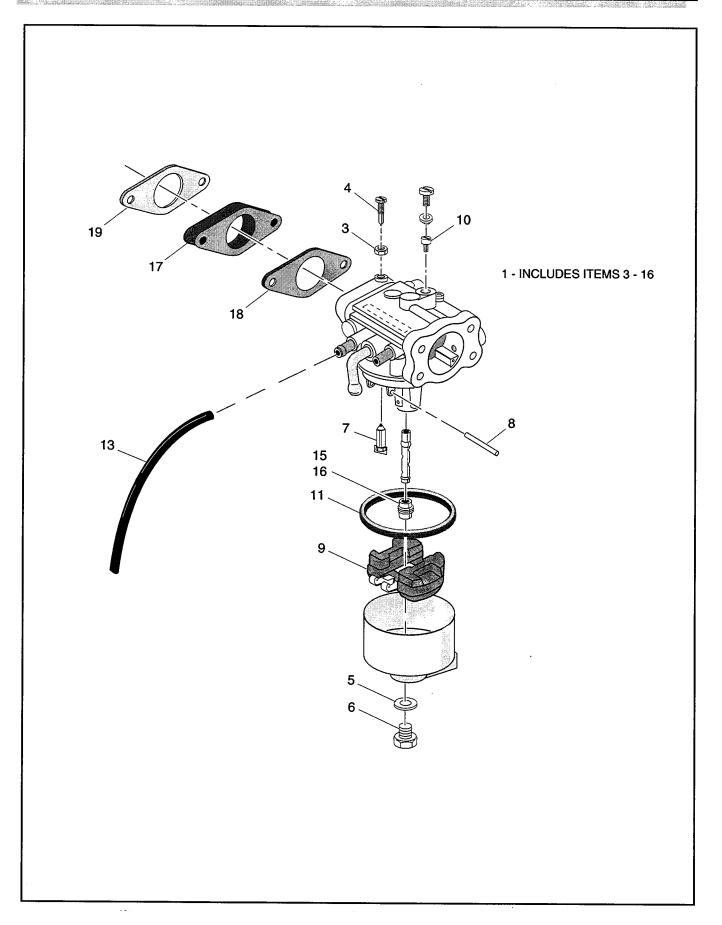
Service Parts Manual

ITEM	PART NO.	1 2 3 4 5 DESCRIPTION	QTY
1	27581-G01	BRAKE PEDAL ASSEMBLY (INCLUDES ITEMS 2 - 27) TRUCKS WITH BRAKE LIGHTS	1
2	*	PEDAL, BRAKE	1
3	*	PEDAL, PARK BRAKE	1
4	27843-G01	BRAKE/PARK BRAKE PEDAL PAD KIT (INCLUDES ITEMS 5 - 7)	1
5	*	PAD, BRAKE PEDAL	1
6	*	PAD, PARK BRAKE	1
7	15766-G1	RIVET, 3/8 x 15/32 LG.	9
8			
9	*	PLATE, BRAKE PEDAL	1
10	15932-G2	PIN, PARK BRAKE PEDAL	1
11	11737-G1	SPRING, TORSION, PARK BRAKE	2
12	12064-G1	PUSHNUT, 5/16	1
13	00737-G8	SCREW, #10 - 24 X 1 LG.	4
14	00739-G1	NUT, RUBBER, #10 - 24	2
15	22362-G3	STANDOFF, BRAKE PEDAL	2
16	27137-G01	SPRING, CONICAL	2
17	11098-G7	NUT, LOCK, #10 - 24	2
18	10606-G8	SWITCH, MICRO	1
19	00645-G2	SCREW, #6 - 32 X 1 1/4 LG.	2
20	00559-G3	WASHER, #6	2
21	00565-G3	WASHER, LOCK, #6	2
22	00525-G5	NUT, #6 - 32	2
23	*	SCREW, BRASS	2
24	00567-G3	WASHER, LOCK, #6	6
25	14628-G1	TAB, FASTON, 5/16 X 5/16 LG	2
26	22447-G1	WIRE HARNESS, BRAKE	1
27	17618-G1	NYLON CLAMP	3
28			-
29			
29			

ITEM	PART NO.	1 2 3 4 5 DESCRIPTION	QTY.
30	70096-G01	BOLT, SHOULDER, 3/8 - 16 X 3 LG	. 1
31	11079-G1	BUSHING, FLANGED	
32	70138-G01	SPRING, TORSION	1
33	12262-G1	NUT, LOCK, 3/8 - 16	1
34			
35	11027-G2	NUT, LOCK, 1/4 - 20	2
36	70080-G01	CATCH BRACKET, PARK BRAKE	1
37	00414-G6	BOLT, 1/4 - 20 X 3/4 LG.	2
38			
39			
40	70272-G03	COMPENSATOR ASSEMBLY (INCLUDES ITEMS 42 - 54)	1
41			
42	25882-G03	ROD, LINK	1
43			
44	11098-G9	NUT, LOCK, 5/16 - 24	1
45			
46	27330-G01	YOKE, BRAKE	1
47	15121-G1	WASHER, 3/8	
48	23061-G2	ТИВЕ	1
49	23463-G1	SPRING, COMPRESSION	
50			
51	17979-G1	BUSHING, ACCELERATOR ROD	1
52			
53			
54	00963-G01	NUT, SPHERICAL, 5/16 - 24	1
55	70273-G02	EQUALIZER AND BRAKE CABLE ASSEMBLY (INCLUDES ITEMS 56 - 59)	
56	28082-G01	BRACKET, EQUALIZER	
57	*	CABLE, BRAKE, PASSENGER SIDE	
58	*	CABLE, BRAKE DRIVER'S SIDE	
59	28083-G01	BUMPER, BRAKE COMPENSATOR	

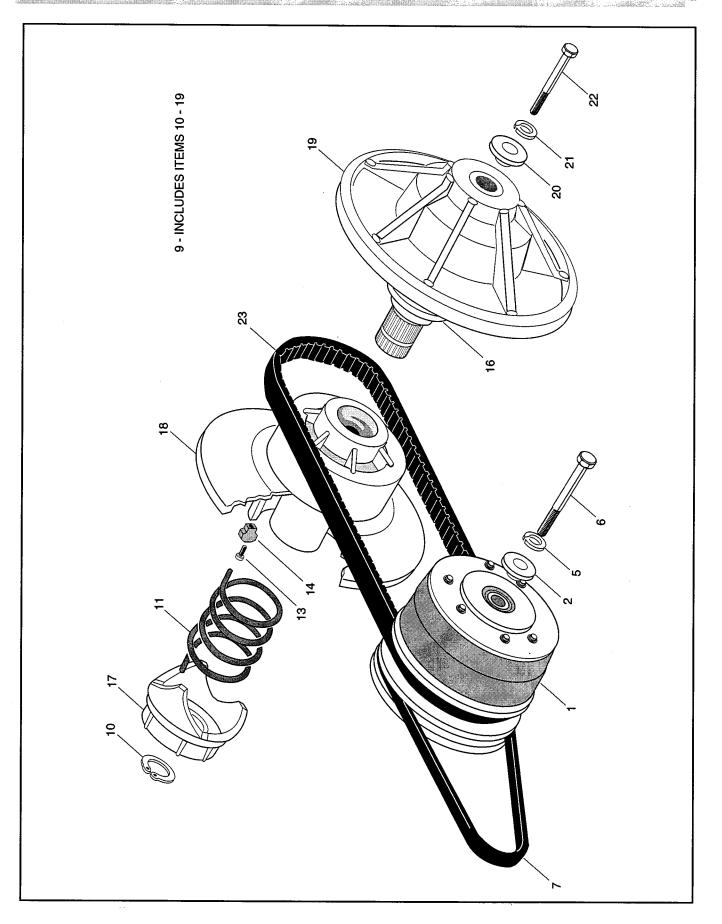
ITEM	PART NO.	1 2 3 4 5 DESCRIPTION	QTY.
60			
61	12305-G1	RING, RETAINING	4
62			
63	10097-G6	BEARING, FLANGED	2
64	25103-G1	CAM, KICK-OFF	1
65			
66	14134-G4	SPACER	. 1
67	00491-G4	SETSCREW, 1/4 - 20 X 1/2 LG	. 2
68			
69			
70			
71			
72	11027-G1	NUT, LOCK, 5/16 - 18	1
73	70113-G01	ADJUSTABLE BUMPER	
74	10386-G3	PIN, CLEVIS, 5/16 X 15/16 LG.	
75	10387-G3	PIN, COTTER, 3/32 X 3/4 LG	5
76	12416-G1	NYLON CLAMP	
77	27580-G01	BRAKE PEDAL ASSEMBLY (INCLUDES ITEMS 78 - 88) TRUCKS WITHOUT BRAKE LIGHTS	. 1
78	25292-G1	SPRING, TORSION PARK BRAKE	2
79	12064-G1	PUSHNUT, 5/16	
80			
81	15932-G2	PIN, PARK BRAKE	. 1
82	*	BRAKE PEDAL	
83			-
84	27843-G01	BRAKE/PARK BRAKE PEDAL PAD KIT (INCLUDES ITEMS 85 - 87)	. 1
85	*	PAD, BRAKE PEDAL	. 1
86	*	PAD, PARK BRAKE PEDAL	1
87	15766-G1	RIVET, 3/8 X 15/32 LG	. 9
88	*	PARK BRAKE PEDAL	

CARBURETOR



ITEM	PART NO.	1 2 3 4 5 DESCRIPTION	QTY.
1	26645-G01	CARBURETOR ASSEMBLY (INCLUDES ITEMS 3 - 16)	1
2			
3	26847-G01	NUT, PILOT SCREW	2
4	26835-G01	SCREW, PILOT	. 1
5	26838-G01	GASKET, BOWL SCREEN	. 1
6	26839-G01	SCREW, BOWL	1
7	26647-G01	VALVE, NEEDLE	1
8	26840-G01	PIN, FLOAT	. 1
9	26648-G01	FLOAT	. 1
10	26649-G01	JET, PILOT (#48)	1
11	26843-G01	GASKET, FLOAT BOWL	. 1
12			
13	26650-G01	TUBE, CARBURETOR VENT	2
14			
15	26646-G02	JET, MAIN (#84)	. 1
16	26646-G03	JET, MAIN (#76) HIGH ALTITUDE - ABOVE 5,000 FEET	. 1
17	26637-G01	INSULATOR, CARBURETOR	. 1
18	26725-G01	GASKET, CARBURETOR MOUNT	. 1
19	26726-G01	GASKET, CARBURETOR MOUNT	. 1
1			

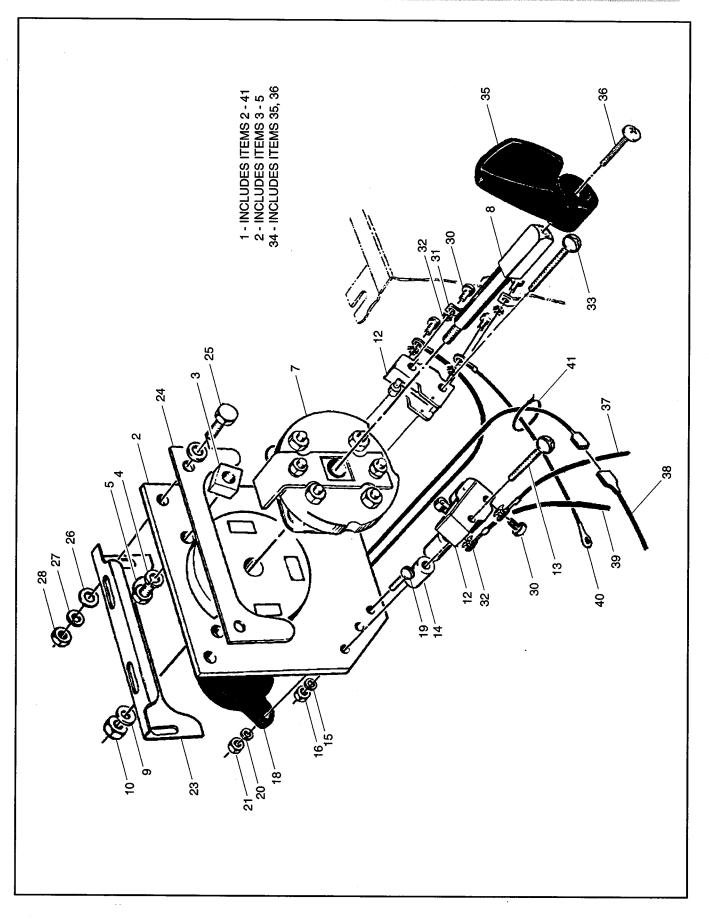
CLUTCHES



ITEM	PART NO.	1 2 3 4 5 DESCRIPTION	QTY.
1	26952-G01	DRIVE CLUTCH	. 1
2	23213-G1	WASHER, PILOT	. 1
3			
4			
5	00566-G2	WASHER, LOCK, 7/16	. 1
6	00473-G9	BOLT, 7/16 - 20 X 6 1/2 LG	. 1
7	26414-G01	BELT, STARTER / GENERATOR	. 1
8			
9	26301-G02	DRIVEN CLUTCH ASSEMBLY (INCLUDES ITEMS 10 - 19)	. 1
10	27270-G01	RETAINING RING, HEAVY DUTY	. 1
11	26304-G01	SPRING, COMPRESSION	. 1
12			
13	00979-G01	SCREW, #10 - 24	. 3
14	26479-G01	RAMP BUTTON	. 3
15			
16	24600-G1	WASHER, SPACER	1
17	*	САМ	1
18	*	SHEAVE, MOVABLE	1
19	*	SHEAVE AND POST	1
20	22496-G1	WASHER, RETAINING	1
21	00565-G8	WASHER, LOCK, 5/16	1
22	00441-G8	BOLT, 5/16 - 18 X 4 LG	1
23	27077-G02	BELT, DRIVE	1
24	**	PULLER, DRIVE CLUTCH	. AR
		** SEE SERVICE ACCESSORIES AND SPECIAL TOOLS	

DIRECTION SELECTOR

Electric Vehicle



Electric Vehicle

DIRECTION SELECTOR

THE USE OF NON UL PARTS WILL VOID ANY UL LISTING.

ITEM	PART NO.	1 2 3 4 5 DESCRIPTION	QTY.
1	32911-G1	DIRECTION SELECTOR (INCLUDES ITEMS 2 - 41)	. 1
2	14651-G1	CONTACT BOARD ASSEMBLY (INCLUDES ITEMS 3 - 5)	. 1
3	24940-G1	STOP	. 2
4	00565-G7	WASHER, LOCK, 1/4	2
5	00414-G6	SCREW, 1/4 - 20 X 3/4 LG	2
6			
7	12835-G1	CAM, DIRECTION SELECTOR	1
8	19470-G1	SHAFT, DIRECTION SELECTOR	. 1
9	00560-G1	WASHER, 3/8	1
10	14390-G1	NUT, LOCK, 3/8 - 24	1
11			
12	10606-G4	SWITCH, MICRO	2
13	00139-G6	SCREW, #6 - 32 X 1 3/4 LG	2
14	12806-G1	SPACER, MICRO SWITCH	2
15	00565-G3	WASHER, LOCK, #6	. 4
16	00525-G5	NUT, #6 - 32	4
17			
18	17940-G1	BUZZER, REVERSE WARNING	. 1
19	00138-G5	SCREW, #6 - 32 X 5/8 LG	. 2
20	00565-G3	WASHER, LOCK, #6	2
21	00525-G5	NUT, #6 - 32	2
22			
23	30278-G1	BRACKET, MOUNTING	. 1
24	15461-G1	SUPPORT, BRACKET MOUNTING	. 1
25	00414-G8	SCREW, 1/4 - 20 X 1 LG.	2
26	00559-G7	WASHER, 1/4	4
27	00565-G7	WASHER, LOCK, 1/4	
28	00532-G1	NUT, 1/4 - 20	2
29			
30	*	SCREW, BRASS	. 4

THE USE OF NON UL PARTS WILL VOID ANY UL LISTING.

When ordering parts, please specify the model and serial number of the product. * Indicates a component that is not available as an individual part.

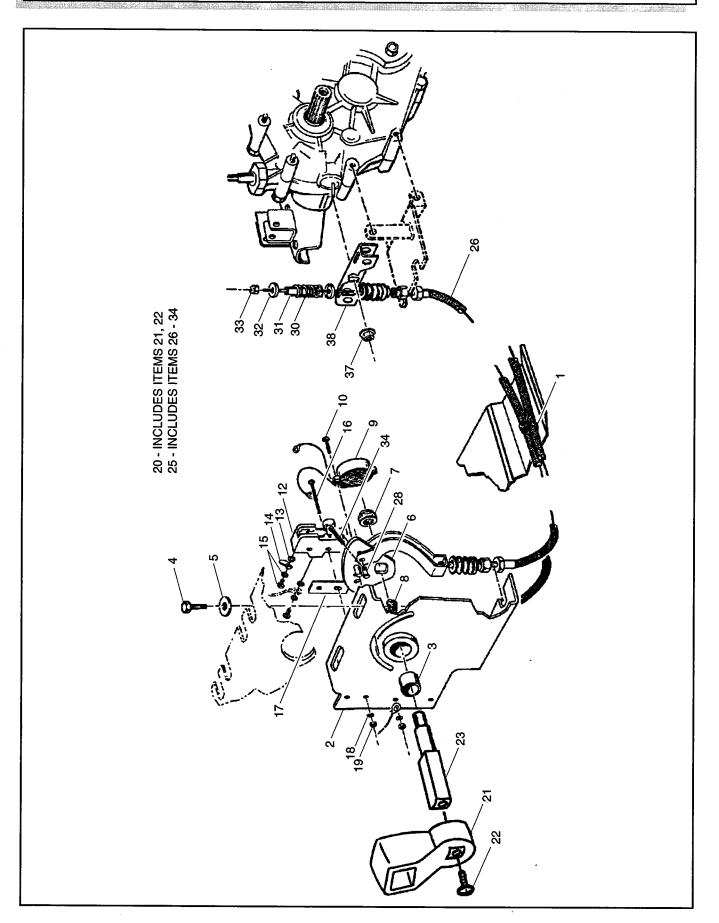
G** Indicates consult Customer Service Department for additional information.

ITEM	PART NO.	1 2 3 4 5 DESCRIPTION	QTY.
31	14628-G1	TAB, FASTON	2
32	00567-G3	WASHER, LOCK, #6	4
33	00139-G9	SCREW, #6 - 32 X 1 3/4 LG	2
34	20325-G1	DIRECTION SELECTOR HANDLE KIT (INCLUDES ITEMS 35, 36)	1
35	19886-G1	HANDLE, DIRECTION SELECTOR	1
36	00740-G4	SCREW, #10 - 32 X 1/2 LG	1
37	14619-G2	WIRE	1
38	21743-G1	WIRE	1
39	23862-G2	WIRE	1
40	23645-G1	WIRE	1
41	17618-G1	CLAMP, NYLON	3

.

DIRECTION SELECTOR

DIRECTION SELECTOR



Service Parts Manual

ITEM	PART NO.	1 2 3 4 5 DESCRIPTION	QTY.
1	17618-G1	CLAMP, NYLON	. 1
2	25684-G01	BRACKET, DIRECTION SELECTOR	. 1
3	25664-G1	BUSHING	. 1
4	00414-G6	SCREW, 1/4 - 20 X 3/4 LG	. 2
5	00559-G7	WASHER, 1/4	. 2
6	25745-G01	CAM, DIRECTION SELECTOR	. 1
7	14390-G1	NUT, 3/8 - 24	. 1
8	11027-G2	NUT, LOCK, 1/4 - 20	. 2
9	17940-G1	BUZZER	. 1
10	00138-G4	SCREW, #6 - 32 X 1/2 LG	. 2
11			
12	10606-G1	SWITCH, MICRO	. 1
13	00567-G3	WASHER, LOCK,	. 2
14	14628-G1	TAB, FASTON	. 1
15	13514-G1	SCREW AND WASHER ASSEMBLY	. 2
16	00139-G2	SCREW, 1/8 X 1 1/4 LG	. 2
17	27151-G01	SPACER, MICRO SWITCH	. 1
18	00565-G3	WASHER, LOCK, #6	. 4
19	00525-G5	NUT, #6 - 32	1 1
20	20325-G2	DIRECTION SELECTOR KIT (INCLUDES ITEMS 21, 22)	. 1
21	71905-G01	KNOB, PLASTIC	. 1
22	00704-G4	SCREW, #10 - 32 X 1/2 LG	. 1
23	27537-G01	SHAFT, DIRECTION SELECTOR	. 1
24			
25	27170-G01	CABLE KIT (INCLUDES ITEMS 26 - 35)	1
26	25691-G02	CABLE, SHIFTER CONTROL, GXI/T-804 MODELS ONLY	I I
27			
28	23176-G1	PIN, CLEVIS	2
29			
30	27764-G01	SPRING, SHIFTER CABLE	. 2

DIRECTION SELECTOR

Gasoline Vehicle

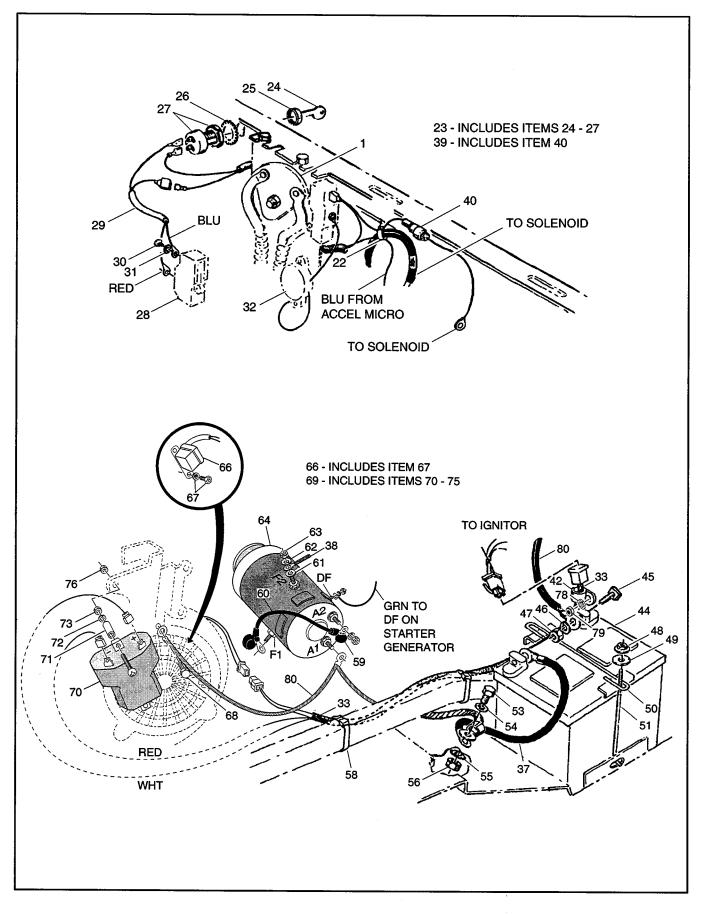
ITEM	PART NO.	1 2 3 4 5 DESCRIPTION	QTY.
31	23726-G5	SPACER, SHIFTER	2
32	25727-G01	WASHER, CUP	4
33	11098-G7	NUT, LOCK, #10 - 24	2
34	10387-G8	PIN, COTTER	2
35			
36			
37	26830-G01	NUT, SHIFTER LEVER	1
38	25946-G01	LEVER, SHIFTER	1
		· · · ·	

Gasoline Vehicle

DIRECTION SELECTOR

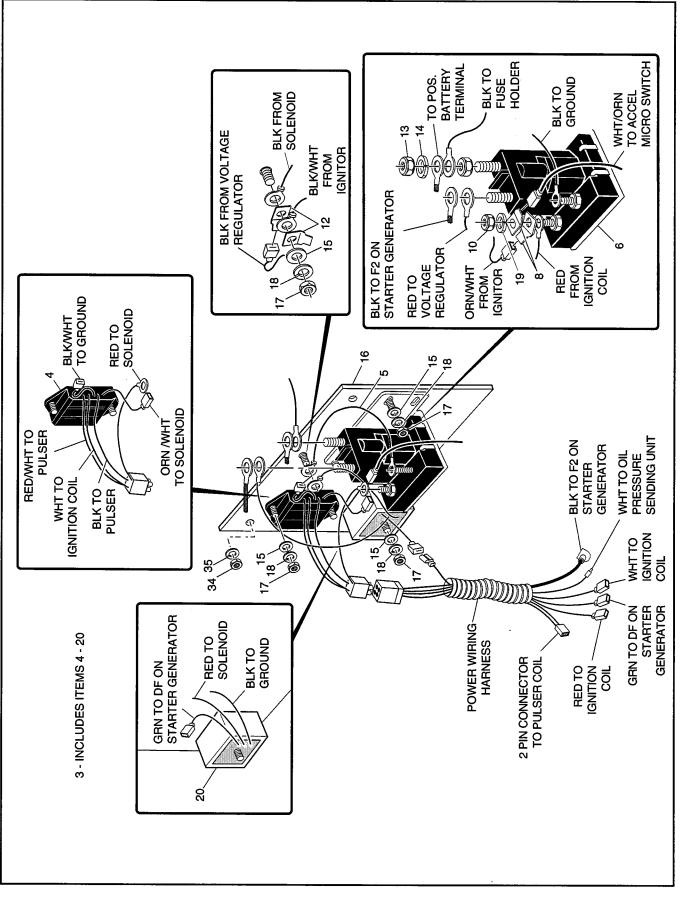
EZZ G I TEXTRON

ELECTRICAL SYSTEM

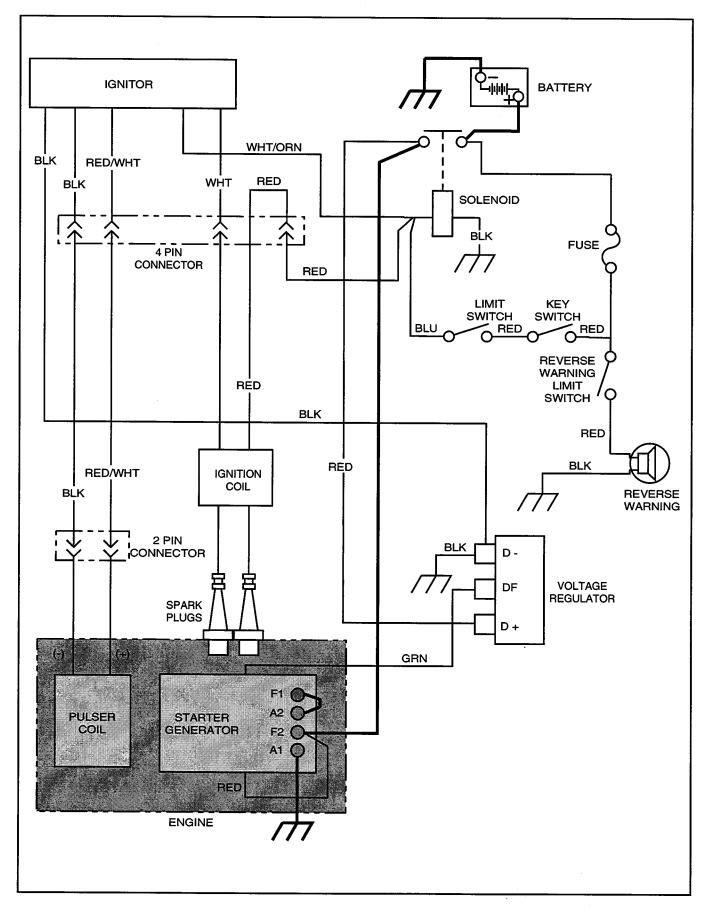


Gasoline Vehicle

ELECTRICAL SYSTEM



ELECTRICAL SYSTEM



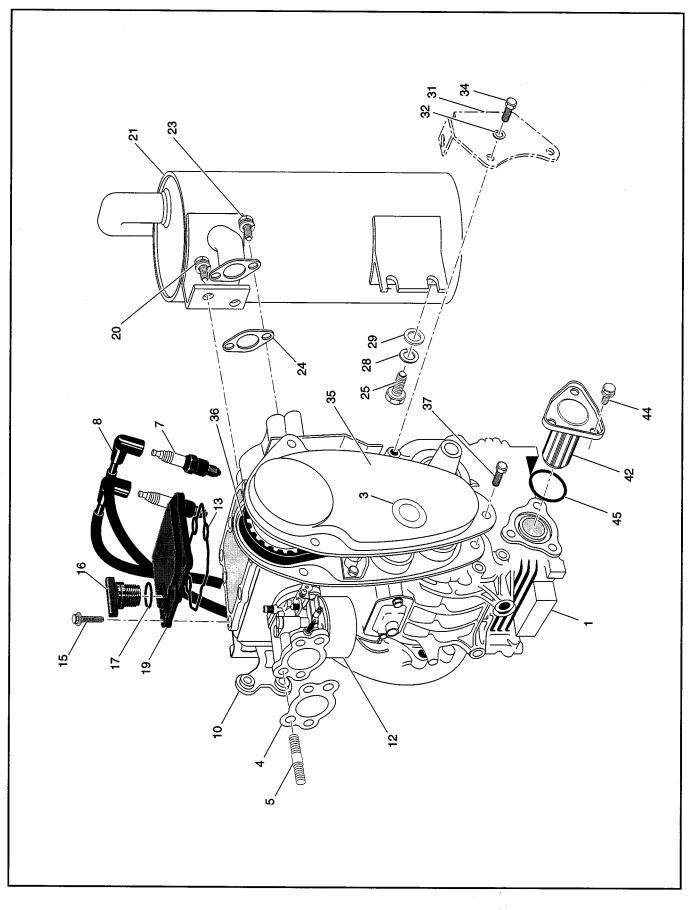
ITEM	PART NO.	1 2 3 4 5 DESCRIPTION	QTY.
1	XXXXX-XX	DIRECTION SELECTOR (SEE SECTION H FOR PART NUMBER AND QUANTITY)	. x
2			
3	27740-G02	ELECTRICAL PLATE ASSEMBLY (INCLUDES ITEMS 4 - 20)	. 1
4	27746-G01	IGNITOR	. 1
5	25978-G56	WIRE	. 1
6	27153-G01	SOLENOID	. 1
7			
8	12914-G1	TAB, FASTON	. 2
9			
10	*	NUT, #10 - 32	. 2
11			
12	12914-G2	TAB, FASTON	. 2
13	*	NUT, 5/16 - 24	2
14	*	WASHER, LOCK, 5/16	2
15	00650-G7	WASHER, 1/4	. 6
16	*	PLATE, ELECTRICAL	. 1
17	00532-G1	NUT, 1/4 - 20	6
18	00565-G7	WASHER, LOCK, 1/4	. 6
19	*	WASHER, LOCK, #10	2
20	27739-G01	VOLTAGE REGULATOR	. 1
21			
22	17618-G1	CLAMP, NYLON	. 1
23	17421-G1	IGNITION SWITCH ASSEMBLY (INCLUDES ITEMS 24 - 27 AND ADDITIONAL PUSH ON TERMINALS)	1
24	17063-G1	KEY, IGNITION	
25	17137-G1	NUT, 3/4	
26	00568-G6	WASHER, LOCK, 3/4	
27	*	SWITCH, IGNITION	
28	XXXXX-XX	SWITCH, MICRO (SEE SECTION A FOR PART NUMBER AND QUANTITY)	

ITEM	PART NO.	1 2 3 4 5 DESCRIPTION	Ω ΤΥ
29	25932-G01	HARNESS, WIRING	. 1
30	13514-G1	SCREW, BRASS, #6 - 32 X 1/4 LG	. 2
31	00567-G3	WASHER, LOCK, #6	. 2
32	XXXXX-XX	REVERSE WARNING BUZZER (SEE SECTION H FOR PART NUMBER AND QUANTITY)	. x
33	26583-G01	WIRING HARNESS, JUMPER	
34	00532-G1	NUT, LOCK, 1/4 - 20	. 4
35	00565-G7	WASHER, LOCK, 1/4	. 4
36			
37	27044-G02	CABLE, NEGATIVE BATTERY	. 1
38	27062-G01	WIRE HARNESS	. 1
39	18392-G6	FUSE HOLDER ASSEMBLY (INCLUDES ITEM 40)	. 1
40	18392-G6	FUSE, 7 AMP	. 1
41			
42	11845-G5	CLIP, CABLE INSULATED	1
43			
44	24775-G1	BATTERY, 12 VOLT	1
45	12649-G1	BOLT, BATTERY, SQUARE HEAD, 5/16 - 18 X 1 LG	2
46	00993-G01	WASHER, LOCK, SILICON BRONZE, 5/16	2
47	00994-G01	NUT, SILICON BRONZE, 5/16 - 18	2
48	14390-G4	NUT, LOCK, 5/16	2
49	00571-G2	WASHER, 5/16	2
50	18258-G2	RETAINER, BATTERY	1
51	18261-G3	ROD, BATTERY HOLD DOWN	2
52			
53	00414-G5	BOLT, 1/4 - 20 X 1/2 LG	1
54	00660-G7	WASHER, 1/4	1
55	00567-G7	WASHER, LOCK, 1/4	1
56	00532-G1	NUT, 1/4 - 20	1
57			

ITEM	PART NO.	1 2 3 4 5 DESCRIPTION	QTY.
58	17618-G1	CLAMP, NYLON	. 2
59	25682-G1	COVER, TERMINAL	. 3
60	25887-G01	WIRE	1
61	26702-G01	WASHER, 6.5 MM	. 4
62	51400-G1	WASHER, LOCK, 6 MM	. 4
63	13632-G1	NUT, M6 X 1	. 4
64	XXXXX-XX	STARTER/GENERATOR (SEE SECTION AA FOR PART NUMBER AND QUANTITY)	1
65			
66	26651-G02	IGNITION PICKUP ASSEMBLY (INCLUDES ITEM 67)	. 1
67	26707-G01	BOLT AND WASHER ASSEMBLY, M5 X .8 X 10 MM	1
68	26676-G01	SCREW, M6 X 1 X 23 MM	1
69	26652-G01	IGNITION COIL ASSEMBLY (INCLUDES ITEMS 70 - 75)	1
70	*	COIL, IGNITION	1
71	*	SPACER	1
72	*	WASHER, LOCK	. 1
73	*	NUT	1
74	*	SCREW	. 1
75			
76	13632-G1	NUT, M6 X 1	. 2
77	26651-G02	PULSER COIL	. 1
78	00565-G7	WASHER, LOCK, 1/4	4
79	00532-G1	NUT, 1/4 - 20	. 4
80	25972-G35	WIRE, BL- TO GROUND	. 1

.

ENGINE AND MUFFLER



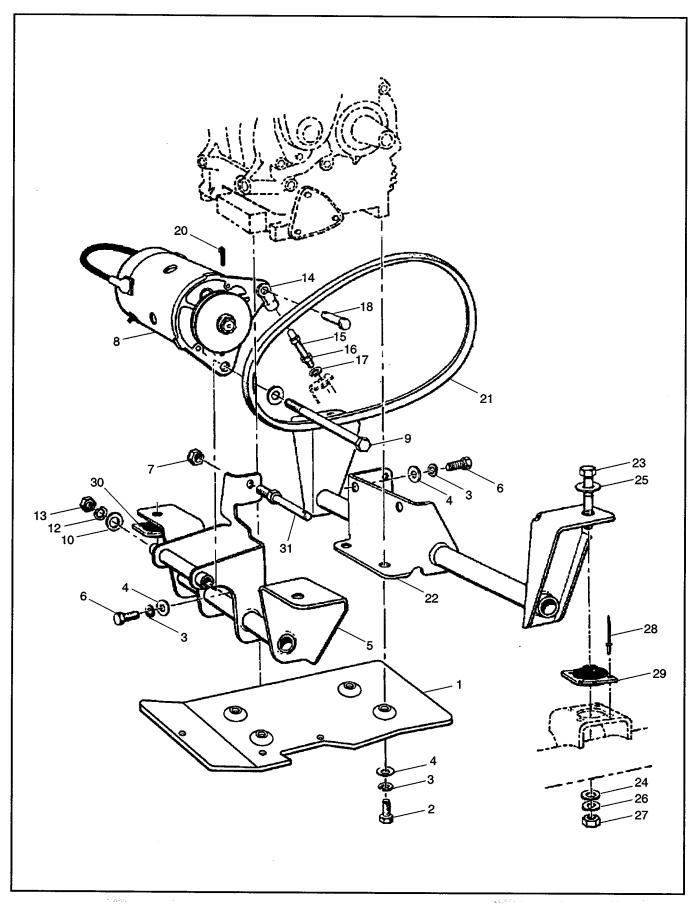
ITEM	PART NO.	1 2 3 4 5 DESCRIPTION	QTY.
1	26700-G01	ENGINE	. 1
2			
3	26631-G01	GROMMET, TIMING BELT COVER	. 1
4	26727-G01	GASKET, CARBURETOR/AIR BOX	. 1
5	26667-G01	STUD	2
6			
7	25523-G02	SPARK PLUG, NGK BP4ES	2
8	26733-G01	SPARK PLUG WIRE SET (2 WITH BOOTS)	1
9			
10	26657-G01	BRACKET, IGNITION COIL	. 1
11			
12	XXXXX-XX	CARBURETOR (SEE SECTION E FOR PART NUMBER AND QUANTITY	x
13	26719-G01	GASKET, VALVE COVER	1
14			
15	26676-G01	BOLT, FLANGED, M6 X 1 X 23 MM LG	6
16	26601-G01	CAP, OIL FILLER	. 1
17	26720-G01	O-RING	. 1
18			
19	26600-G01	COVER, VALVE	. 1
20	25532-G1	BOLT AND WASHER, M8 X 1.25 X 18 MM LG.	2
21	26344-G01	MUFFLER	. 1
22			
23	25532-G1	BOLT AND WASHER, M8 X 1.25 X 18 MM LG	2
24	25531-G1	GASKET, EXHAUST	. 1
25	00438-G8	BOLT, 5/16 - 18 X 1 LG	. 1
26			
27			
28	00565-G8	WASHER, LOCK, 5/16	. 1
29	00642-G8	WASHER, 5/16	1
	1-11-14		

ITEM	PART NO.	12345DESCRIPTION	QTY.
30			
31	25655-G01	BRACKET, PIVOT	. 1
32	00565-G8	WASHER, LOCK, 5/16	2
33			
34	00276-G6	SCREW, 5/16 - 24 X 3/4 LG	2
35	26630-G01	COVER, TIMING BELT	1
36	26626-G01	TIMING BELT	1
37	26678-G01	BOLT, M6 X 1 X 12 MM LG.	3
38			
39			
40			
41			
42	26591-G01	FILTER, OIL	1
43			
44	26680-G01	BOLT AND WASHER, M6 X 1 X 12 MM LG	3
45	26710-G01	O-RING, OIL FILTER	

Gasoline Vehicle

ENGINE AND MUFFLER





ITEM	PART NO.	1 2 3 4 5 DESCRIPTION	QTY.
1	27432-G01	GUARD, ENGINE	. 1
2	00463-G4	BOLT, 7/16 - 14 X 1/2 LG.	. 4
3	00566-G2	WASHER, LOCK, 7/16	8
4	00922-G3	WASHER, 7/16	. 8
5	25674-G01	BRACKET, FRONT ENGINE MOUNTING	. 1
6	00288-G8	BOLT, 7/16 - 14 X 1 LG.	4
7	14390-G1	NUT, LOCK, 3/8 - 24	1
8	XXXXX-XX	STARTER/GENERATOR (SEE SECTION AA FOR PART NUMBER AND QUANTITY)	x
9	00938-G4	BOLT, 1/2 - 13 X 8 LG	1
10	00560-G3	WASHER, 1/2	2
11			
12	00566-G3	WASHER, LOCK, 1/2	1
13	00533-G1	NUT, 1/2 - 13	1
14	25708-G01	YOKE, CLEVIS	1
15	24667-G1	PIN, ADJUSTING	1
16	00532-G6	NUT, 3/8 - 24	1
17	00566-G1	WASHER, LOCK, 3/8	1
18	14443-G3	PIN, CLEVIS, 5/16 X 1 LG	. 1
19			
20	10387-G4	PIN, COTTER	. 1
21	26414-G01	BELT, STARTER/GENERATOR	
22	25675-G01	BRACKET, REAR ENGINE MOUNTING	1
23	00428-G6	BOLT, 3/8 - 16 X 2 3/4 LG	. 4
24	00560-G1	WASHER, 1.25 O.D. X .38 I.D	4
25	15121-G1	WASHER, 1.25 O.D. X .38 I.D. ZINC	2
26	00566-G1	WASHER, LOCK, 3/8	4
27	00550-G5	NUT, LOCK, 3/8 - 16	4
28	14601-G5	RIVET, 3/16 X 13/32 LG	16
29	14137-G1	MOUNT, ISOLATION, 25 LB.	. 2

TEM	PART NO.	1 2 3 4 5 DESCRIPTION	QT
30	14137-G2	MOUNT, ISOLATION, 35 LB.	2
31	XXXXX-XX	PIVOT, FRONT ENGINE MOUNT (SEE SECTION A FOR PART NUMBER AND QUANTITY)	x

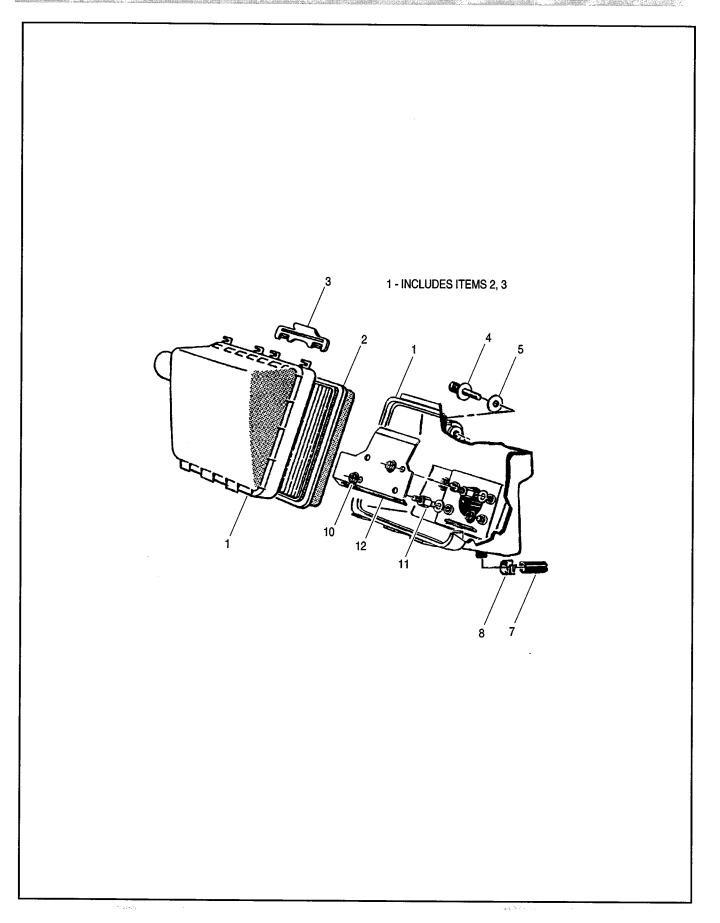
Gasoline Vehicle

ENGINE/STARTER MOUNTING



FILTERED AIR SYSTEM


Gasoline Vehicle



ITEM	PART NO.	tomer Service Department for additional information. 1 2 3 4 5 DESCRIPTION	QTY.
1	26634-G01	AIR CLEANER ASSEMBLY (INCLUDES ITEMS 2, 3)	
2	26855-G01	ELEMENT, AIR CLEANER	
3	26735-G01	CLIP, AIR CLEANER BOX	
4	26671-G01		
5	26701-G01	BOLT AND WASHER, M6 X 1 X 30 MM LG WASHER, 6.5 MM X 20	
6	20701-001		2
7	26602-G01	HOSE BREATHER	_
, 8	18292-G1	HOSE, BREATHER	. 1
9	10292-01	CLAMP, HOSE	2
10	26706-G01	NUT, BAFFLE PLATE, M6 X 1	
11	26679-G01	STUD, BAFFLE PLATE	
12	26729-G01	PLATE, AIR CLEANER BAFFLE	
	20720-001		

FRESH AIR INTAKE

Gasoline Vehicle

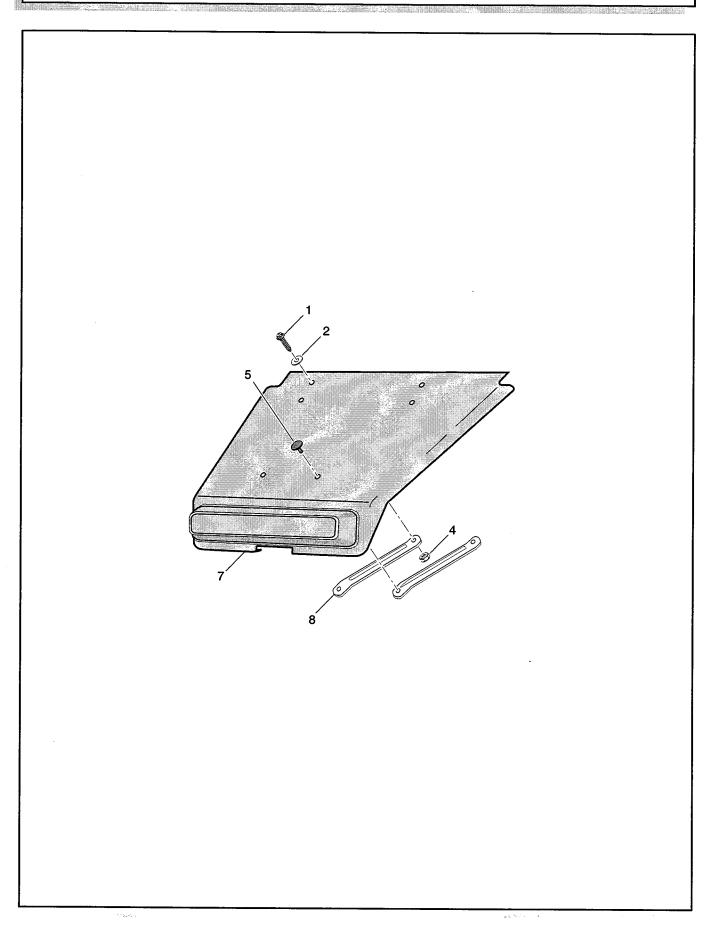


FRESH AIR INTAKE

ITEM	PART NO.	12345DESCRIPTION	QTY.
1			
2	26481-G01	AIRBOX, INTAKE	. 1
3			
4	25560-G02	HOSE, AIR	1
5	17618-G1	CLAMP, NYLON	2
6			
7	14390-G4	NUT, LOCK, 1/4 - 20	1
8	00559-G6	WASHER, #12	2
9			
10	00106-G6	SCREW, SELF TAPPING, #12 - 24 X 3/4 LG	2
11			
12	26412-G01	GASKET, AIR BOX	1
13	26458-G01	BRACKET, AIR BOX SUPPORT	. 1
-			

FRONT SHIELD

Electric/Gasoline Vehicle

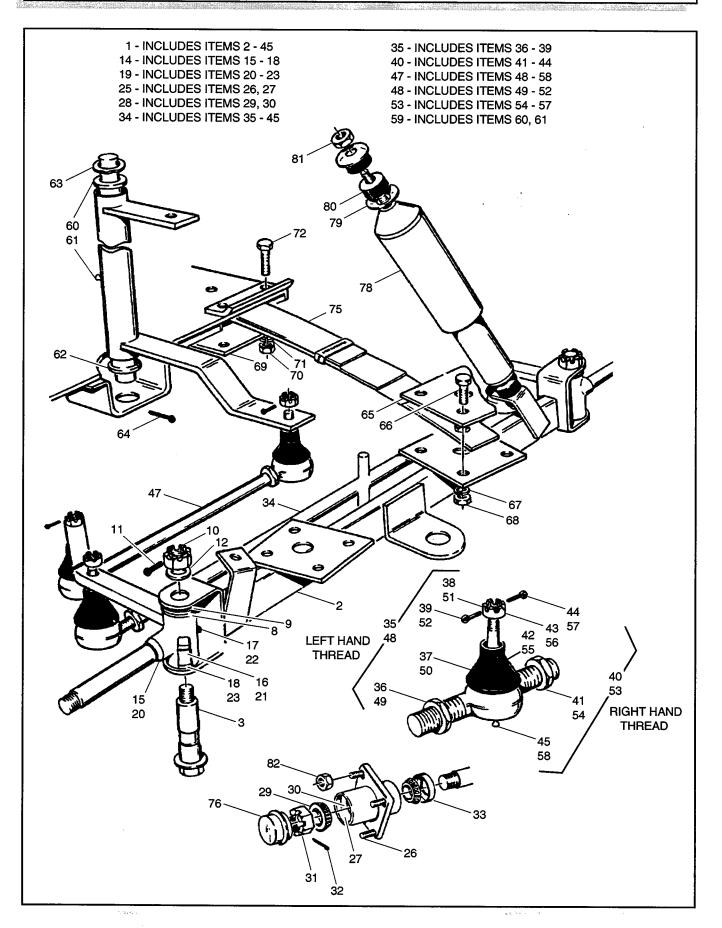


FRONT SHIELD

ITEM	PART NO.	1 2 3 4 5 DESCRIPTION	QTY.
1	00414-G8	SCREW, 1/4 - 20 X 1 LG	. 2
2	00559-G7	WASHER, 1/4	
3			
4	14390-G4	NUT, LOCK, 1/4 - 20	2
5	16816-G2	FASTENER	2
6			
7	27166-G03	SHIELD	1
8	27252-G01	SUPPORT, FRONT SHIELD	2

FRONT SUSPENSION

Electric/Gasoline Vehicle



FRONT SUSPENSION

THE USE OF NON UL PARTS WILL VOID ANY UL LISTING.

ITEM	PART NO.	1 2 3 4 5 DESCRIPTION	QTY.
1	25840-G02	FRONT AXLE ASSEMBLY (INCLUDES ITEMS 2 - 45)	. 1
2	23918-G2	AXLE	1
3	25177-G2	PIN, KING	. 1
4			
5			
6			
7			
8	16982-G1	BEARING	2
9	00879-G7	WASHER, 7/8	2
10	00886-G1	NUT, SLOTTED, 5/8 - 18	2
11	19060-G1	PIN, COTTER, STAINLESS STEEL, 1/4 X 1 1/2 LG	2
12	00879-G5	WASHER, 5/8	2
13			
14	25837-G01	SPINDLE ASSEMBLY, DRIVER'S SIDE (INCLUDES ITEMS 15 - 18)	. 1
15	*	SPINDLE	. 1
16	16623-G1	BEARING	2
17	10389-G3	FITTING, GREASE	. 1
18	16626-G1	SEAL	. 1
19	25836-G01	SPINDLE ASSEMBLY, PASSENGER SIDE (INCLUDES ITEMS 20 - 23)	. 1
20	*	SPINDLE	. 1
21	16623-G1	BEARING	2
22	10389-G3	FITTING, GREASE	. 1
23	16626-G1	SEAL	. 1
24			
25	19932-G1	HUB ASSEMBLY (INCLUDES ITEMS 26, 27)	2
26	19862-G1	BOLT, HUB, 1/2 - 20	4
27	*	RACE, BEARING	2
28	50892-G1	BEARING AND RACE ASSEMBLY (INCLUDES ITEMS 29, 30)	2
29	11750-G2	BEARING, ROLLER	2

THE USE OF NON UL PARTS WILL VOID ANY UL LISTING.

ITEM	PART NO.	1 2 3 4 5 DESCRIPTION	QTY.
30	11752-G1	BEARING, RACE	2
31	12093-G1	NUT, SLOTTED	2
32	00798-G8	PIN, COTTER, 1/4 X 1 1/2 LG	2
33	25146-G1	SEAL	1
34	27365-G01	TIE ROD ASSEMBLY (INCLUDES ITEMS 35 - 45)	1
35	20795-G1	TIE ROD END ASSEMBLY, LEFT HAND THREAD (INCLUDES ITEMS 36 - 39)	1
36	18434-G1	NUT, 9/16 - 18, LEFT HAND THREAD	1
37	50641-G1	BOOT, RUBBER	1
38	50209-G1	NUT, SLOTTED, 7/16 - 20	1
39	10387-G2	PIN, COTTER, 3/16 X 1 LG	1
40	20795-G2	TIE ROD END ASSEMBLY, RIGHT HAND THREAD (INCLUDES ITEMS 36 - 39)	1
41	18434-G1	NUT, 9/16 - 18, RIGHT HAND THREAD	1
42	50641-G1	BOOT, RUBBER	1
43	50209-G1	NUT, SLOTTED, 7/16 - 20	1
44	10387-G2	PIN, COTTER, 3/16 X 1 LG	1
45	10389-G3	FITTING, GREASE	2
46			
47	18377-G1	TIE ROD ASSEMBLY (INCLUDES ITEMS 48 - 58)	1
48	27205-G01	TIE ROD END ASSEMBLY, LEFT HAND THREAD (INCLUDES ITEMS 49 - 52)	1
49	18434-G1	NUT, 9/16 - 18, LEFT HAND THREAD	1
50	50641-G1	BOOT, RUBBER	1
51	50209-G1	NUT, SLOTTED, 7/16 - 20	1
52	10387-G2	PIN, COTTER, 3/16 X 1 LG	1
53	27205-G02	TIE ROD END ASSEMBLY, RIGHT HAND THREAD (INCLUDES ITEMS 54 - 57)	1
54	18434-G1	NUT, 9/16 - 18, LEFT HAND THREAD	1
55	50641-G1	BOOT, RUBBER	1
56	50209-G1	NUT, SLOTTED, 7/16 - 20	

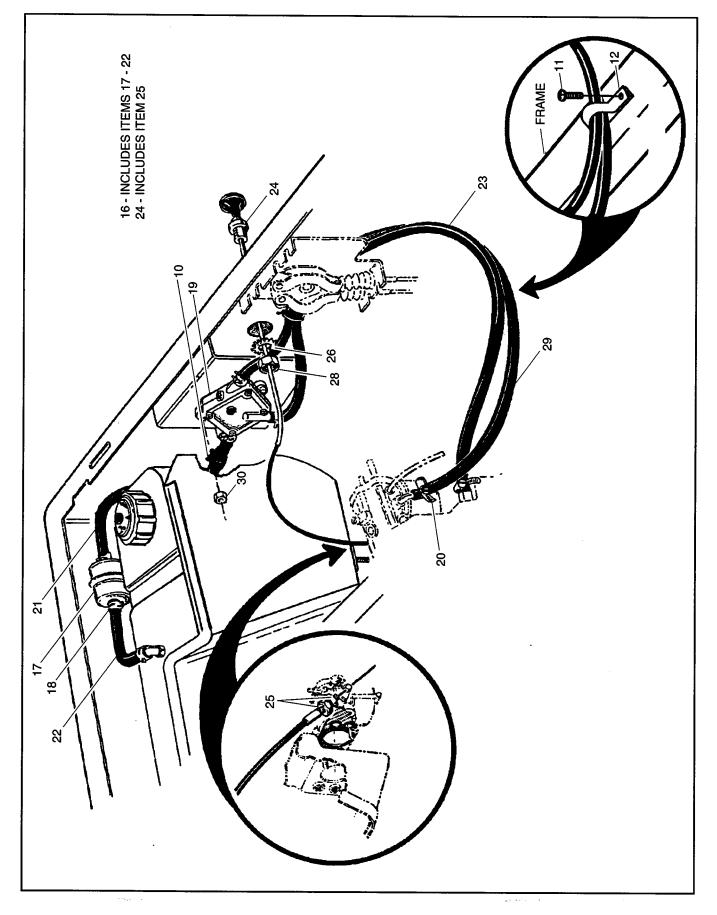
FRONT SUSPENSION

THE USE OF NON UL PARTS WILL VOID ANY UL LISTING.

ITEM	PART NO.	1 2 3 4 5 DESCRIPTION	QTY.
57	10387-G2	PIN, COTTER, 3/16 X 1 LG.	. 1
58	10389-G3	FITTING, GREASE	2
59	23929-G2	IDLER ASSEMBLY (INCLUDES ITEMS 60, 61)	1
60	15012-G1	BUSHING, FLANGED	2
61	10389-G3	FITTING, GREASE	. 1
62	16417-G2	SHAFT, IDLER	1
63	13221-G1	WASHER, SPRING WAVE	1
64	10387-G1	PIN, COTTER, 1/4 X 1 1/2 LG.	. 1
65	15023-G2	RETAINER, SPRING	2
66	00876-G4	SCREW, 3/8 - 16 X 1 1/2 LG	. 8
67	00878-G1	WASHER, LOCK, 3/8	8
68	00877-G5	NUT, 3/8 - 16	6
69	15023-G2	RETAINER, SPRING	2
70	00532-G5	NUT, 3/8 - 16	6
71	00566-G1	WASHER, LOCK, 3/8	6
72	00428-G2	SCREW, 3/8 - 16 X 2 1/4 LG	6
73			
74			
75	24065-G1	SPRING, LEAF	2
76	12091-G1	CAP, SPINDLE	
77			
78	27538-G01	SHOCK ABSORBER	2
79	10435-G1	WASHER, 13/32	8
80	10194-G1	BUSHING, RUBBER	
81	00532-G6	NUT, 3/8 - 24	4
82	14723-G1	NUT, LUG, 1/2 - 20	8

FUEL SYSTEM

Gasoline Vehicle

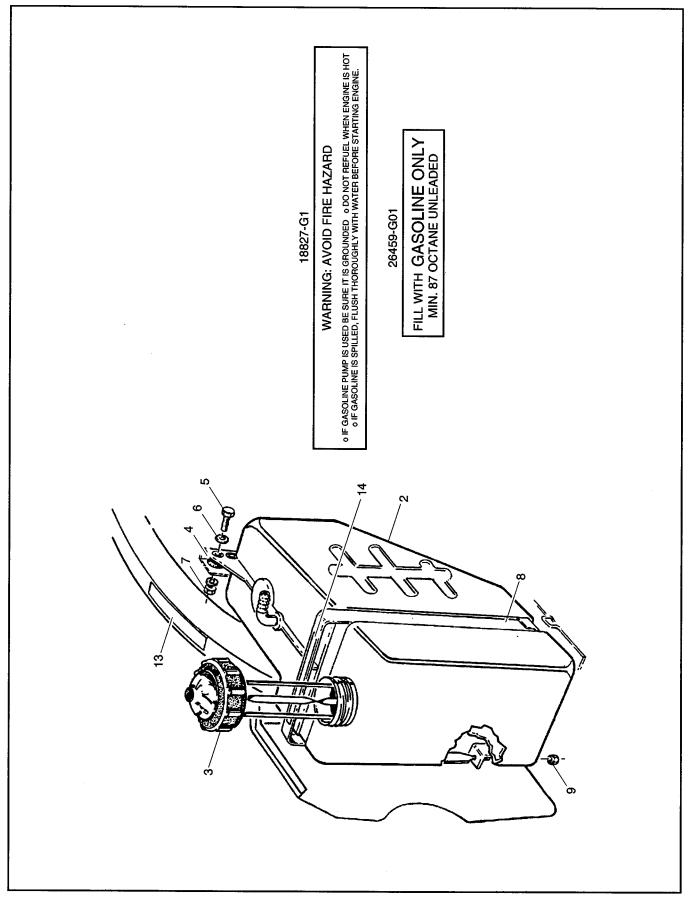


Page S-1

Service Parts Manual

Gasoline Vehicle

FUEL SYSTEM

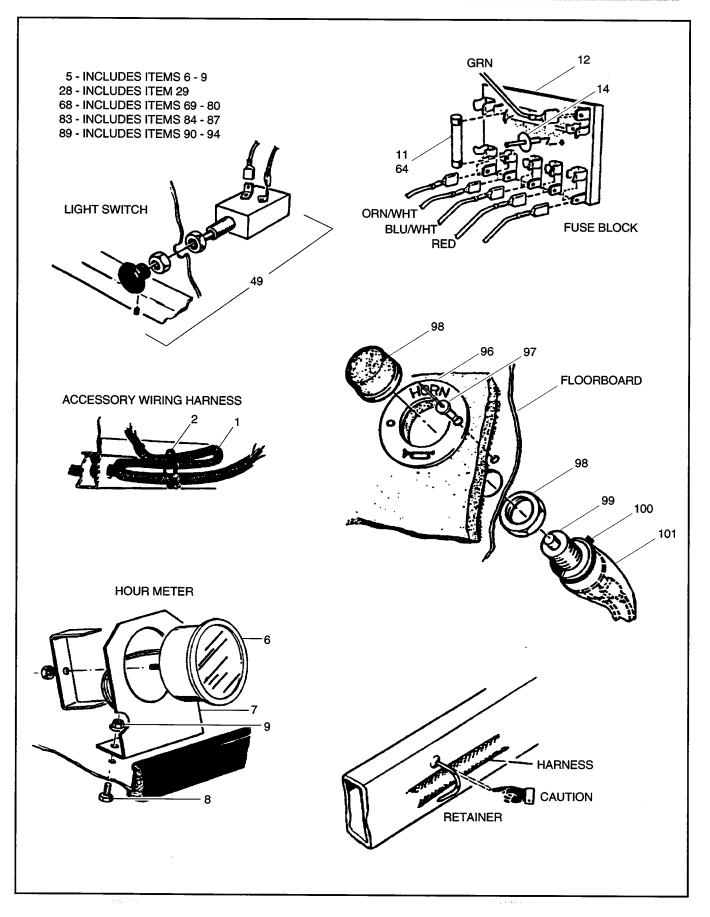


ITEM	PART NO.	1 2 3 4 5 DESCRIPTION	QTY.
1			
2	18293-G1	FUEL TANK	1
3	14099-G2	GAUGE, FUEL CAP	1
4	14091-G1	WASHER, RUBBER	1
5	00439-G1	SCREW, 5/16 - 18 X 1 1/8 LG	1
6	00559-G8	WASHER, 5/16	2
7	11098-G6	NUT, LOCK, 5/16 - 18	1
8	18302-G2	STRAP, FUEL TANK	1
9	14390-G4	NUT, LOCK, 1/4 - 20	1
10	17618-G1	CLAMP, NYLON	2
11	00106-G6	SCREW, #12 - 24 X 3/4 LG., GXI/T-804 TUFF1 MODELS ONLY	. 1
12	25325-G1	CLAMP, CUSHIONED, GXI/T-804 TUFF1 MODELS ONLY	. 1
13	18827-G1	LABEL, WARNING: AVOID FIRE HAZARD	. 1
14	26459-G01	LABEL, GASOLINE ONLY	. 1
15			
16	25294-G6	FUEL PUMP AND FILTER ASSEMBLY (INCLUDES ITEMS 17 - 22)	. 1
17	72084-G01	FILTER	. 1
18	18292-G01	CLAMP, TUBING	. 2
19	25683-G1	PUMP, FUEL	1
20	11391-G1	CLAMP, TUBING	1
21	17470-G1	FUEL TUBING, 13.25" LG. (ORDER TO NEAREST FOOT AND CUT TO LENGTH)	1
22	17470-G1	FUEL TUBING, 6.25" LG. (ORDER TO NEAREST FOOT AND CUT TO LENGTH)	
23	17470-G1	PULSE FUEL TUBING, 31" LG. (ORDER TO NEAREST FOOT AND CUT TO LENGTH)	1
24	25693-G01	CHOKE CONTROL ASSEMBLY (INCLUDES ITEM 25)	1
25	00544-G4	NUT, JAM, 5/16 - 21	
26	00568-G4	WASHER, LOCK, 9/16	1
27			
28	00545-G4	NUT, 9/16 - 18	. 1

ITEM	PART NO.	1 2 3 4 5 DESCRIPTION	QTY.
29	17470-G1	TUBE, BULK (ORDER TO THE NEAREST FOOT AND CUT TO LENGTH)	AR
30	11027-G2	NUT, LOCK, 1/4 - 20	
i			

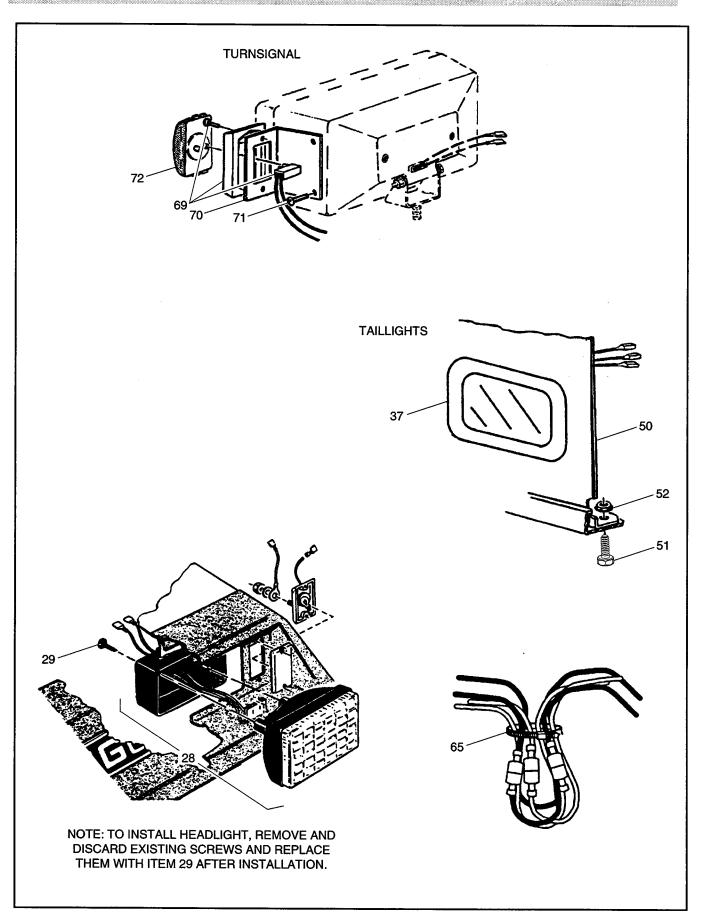
HORN AND ACCESSORY WIRING

Electric/Gasoline Vehicle



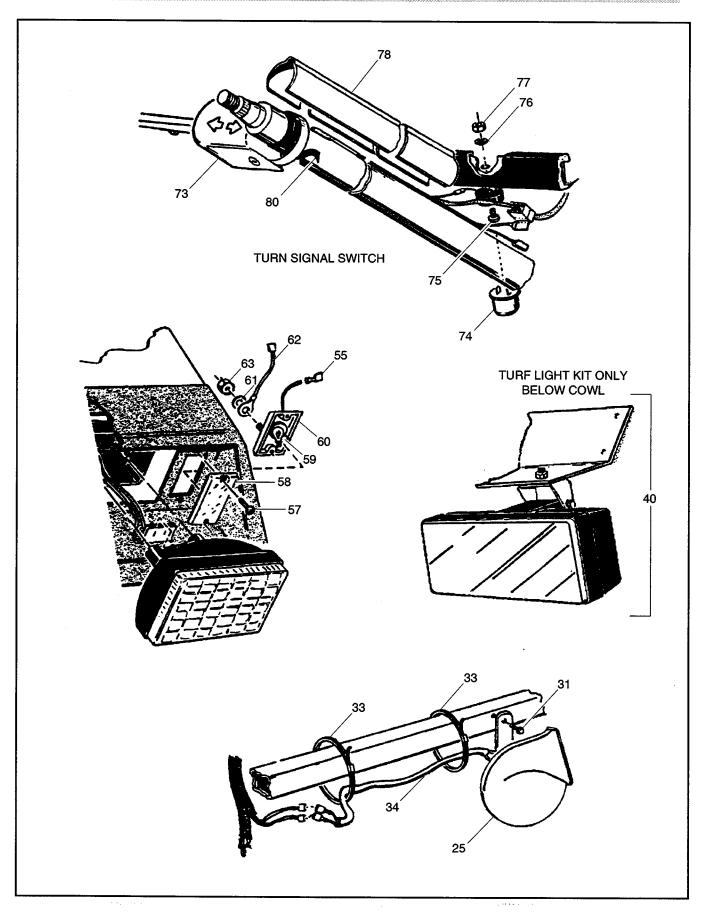
Service Parts Manual

HORN AND ACCESSORY WIRING



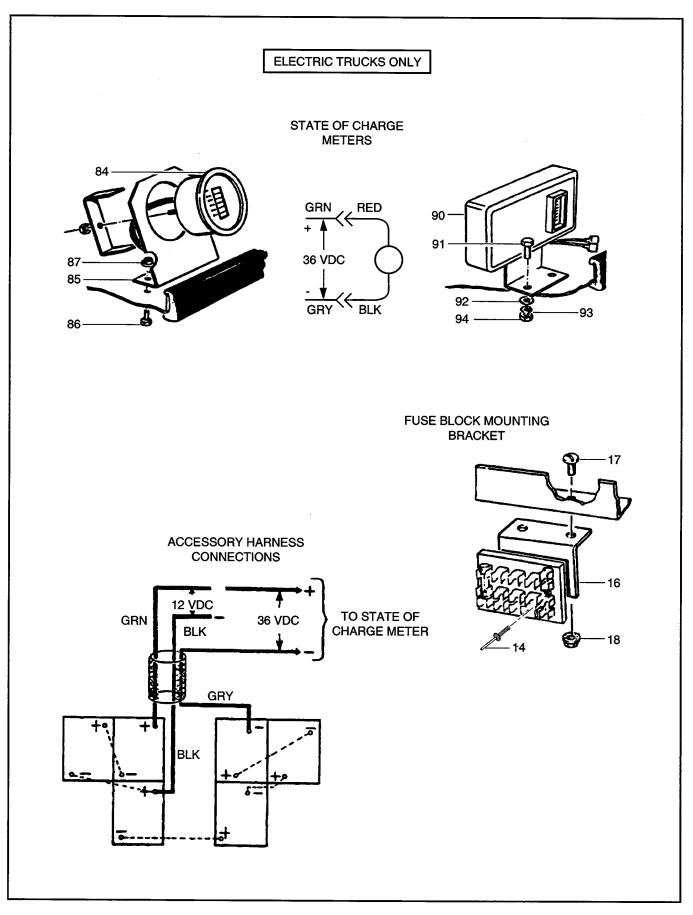
HORN AND ACCESSORY WIRING

Electric/Gasoline Vehicle



Electric/Gasoline Vehicle

HORN AND ACCESSORY WIRING



HORN AND ACCESSORY WIRING **Electric/Gasoline Vehicle**

THE USE OF NON UL PARTS WILL VOID ANY UL LISTING.

ITEM	PART NO.	1 2 3 4 5 DESCRIPTION	QTY.
1	22069-G1	HARNESS, WIRING	. 1
2	16172-G1	CLAMP, NYLON	3
3			: :
4			
5	19318-G2	HOUR METER KIT (INCLUDES ITEMS 6 - 9)	1
6	21573-G1	HOUR METER (INCLUDES MOUNTING HARDWARE)	1
7	18001-G1	BRACKET, HOUR METER	1
8	00414-G4	SCREW, 1/4 - 20 X 1/2 LG	2
9	11027-G2	NUT, LOCK, 1/4 - 20	2
10			
11	18392-G1	FUSE, 15 AMP (ELECTRIC VEHICLES ONLY)	3
12	25953-G01	FUSEBLOCK	1
13			
14	10570-G3	RIVET, 1/8	2
15			
16	22767-G1	BRACKET, FUSE BLOCK MOUNTING (ELECTRIC VEHICLES ONLY)	1
17	16705-G3	SCREW, 1/4 - 20 X 3/4 LG	2
18	11027-G2	NUT, LOCK, 1/4 - 20	
19			
20			
21			
22			
23			
24			
25	32860-G1	HORN	1
26			
27			
28	20209-G3	HEADLAMP (REQUIRES ITEM 29 FOR INSTALLATION)	2
29	00906-G6	SCREW, #10 - 16 X 1 LG	2
30			

Electric/Gasoline Vehicle HORN AND ACCESSORY WIRING

THE USE OF NON UL PARTS WILL VOID ANY UL LISTING.

When ordering parts, please specify the model and serial number of the product. * Indicates a component that is not available as an individual part.

ITEM	PART NO.	1 2 3 4 5 DESCRIPTION	QTY.
31	00106-G6	SCREW, SELF TAPPING, #12 - 24 X 3/4 LG.	1
32			
33	17618-G1	CLAMP, NYLON	2
34	24684-G2	HARNESS, HORN WIRING	. 1
35			
36			
37	32739-G2	TAILLIGHT (INCLUDES BULB)	. 2
38			
39			
40	22301-G2	HEAD AND TAILLIGHT KIT	. 1
41			
42			
43			
44			
45			
46			
47			
48			
49	18431-G1	SWITCH, HEADLAMP (INCLUDES MOUNTING HARDWARE)	1
50	22282-G1	PLATE, TAILLIGHT MOUNT	. 1
51	13437-G9	SCREW, LOCK, 1/4 - 20 X 3/4 LG	. 2
52	11027-G2	NUT, LOCK, 1/4 - 20	2
53			
54	20570-G2	TURN SIGNAL ASSEMBLY (INCLUDES ITEMS 55 - 62)	2
55	18995-G1	TERMINAL, FEMALE	. 1
56	20574-G2	TURN SIGNAL, AMBER (INCLUDES ITEMS 57 - 60)	. 1
57	*	SCREW	2
58	*	LENS, TURN SIGNAL	1
59	21760-G1	BULB	. 1
60	*	HOUSING, TURN SIGNAL	. 1

HORN AND ACCESSORY WIRING Electric/Gasoline Vehicle

THE USE OF NON UL PARTS WILL VOID ANY UL LISTING.

When ordering parts, please specify the model and serial number of the product. * Indicates a component that is not available as an individual part.

ITEM	PART NO.	1 2 3 4 5 DESCRIPTION	QTY.
61	00567-G7	WASHER, LOCK, 1/4	. 1
62	20606-G1	WIRE, JUMPER	. 1
63	00532-G1	NUT, LOCK, 1/4 - 20	. 1
64	18392-G2	FUSE, 20 AMP (GASOLINE VEHICLES ONLY)	. 3
65	17618-G1	CLAMP, NYLON	4
66			
67			
68	22437-G1	TURN SIGNAL SWITCH KIT (INCLUDES ITEMS 69 - 80)	1
69	18927-G1	TURN SIGNAL MOUNT KIT	2
70	21806-G1	BRACKET, TURN SIGNAL	2
71	00598-G4	SCREW, SELF TAPPING, #8 - 18 X 1/2 LG	4
72	19180-G2	LAMP, YELLOW SIGNAL	2
73	17867-G1	TURN SIGNAL SWITCH ASSEMBLY (INCLUDES ITEM 74)	1
74	21640-G1	FLASHER, TURN SIGNAL	1
75	00372-G4	SCREW, #8 - 32 X 1/2 LG	1
76	00565-G4	WASHER, LOCK, #8	1
77	00526-G1	NUT, #8 - 32	1
78	20965-G3	COVER, STEERING COLUMN (WITH TURN SIGNALS)	1
79			
80	19344-G1	TAPE, VINYL	AR
81			
82			
83	19197-G7	ROUND STATE OF CHARGE METER KIT (INCLUDES ITEMS 84 - 87)	1
84	19714-G1	METER, STATE OF CHARGE	1
85	18001-G1	BRACKET	1
86	00414-G4	SCREW, 1/4 - 20 X 1/2 LG	
87	11027-G2	NUT, LOCK, 1/4 - 20	2
88			
89	19197-G3	SQUARE STATE OF CHARGE METER KIT (INCLUDES ITEMS 90 - 94)	1
90	19196-G2	METER, STATE OF CHARGE	

Electric/Gasoline Vehicle HORN AND ACCESSORY WIRING

THE USE OF NON UL PARTS WILL VOID ANY UL LISTING.

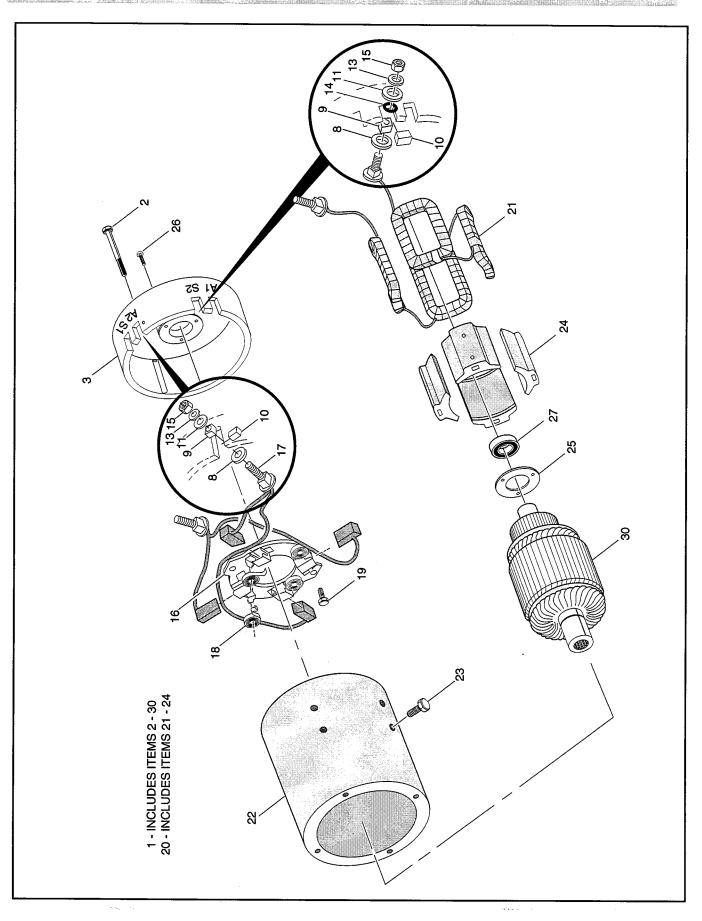
When ordering parts, please specify the model and serial number of the product.

* Indicates a component that is not available as an individual part.

ITEM	PART NO.	1 2 3 4 5 DESCRIPTION	QTY.
91	00372-G5	SCREW, #8 - 32 X 5/8 LG	. 2
92	00559-G4	WASHER, #8	. 2
93	00565-G4	WASHER, LOCK, #8	. 2
94	00526-G1	NUT, #8 - 32	. 2
95			
96	19233-G1	DECAL, HORN	. 1
97	14601-G9	RIVET	2
98	17318-G2	CAP AND NUT, HORN SWITCH	. 1
99	17318-G1	SWITCH, HORN	. 1
100	17618-G1	CLAMP, NYLON	. 2
101	27068-G01	BOOT, HORN	1

MOTOR, 2 HP

Electric Vehicle



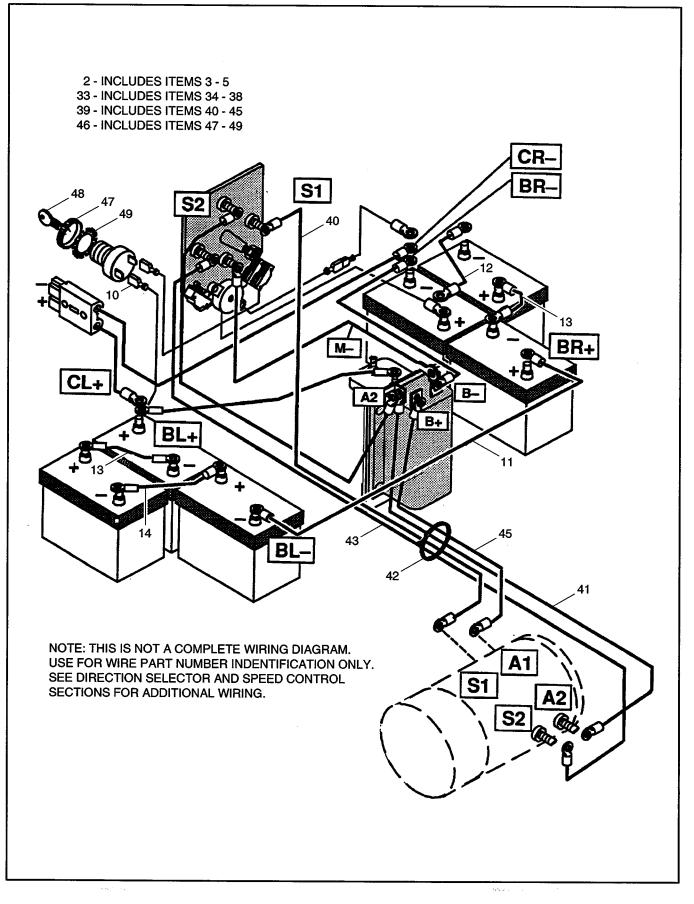


THE USE OF NON UL PARTS WILL VOID ANY UL LISTING.

ITEM	PART NO.	1 2 3 4 5 DESCRIPTION	QTY.
1	25028-G1	MOTOR, 2 HP COMPLETE (INCLUDES ITEMS 2 - 30)	. 1
2	*	SCREW, CLAMP	2
3	*	SHIELD, END	. 1
4			
5			
6			
7			
8	*	WASHER, INSULATED	. 4
9	*	GASKET	. 4
10	*	BUSHING, INSULATED	4
11	*	WASHER, INSULATED	4
12			
13	*	WASHER	. 4
14	*	GASKET	4
15	*	LOCK NUT	4
16	*	BRUSH HOLDER	. 1
17	*	BRUSH AND PARTS	2
18	*	SPRING	4
19	*	SCREW, BRUSH HOLDER	2
20	*	STATOR, COMPLETE (INCLUDES ITEMS 21 - 24)	. 1
21	*	FIELD COIL	. 1
22	*	STATOR SHELL	. 1
23	*	SCREW POLE	. 8
24	*	MAIN POLE	4
25	*	RETAINER, BEARING	2
26	*	SCREW	3
27	*	BALL BEARING	. 1
28			
29			
30	*	ARMATURE	. 1

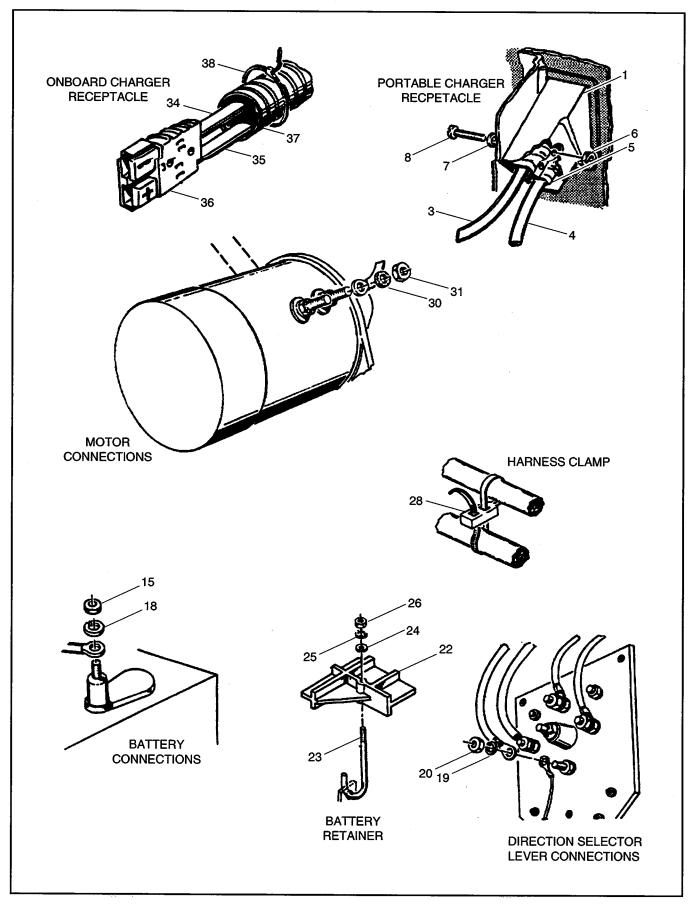
POWER WIRING

Electric Vehicle



Electric Vehicle

POWER WIRING



Electric Vehicle

ITEM	PART NO.	1 2 3 4 5 DESCRIPTION	QTY.
1	18724-G1	HOLDER, CHARGER RECEPTACLE	. 1
2	18784-G1	HARNESS, CHARGER CONNECTOR WIRING (INCLUDES ITEMS 3 - 5)	. 1
3	14852-G1	WIRE (CR-)	1
4	14852-G2	WIRE (CL+)	1
5	18782-G1	CONNECTOR	1
6	14390-G9	NUT, LOCK, #6 - 32	2
7	00559-G3	WASHER, #6	2
8	00645-G2	SCREW, #6 - 32 X 1 1/4 LG	2
9			
10	23968-G1	WIRE	1
11	11885-G1	WIRE	1
12	23540-G1	WIRE	1
13	11893-G1	WIRE	2
14	11894-G1	WIRE	1
15	00994-G01	NUT, SILICONE BRONZE, 5/16 - 18	12
16			
17			
18	00993-G01	WASHER, SILICONE BRONZE, 5/16	12
19	00565-G8	WASHER, LOCK, 5/16	4
20	00702-G2	NUT, 5/16 - 18	4
21			
22	15736-G1	BATTERY HOLD DOWN	2
23	15734-G2	"J" BOLT	2
24	00559-G8	WASHER, 5/16	2
25	00565-G8	WASHER, LOCK, 5/16	2
26	00702-G2	NUT, 5/16 - 18	2
27			
28	23544-G1	CLAMP, DOUBLE NYLON	4
29			

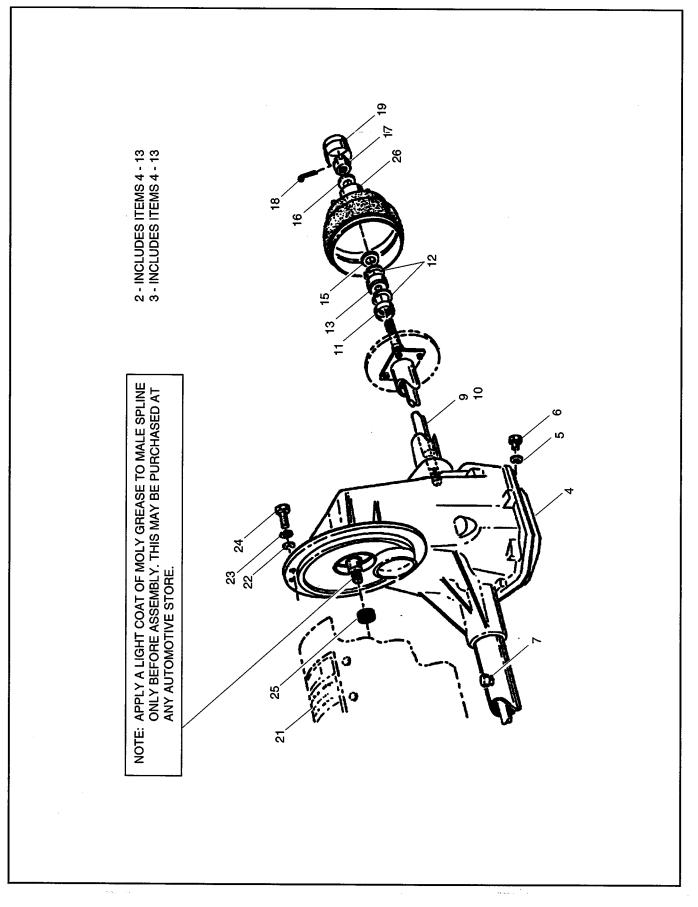
POWER WIRING

THE USE OF NON UL PARTS WILL VOID ANY UL LISTING.

ITEM	PART NO.	1 2 3 4 5 DESCRIPTION	QTY.
30	00567-G8	WASHER, LOCK, 5/16	. 2
31	00532-G3	NUT, 5/16 - 18	4
32			
33	22344-G1	HARNESS, CHARGER CONNECTOR WIRING (INCLUDES ITEMS 34 - 38) XI-500 MODEL ONLY	. 1
34	22349-G1	WIRE (CR-)	1
35	22349-G2	WIRE (CL+)	1
36	18782-G1	CONNECTOR	1 1
37	22351-G1	FLEXLOOM	1
38	17618-G1	CLAMP, NYLON	2
39	23978-G1	HARNESS, DIRECTION SELECTOR WIRING (INCLUDES ITEMS 40 - 45)	. 1
40	23793-G9	WIRE (S1)	1
41	23793-G7	WIRE (S2)	. 1
42	17618-G1	CLAMP, NYLON	. 5
43	23793-G8	WIRE (S2)	1 1
44			
45	23793-G6	WIRE (A1)	. 1
46	17421-G1	IGNITION SWITCH KIT (INCLUDES ITEMS 47 - 49)	. 1
47	17137-G1	FACE NUT	1
48	17063-G1	IGNITION KEY	2
49	00568-G6	WASHER, LOCK, 3/4	1

REAR AXLE

Electric Vehicle



EZZ S I TEXTRON

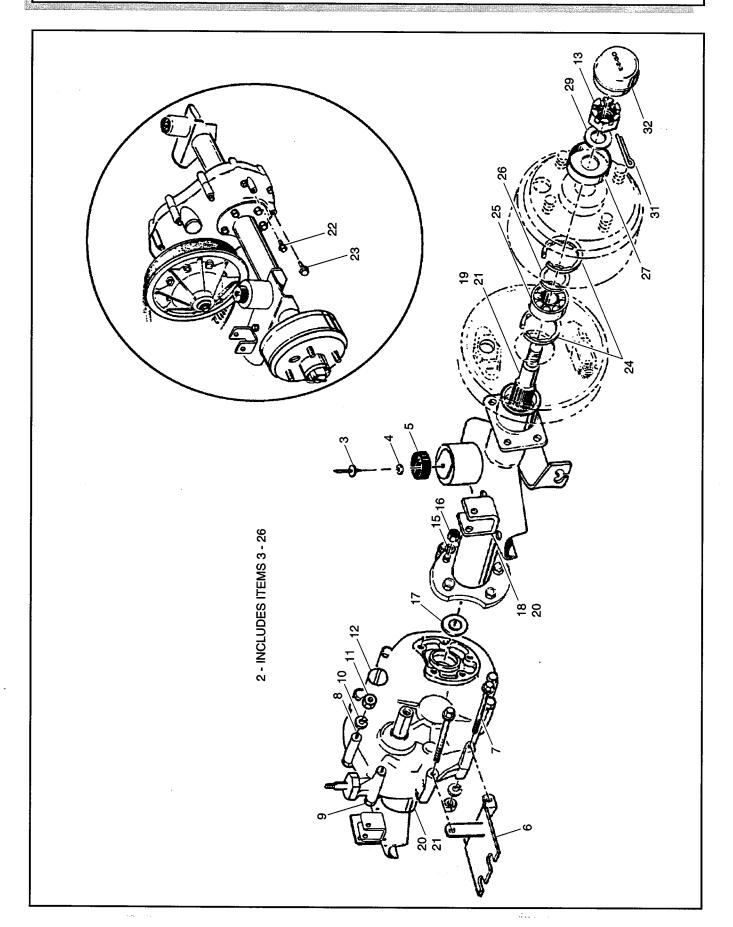
THE USE OF NON UL PARTS WILL VOID ANY UL LISTING.

When ordering parts, please specify the model and serial number of the product. * Indicates a component that is not available as an individual part.

2 2 3 3 4 2 5 2 6 2 7 2 8 9 2 10 2 11 - 12 -	XXXXX-XX 27120-G01 27120-G02 25228-G1 25227-G1 25229-G1 25229-G1 20377-G4 20377-G3 15114-G1 15113-G1	WHEEL BRAKE SET (SEE SECTION DD FOR PART NUMBER AND QUANTITY) REAR AXLE ASSEMBLY, 12.44 TO 1, XT-500 MODELS (INCLUDES ITEMS 4 - 13) REAR AXLE ASSEMBLY, 14.78 TO 1, XI-500 MODELS (INCLUDES ITEMS 4 - 13) COVER WASHER PLUG, CHECK/FILL VENT, VALVE AXLE SHAFT, PASSENGER SIDE AXLE SHAFT, DRIVER'S SIDE SEAL, AXLE RING, RETAINING	1 1 1 1 1 1 1 1
3 2 4 2 5 2 6 2 7 2 8 9 2 10 2 11 - 12 -	27120-G02 25228-G1 25227-G1 25226-G1 25229-G1 20377-G4 20377-G3 15114-G1	(INCLUDES ITEMS 4 - 13) REAR AXLE ASSEMBLY, 14.78 TO 1, XI-500 MODELS (INCLUDES ITEMS 4 - 13) COVER WASHER PLUG, CHECK/FILL VENT, VALVE AXLE SHAFT, PASSENGER SIDE	1 1 1 1 1 1
4 2 5 2 6 2 7 2 8 9 2 10 2 11 - 12 -	25228-G1 25227-G1 25226-G1 25229-G1 20377-G4 20377-G3 15114-G1	(INCLUDES ITEMS 4 - 13) COVER WASHER PLUG, CHECK/FILL VENT, VALVE AXLE SHAFT, PASSENGER SIDE AXLE SHAFT, DRIVER'S SIDE SEAL, AXLE	1 1 1 1 1 1 1 2
5 2 6 2 7 2 8 9 2 10 2 11 - 12 -	25227-G1 25226-G1 25229-G1 20377-G4 20377-G3 15114-G1	COVER WASHER PLUG, CHECK/FILL VENT, VALVE AXLE SHAFT, PASSENGER SIDE AXLE SHAFT, DRIVER'S SIDE SEAL, AXLE	1 1 1 1 1 1 1 2
6 2 7 2 8 9 2 10 2 11 - 12 -	25226-G1 25229-G1 20377-G4 20377-G3 15114-G1	PLUG, CHECK/FILL VENT, VALVE AXLE SHAFT, PASSENGER SIDE AXLE SHAFT, DRIVER'S SIDE SEAL, AXLE	1 1 1 1
7 2 8 9 2 10 2 11 - 12 -	25229-G1 20377-G4 20377-G3 15114-G1	VENT, VALVE AXLE SHAFT, PASSENGER SIDE AXLE SHAFT, DRIVER'S SIDE SEAL, AXLE	1 1 1 2
8 9 2 10 2 11 - 12 -	20377-G4 20377-G3 15114-G1	AXLE SHAFT, PASSENGER SIDE AXLE SHAFT, DRIVER'S SIDE SEAL, AXLE	. 1 . 1 . 2
9 2 10 2 11 - 12 -	20377-G3 15114-G1	AXLE SHAFT, DRIVER'S SIDE SEAL, AXLE	1
10 2 11 - 12 -	20377-G3 15114-G1	AXLE SHAFT, DRIVER'S SIDE SEAL, AXLE	1
11 12	15114-G1	SEAL, AXLE	2
12			
	15113-G1	RING, RETAINING	
13	1		4
	15112-G1	BALL BEARING, AXLE	2
14			
15	15458-G1	WASHER, 20 MM	2
16	15487-G1	WASHER, BRAKE DRUM, 5/8	2
17 1	15483-G1	NUT, SLOTTED, 5/8 - 18	2
18 1	10387-G1	PIN, COTTER, 1/8 X 1/2 LG	2
19 1	12091-G1	CAP, SPINDLE	2
20			
21	xxxxx-xx	MOTOR (SEE SECTION U FOR PART NUMBER AND QUANTITY)	1
22 0	00559-G7	WASHER, 1/4	. 3
23 0	00565-G7	WASHER, LOCK, 1/4	. 3
24 (00797-G2	SCREW, 1/4 - 20 X 1 1/4 LG	
25 2	24261-G1	BUMPER, SPLINE	1
26 2	24939-G1	ADAPTOR, SPINDLE CAP	2

REAR AXLE

Gasoline Vehicle





ITEM	PART NO.	1 2 3 4 5 DESCRIPTION	QTY.
1			
2	25696-G01	SERVICE, REAR AXLE (INCLUDES ITEMS 3 - 26)	1
3	14601-G1	RIVET	2
4	00559-G5	WASHER, #10	2
5	13728-G1	BUMPER	2
6	26815-G1	BRACKET, SHIFTER CABLE	2
7	26823-G01	BOLT, FLANGE, M8 X 1.25 X 100 MM LG	8
8	26824-G01	BOLT, FLANGE, M8 X 1.25 X 110 MM LG.	8
9	26825-G01	BOLT, FLANGE, M8 X 1.25 X 120 MM LG	. 8
10	26826-G01	WASHER, LOCK, 8 MM	12
11	26827-G01	NUT, M8 X 1.25 MM	12
12	26772-G01	PLUG, OIL FILL	. 1
13	00518-G8	NUT, SLOTTED, 3/4 - 16	2
14			
15	26828-G01	WASHER, 10 MM	. 8
16	26829-G01	NUT, 10 MM X 1.5 MM	. 8
17	26766-G01	SEAL, OIL	2
18	27601-G01	AXLE CASE, DRIVER'S SIDE	1
19	26809-G01	AXLE SHAFT, DRIVER'S SIDE	1
20	27600-G01	AXLE CASE, PASSENGER SIDE	. 1
21	26810-G01	AXLE SHAFT, PASSENGER SIDE	. 1
22	26768-G01	PLUG, OIL CHECK	. 1
23	26770-G01	PLUG, OIL DRAIN	. 1
24	26814-G01	RING, RETAINING	. 4
25	26811-G01	BALL BEARING	2
26	15485-G1	WASHER, 20 MM	2
27	24939-G2	ADAPTER, SPINDLE CAP	2
28			
29	21830-G1	WASHER, BRAKE DRUM	2
30			

Gasoline Vehicle

THE USE OF NON U.L. PARTS WILL VOID ANY U.L. LISTING. When ordering parts, please specify the model and serial number of the product. * Indicates a component that is not available as an individual part. G** Indicates consult Customer Service Department for additional information.

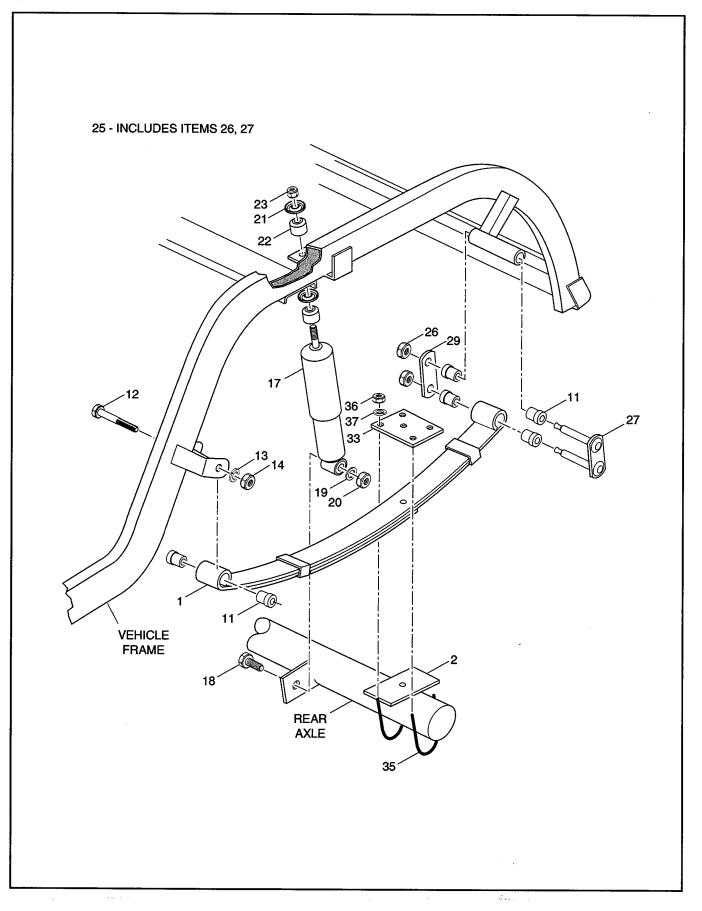
ITEM	PART NO.	1 2 3 4 5 DESCRIPTION	QTY.
31	10387-G1	PIN, COTTER	2
31 32	10387-G1 12091-G1	PIN, COTTER CAP, SPINDLE	

Gasoline Vehicle

REAR AXLE

EZZ I TEXTRON

Electric Vehicle



THE USE OF NON UL PARTS WILL VOID ANY UL LISTING. When ordering parts, please specify the model and serial number of the product. * Indicates a component that is not available as an individual part.

G** Indicates consult Customer Service Department for additional information.

ITEM	PART NO.	1 2 3 4 5 DESCRIPTION	QTY.
1	11645-G2	LEAF SPRING	. 2
2	27859-G01	SPACER, LEAF SPRING	2
3			
4			
5			
6			
7			
8			
9			
10			
11	20098-G1	BUSHING, RUBBER	12
12	15727-G1	BOLT, SHOULDER, 3/8 - 16	2
13	00566-G1	WASHER, LOCK, 3/8	2
14	00532-G5	NUT, 3/8 - 16	2
15			
16			
17	20279-G1	SHOCK ABSORBER	2
18	00428-G2	SCREW, 3/8 - 16 X 2 1/4 LG	2
19	00560-G1	WASHER, 3/8	2
20	00550-G5	NUT, LOCK, 3/8 - 16	2
21	10435-G1	WASHER, SHOCK ABSORBER	4
22	10194-G1	BUSHING, SHOCK ABSORBER	4
23	00532-G6	NUT, 3/8 - 24	2
24			
25	27458-G01	SHACKLE PLATE ASSEMBLY (INCLUDES ITEMS 26, 27)	2
26	27459-G01	BOLT, SHACKLE	2
27	27460-G02	SHACKLE PLATE (WITH STUDS)	. 1
28			
29	27460-G01	PLATE, ŞHACKLE	2
30			

Electric Vehicle

310853001928

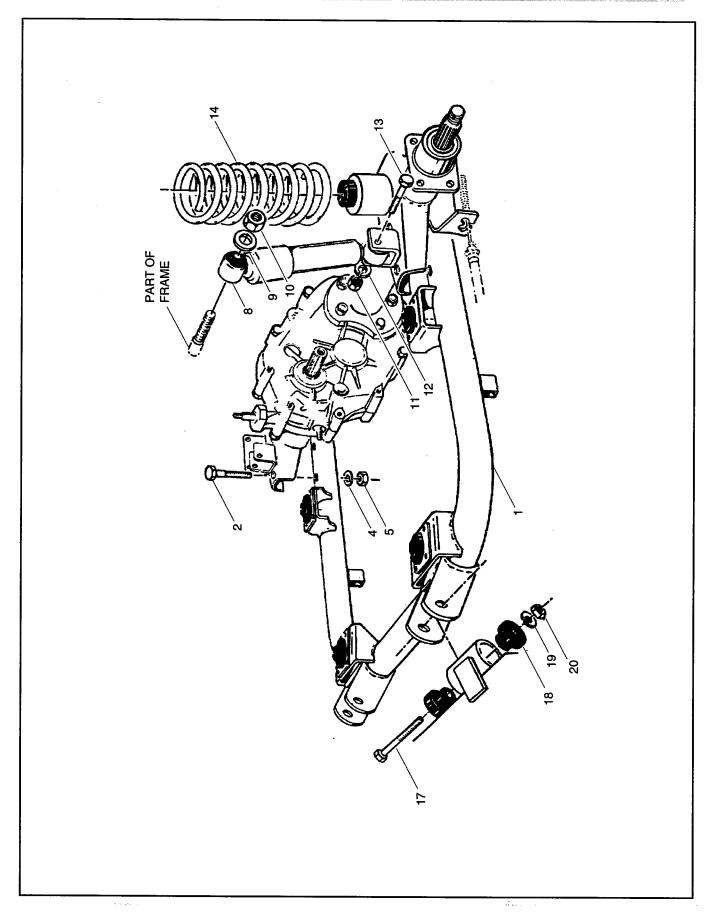
THE USE OF NON UL PARTS WILL VOID ANY UL LISTING.

ITEM	PART NO.	1 2 3 4 5 DESCRIPTION	QTY.
31			
32			
33	17034-G1	PLATE, SPRING RETAINER	. 2
34			
35	13716-G2	"U" BOLT, AXLE	. 4
36	00532-G5	NUT, 3/8 - 16	. 8
37	00566-G1	WASHER, LOCK, 3/8	. 8

Electric Vehicle

REAR SUSPENSION

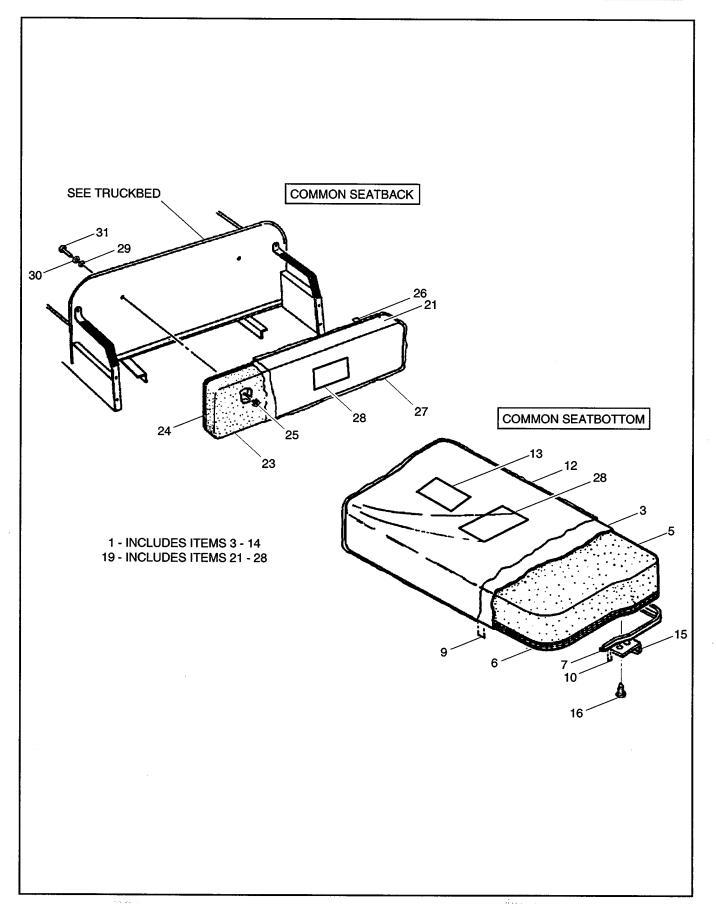
Gasoline Vehicle



ITEM	PART NO.	1 2 3 4 5 DESCRIPTION	QTY .
1	25673-G01	FRAME, INNER (WITH FACTORY INSTALLED ENGINE MOUNTS)	. 1
2	00428-G6	SCREW, 3/8 - 16 X 2 3/4 LG	4
3			
4	00560-G1	WASHER, 3/8	4
5	00550-G5	NUT, LOCK, 3/8 - 16	4
6			
7			
8	24957-G1	SHOCK ABSORBER	2
9	00560-G3	WASHER, 1/2	2
10	00551-G1	NUT, LOCK, 1/2 - 13	2
11	00550-G5	NUT, LOCK, 3/8 - 16	2
12	00560-G1	WASHER, LOCK, 3/8 - 16	2
13	00428-G2	SCREW, 3/8 - 16 X 2 1/4 LG	2
14	14462-G1	SPRING, COMPRESSION	2
15			
16			
17	00406-G4	SCREW, 1/2 - 13 X 4 1/2 LG	2
18	12302-G2	MOUNT, ISOLATION	. 4
19	00566-G3	WASHER, LOCK, 1/2	2
20	00551-G1	NUT, LOCK, 1/2 - 13	2
. 1			

SEATING

Electric Vehicle



THE USE OF NON UL PARTS WILL VOID ANY UL LISTING.

ITEM	PART NO.	1 2 3 4 5 DESCRIPTION	QTY.
1	25504-G**	SEAT BOTTOM ASSEMBLY (INCLUDES ITEMS 3 - 14)	. 1
2			
3	18146-G**	COVER, SEAT BOTTOM	. 1
4			
5	25432-G2	CUSHION, FOAM SEAT BOTTOM	. 1
6	*	SEAT BOTTOM, PLYWOOD	. 1
7	17113-G3	TRIM, VINYL	. 1
8			
9	*	STAPLE	110
10	*	STAPLE	24
11	•		
12	*	PLASTIC, HEAT SHRINK	. 1
13	*	LABEL, WARNING - PROTECTIVE BAG	. 1
14			
15	18250-G2	BRACKET, HINGE	2
16	00115-G2	SCREW, SELF TAPPING, 1/4 - 14 X 1 1/4 LG	4
17			
18			
19	25807-G**	SEAT BACK ASSEMBLY (INCLUDES ITEMS 21 - 28)	1
20			
21	18144-G**	COVER, SEAT BACK	. 1
22			
23	25433-G2	CUSHION, FOAM SEAT BACK	. 1
24	*	SEAT BACK, PLYWOOD	. 1
25	11782-G2	NUT, TEE, 1/4 - 20	2
26	*	STAPLE	95
27	*	PLASTIC, HEAT SHRINK	. 1
28	*	LABEL, WARNING - PROTECTIVE BAG	. 1
29	00915-G1	WASHER, #14	2
30	00664-G7	WASHER, LOCK, STAINLESS STEEL, 1/4	2

ITEM	PART NO.	1 2 3 4 5 DESCRIPTION	QTY.
31	16705-G1	SCREW, STAINLESS STEEL, 1/4 - 20 X 1 LG	2

Electric Vehicle

ZZG TEXTRON

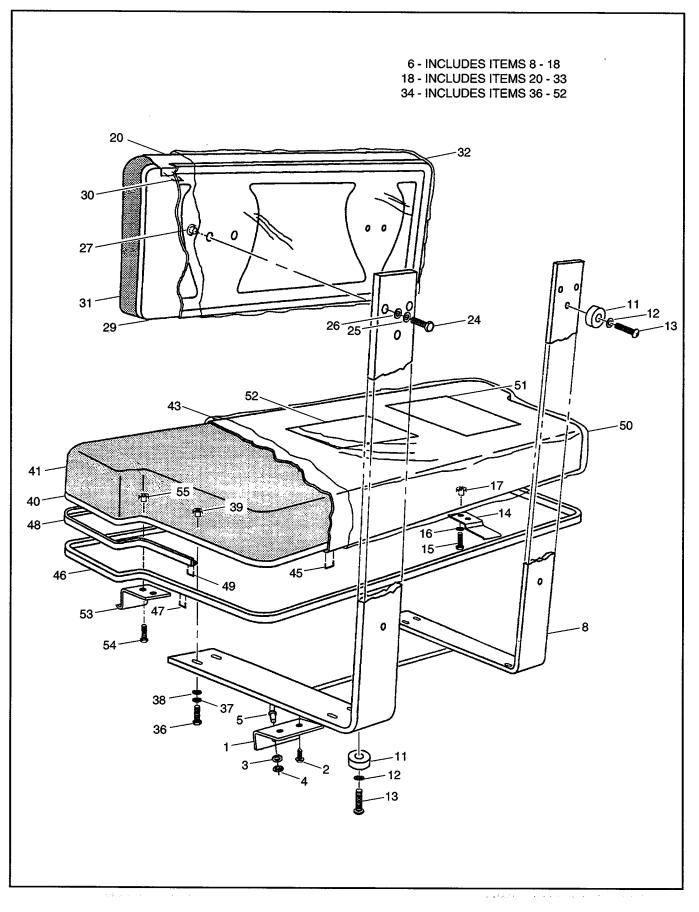
Service Parts Manual

and the second s

SEATING

SEATING (GXI/T-804 TUFF 1)

Gasoline Vehicle



SEATING (GXI/T-804 TUFF 1)

THE USE OF NON UL PARTS WILL VOID ANY UL LISTING.

ITEM	PART NO.	1 2 3 4 5 DESCRIPTION	QTY.
1	22501-G2	MOUNT	. 1
2	00965-G01	BOLT, 1/4 - 20 X 3/4 LG	2
3	00559-G8	WASHER, 5/16	1
4	12064-G1	PUSHNUT	. 1
5	33274-G01	ROD, SUPPORT	. 1
6	27390-G**	SEAT BOTTOM AND BACK ASSEMBLY (INCLUDES ITEMS 8 - 18)	1
7			
8	27385-G01	BRACKET, SEAT	. 2
9			
10			
11	13728-G1	BUMPER, RUBBER	4
12	00559-G5	WASHER, #10	4
13	00106-G6	SCREW, #12 - 24 X 3/4 LG	. 4
14	27308-G01	RETAINER, SEAT PROP	. 1
15	00661-G6	BOLT, 1/4 - 20 X 3/4 LG	. 2
16	00664-G7	WASHER, LOCK, 1/4 - 20	2
17	11782-G2	NUT, TEE, 1/4 - 20	2
18	27546-G**	SEAT BACK ASSEMBLY (INCLUDES ITEMS 20 - 33)	. 1
19			
20	27545-G**	COVER, BACKREST	. 1
21			
22	18868-G**	COVER, SEAT BACK	. 1
23			
24	16705-G1	BOLT, 1/4 - 20 X 1 LG	4
25	00793-G2	WASHER, 1/4	4
26	00664-G7	WASHER, LOCK, 1/4 - 20	4
27	11782-G2	NUT, TEE, 1/4 - 20	. 4
28			
29	*	PLYWOOD, SEAT BACK	. 1
30	*	STAPLE	

SEATING (GXI/T-804 TUFF 1)

THE USE OF NON UL PARTS WILL VOID ANY UL LISTING. When ordering parts, please specify the model and serial number of the product. * Indicates a component that is not available as an individual part.

G^{**} Indicates consult Customer Service Department for additional information.

ITEM	PART NO.	1 2 3 4 5 DESCRIPTION	QTY.
31	25433-G4	CUSHION, FOAM SEAT BACK	1
32	*	PLASTIC, HEAT SHRINK	1
33			
34	27380-G**	SEAT BOTTOM ASSEMBLY (INCLUDES ITEMS 36 - 52)	1
35			
36	00661-G8	BOLT, 1/4 - 20 X 1 LG	8
37	00793-G2	WASHER, 1/4	8
38	00664-G7	WASHER, LOCK, 1/4 - 20	8
39	11782-G2	NUT, TEE, 1/4	8
40	*	PLYWOOD, SEAT BOTTOM	1
41	25432-G2	CUSHION, FOAM SEAT BOTTOM	1
42			
43	18146-G**	COVER, SEAT BOTTOM	1
44			
45	*	STAPLE	110
46	12727-G10	GASKET, SEAT	1
47	*	STAPLE	61
48	17113-G1	TRIM, VINYL	1
49	*	STAPLE	24
50	*	PLASTIC, HEAT SHRINK	1
51	*	TAG, NOTICE (SAFETY)	1
52	*	LABEL, WARNING - PROTECTIVE BAG	1
53	18250-G1	BRACKET, SEAT HINGE	2
54	00661-G6	BOLT, 1/4 - 20 X 3/4 LG	4
55	11782-G2	NUT, TEE, 1/4 - 20	4

Gasoline Vehicle

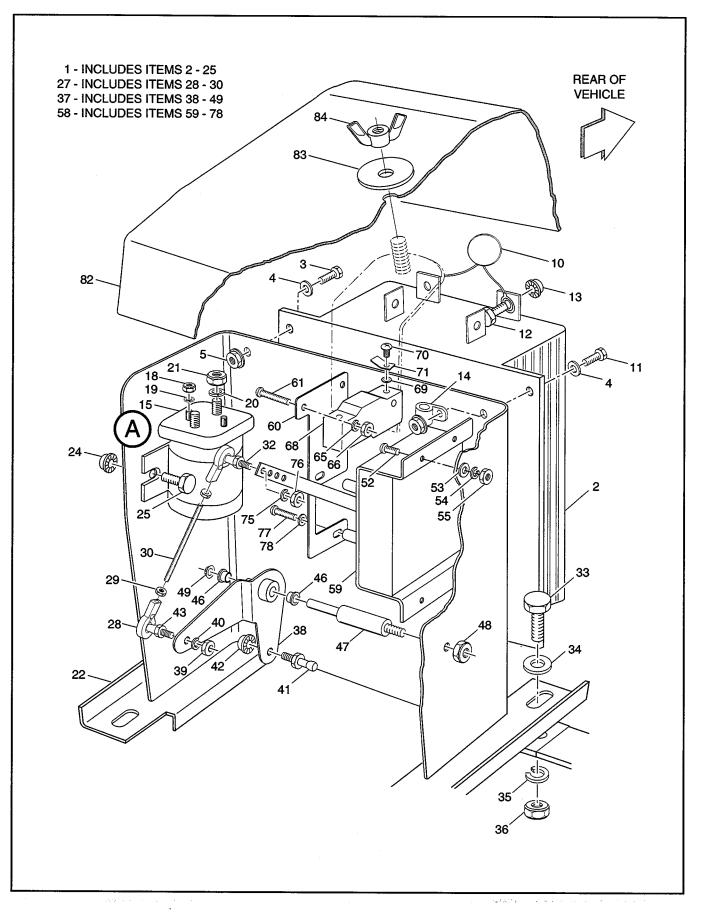
SEATING (GXI/T-804 TUFF 1)

=72 = TEXTRON

Service Parts Manual

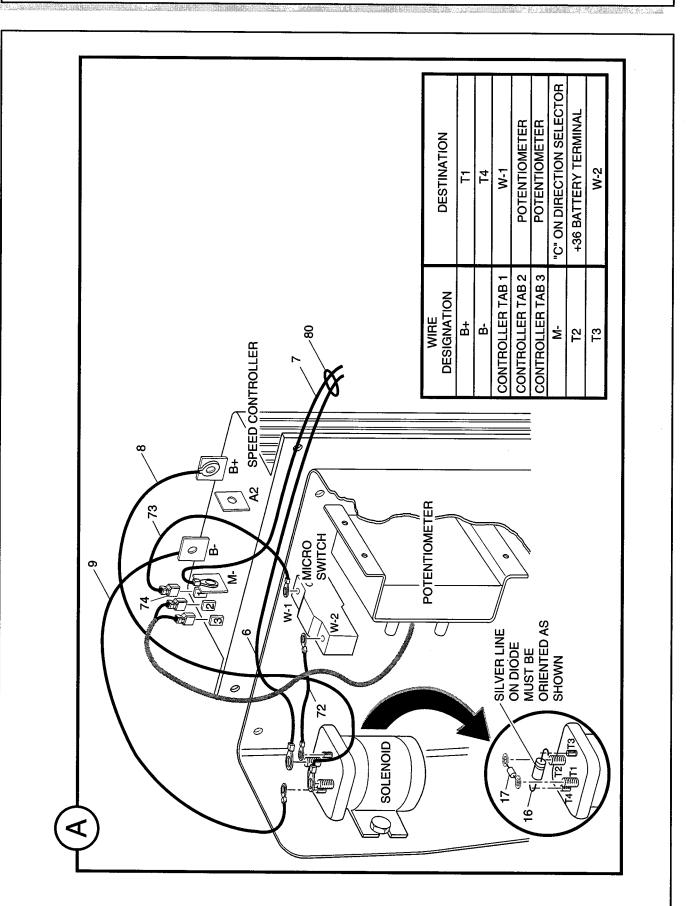
Page Y-8

Electric Vehicle



Electric Vehicle

SOLID STATE SPEED CONTROL



THE USE OF NON UL PARTS WILL VOID ANY UL LISTING.

ITEM	PART NO.	1 2 3 4 5 DESCRIPTION	QTY.
1	25389-G02	SOLID STATE SPEED CONTROL ASSEMBLY (INCLUDES ITEMS 2 - 25)	1
2	22717-G1	CONTROLLER	
3	00414-G5	SCREW, 1/4 - 20 X 5/8 LG.	
4	00660-G7	WASHER, STAINLESS STEEL, 1/4	
5	11027-G2	NUT, LOCK, 1/4 - 20	
6	23793-G3	WIRE (SOL - BL+)	
7	23793-G4	WIRE (M - C)	
8	23793-G1	WIRE (SOL - B+)	1
9	24021-G1	WIRE	
10	25949-G01	MOV	
11	00414-G6	SCREW, 1/4 - 20 X 3/4 LG.	
12	00270-G5	SCREW, 5/16 - 18 X 5/8 LG.	
13	11027-G1	NUT, LOCK, 5/16 - 18	
14	11845-G5	CLIP, INSULATED CABLE	
15	20468-G1	SOLENOID	
16	30353-G1	DIODE	
17	21764-G1	RESISTOR	
18	00526-G4	NUT, #10 - 32	
19	00565-G5	WASHER, #10	
20	00565-G8	WASHER, 5/16	
21	00544-G4	NUT, 5/16 - 24	1
22	25378-G01	BRACKET, ELECTRONIC SPEED CONTROL	1
23			-
24	11027-G2	NUT, LOCK, 1/4 - 20	2
25	00414-G4	SCREW, 1/4 - 20 X 1/2 LG.	
26			
27	22587-G8	ADJUSTING ROD ASSEMBLY (INCLUDES ITEMS 28 - 30)	1
28	24465-G1	SOCKET	2
29	00526-G4	NUT, #10 - 32	2

THE USE OF NON UL PARTS WILL VOID ANY UL LISTING.

When ordering parts, please specify the model and serial number of the product. * Indicates a component that is not available as an individual part.

G** Indicates consult Customer Service Department for additional information.

ITEM	PART NO.	1 2 3 4 5 DESCRIPTION	QTY.
30	23722-G1	ROD, CONTROL	. 1
31			
32	15944-G3	BALL JOINT BALL	. 2
33	00661-G8	BOLT, 1/4 - 20 X 1 LG.	. 4
34	00559-G7	WASHER, 1/4	4
35	00565-G7	WASHER, LOCK, 1/4	4
36	00532-G1	NUT, 1/4 - 20	. 4
37	25332-G1	PIVOT ARM ASSEMBLY (INCLUDES ITEMS 38 - 49)	1
38	25331-G1	PIVOT ARM	1
39	00526-G4	NUT, #10 - 32	2
40	00565-G5	WASHER, #10	. 1
41	24479-G1	BALL JOINT BALL	. 1
42	11098-G9	NUT, LOCK, 5/16 - 24	1
43	15944-G3	BALL JOINT BALL	2
44			
45			
46	24621-G1	WASHER, NYLON	2
47	25328-G1	PIVOT ROD	1
48	14390-G1	NUT, LOCK, 3/8 - 24	. 1
49	12064-G1	PUSHNUT	. 1
50			
51			
52	00150-G4	SCREW, #10 - 24 X 1/2 LG	3
53	00559-G5	WASHER, #10	3
54	00565-G5	WASHER, LOCK, #10	3
55	00526-G3	NUT, #10 - 24	. 3
56			
57			
58	25458-G1	POTENTIOMETER ASSEMBLY (INCLUDES ITEMS 59 - 78)	1
59	25460-G1	POTENTIOMETER	. 1

ITEM	PART NO.	1 2 3 4 5 DESCRIPTION	QTY.
60	23275-G1	BRACKET, POTENTIOMETER MICRO SWITCH	1
61	00645-G1	SCREW, #6 - 32	2
62			
63			
64			
65	00565-G3	WASHER, LOCK, #6	2
66	00525-G5	NUT, #6 - 32	2
67			
68	10606-G5	MICRO SWITCH	1
69	00567-G3	WASHER, LOCK, #6	2
70	13514-G1	SCREW, BRASS, #6 - 32 X 7/32 LG.	2
71	14628-G1	TAB, FASTON	
72	23975-G1	WIRE	1
73	24019-G2	WIRE	1
74	17064-G1	TERMINAL, PUSHON	4
75	00565-G5	WASHER, #10	1
76	00526-G4	NUT, #10 - 32	1
77	00372-G3	SCREW, #8 - 32 X 3/8 LG	2
78	00559-G4	WASHER, #8	2
79			
80	17618-G10	CLAMP, NYLON	1
81			
82	23723-G2	COVER, ELECTRONIC SPEED CONTROL	1
83	16469-G1	WASHER, FENDER	1
84	14419-G1	WINGNUT	1
5 2			

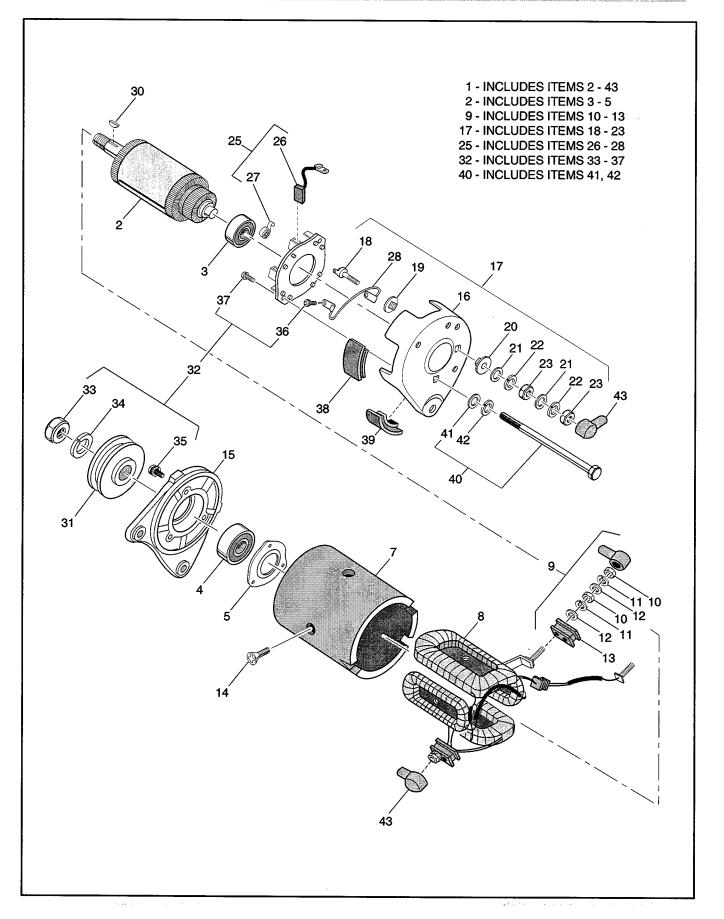
Electric Vehicle

SOLID STATE SPEED CONTROL

Service Parts Manual

STARTER/GENERATOR

Gasoline Vehicle



Service Parts Manual

=72 5 TEXTRON

ITEM	PART NO.	1 2 3 4 5 DESCRIPTION	QTY.
1	27065-G01	STARTER/GENERATOR, COMPLETE (INCLUDES ITEMS 2 - 43)	. 1
2	26870-G01	ARMATURE ASSEMBLY (INCLUDES ITEMS 3 - 5)	. 1
3	26871-G01	BALL BEARING, REAR	. 1
4	26872-G01	BALL BEARING, FRONT	1
5	26873-G01	HOLDER, BEARING	. 1
6			
7			
8	26875-G01	COIL, FIELD	1
9	26876-G01	"F" INSULATING BRUSH ASSEMBLY (INCLUDES ITEMS 10 - 13)	2
10	*	NUT	2
11	*	WASHER, LOCK	2
12	*	WASHER	2
13	*	INSULATOR	. 1
14	26877-G01	SCREW, POLE CORE SET	4
15	26878-G01	COVER, FRONT	. 1
16	26879-G01	COVER, REAR	1
17	26880-G01	"A" TERMINAL ASSEMBLY (INCLUDES ITEMS 18 - 23)	2
18	*	TERMINAL	2
19	*	INSULATOR	2
20	*	INSULATOR	2
21	*	WASHER	4
22	*	WASHER, LOCK	4
23	*	NUT	4
24			
25	26881-G01	BRUSH HOLDER ASSEMBLY (INCLUDES ITEMS 26 - 28)	. 1
26	26658-G01	BRUSH	4
27	26882-G01	BRUSH SPRING	4
28	26883-G01	BRUSH CONNECTOR	2
29			
30	26884-G01	КЕҮ	1

ITEM	PART NO.	1 2 3 4 5 DESCRIPTION	QTY.
31	26885-G01	PULLEY	. 1
32	26886-G01	PULLEY ASSEMBLY (INCLUDES ITEMS 33 - 37)	. 1
33	*	NUT	. 1
34	*	WASHER, LOCK	. 1
35	*	SCREW	. 3
36	*	SCREW	. 4
37	*	SCREW	. 2
38	26887-G01	BRUSH 1 COVER	. 2
39	26888-G01	BRUSH 2 COVER	. 3
40	26889-G01	BOLT AND WASHER ASSEMBLY (INCLUDES ITEMS 41, 42)	. 2
41	*	WASHER	. 2
42	*	WASHER, LOCK	. 2
43	16896-G1	TERMINAL COVER	4

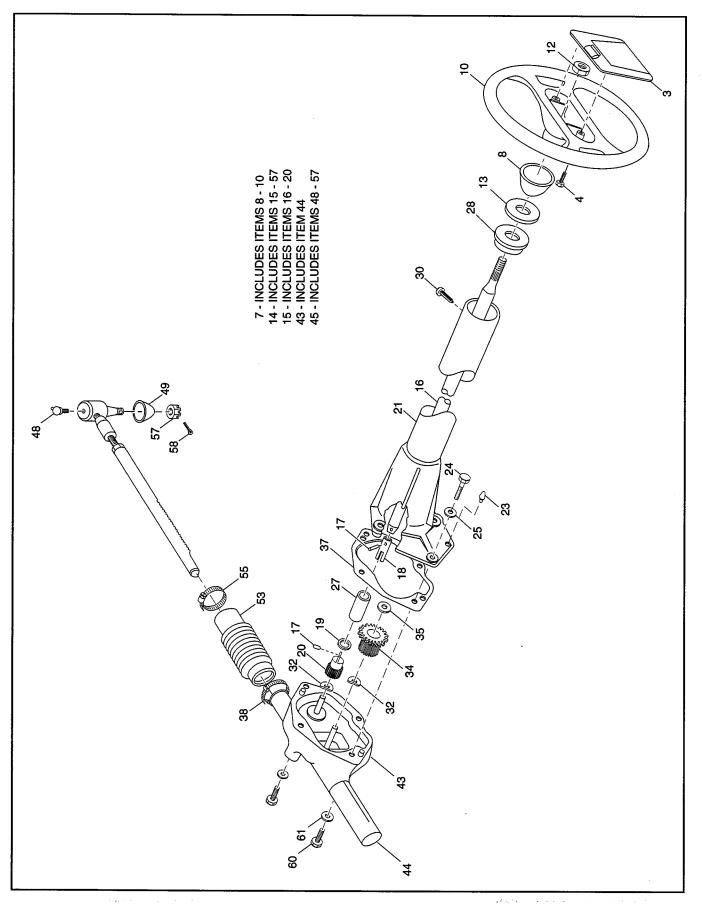
Gasoline Vehicle

STARTER/GENERATOR



STEERING

Electric/Gasoline Vehicle



Service Parts Manual

EZZ S I TEXTRON

THE USE OF NON UL PARTS WILL VOID ANY UL LISTING.

When ordering parts, please specify the model and serial number of the product. * Indicates a component that is not available as an individual part.

G** Indicates consult Customer Service Department for additional information.

ITEM	PART NO.	1 2 3 4 5 DESCRIPTION	QTY .
1			
2			
3	27102-G01	HOLDER, CLIP BOARD	. 1
4	18464-G1	SCREW, #8 X 7/8 LG	. 2
5			
6			
7	18325-G1	STEERING WHEEL ASSEMBLY (INCLUDES ITEMS 8 - 10)	1
8	23225-G1	HUB, COVER EXTENSION	. 1
9			
10	23172-G1	WHEEL, STEERING	. 1
11			
12	14390-G2	NUT, LOCK, 5/8 - 18	1
13	16772-G1	SEAL, STEERING WHEEL	. 1
14	19152-G1	STEERING UNIT ASSEMBLY (INCLUDES ITEMS 15 - 57)	1
15	17163-G1	STEERING SHAFT ASSEMBLY (INCLUDES ITEMS 16 - 20)	. 1
16	*	SHAFT, STEERING	. 1
17	*	PIN, DOWEL, 1/4	2
18	*	COUPLING	. 1
19	*	WASHER, THRUST	. 1
20	*	PINION, STEERING	. 1
21	19153-G1	STEERING COLUMN UNIT	. 1
22			
23	*	GREASE FITTING	. 1
24	00444-G8	SCREW, 5/16 - 24 X 1 LG.	. 4
25	00565-G8	WASHER, LOCK, 5/16	4
26			
27	17140-G1	SLEEVE	. 1
28	17161-G1	BUSHING	1
29			

Electric/Gasoline Vehicle

THE USE OF NON UL PARTS WILL VOID ANY UL LISTING.

ITEM	PART NO.	1 2 3 4 5 DESCRIPTION	QTY.
30	00118-G2	SCREW, #6 - 18 X 1/4 LG	1
31			
32	51294-G1	WASHER, WAVE	2
33			
34	23279-G1	GEAR, REDUCTION	1
35	13059-G2	WASHER, THRUST	1
36			
37	19154-G1	GASKET, HOUSING	1
38	17618-G1	CLAMP, NYLON	1
39			
40			
41			:
42			
43	13097-G1	HOUSING ASSEMBLY (INCLUDES ITEM 44)	1
44	13570-G2	COVER, RACK	1
45	15407-G1	RACK AND ROD END ASSEMBLY (INCLUDES ITEMS 48 - 57)	
46		(INCLUDES ITEMS 46 - 57)	1
47			
48	18456-G1	GREASE FITTING	-
49	*	RUBBER BOOT, TIE ROD END	
50			1
51			
52			
53	17617-G1	BELLOWS	1
54			'
55	11391-G1	CLAMP, HOSE	1
56			ľ
57	50209-G1	NUT, SLOTTED, 7/16 - 20	1
58	10387-G2	PIN, COTTER, 3/16 X 1 LG.	1

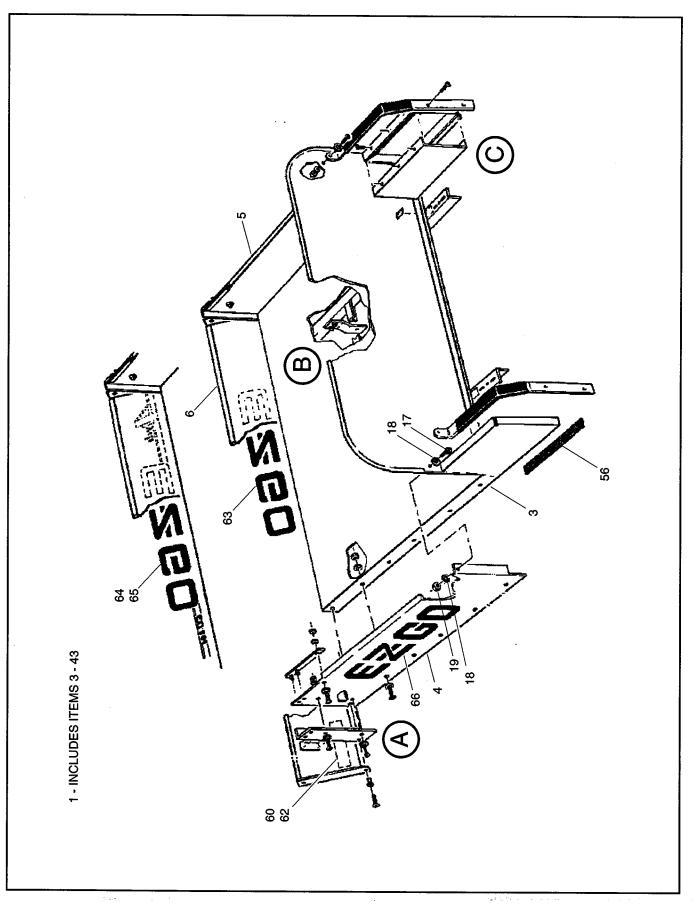
Electric/Gasoline Vehicle

STEERING

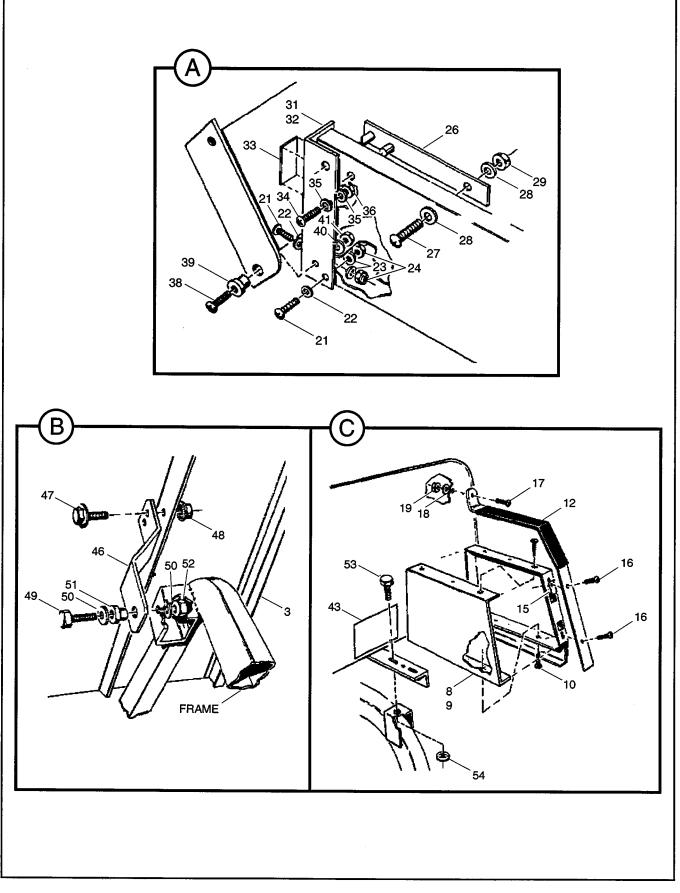
ТЕМ	PART NO.	1 2	34	5	DESCRIPTION	QT
59	, - 12 · · · · · · · · · · · · · · · · · · 				118 - 119 - 119 - 119 - 119 - 119 - 119 - 119 - 119 - 119 - 119 - 119 - 119 - 119 - 119 - 119 - 119 - 119 - 119	
60	00444-G8				.G	
61	00565-G8	WASH	ER, LO			
ľ						
ŀ						
		• • •				

TRUCKBED

Electric Vehicle



TRUCKBED



ITEM	PART NO.	1 2 3 4 5 DESCRIPTION	QTY.
1	18218-G5	TRUCKBED ASSEMBLY (INCLUDES ITEMS 3 - 43)	1
2			
3	18205-G3	FLATBED	1
4	18198-G1	SIDE PANEL, PASSENGER SIDE	1
5	18198-G2	SIDE PANEL, DRIVER' S SIDE	1
6	27270-G03	TAILGATE	1
7			
8	18484-G3	SEAT PANEL, PASSENGER SIDE	1
9	18484-G4	SEATPANEL, DRIVER'S SIDE	1
10	18449-G1	SCREW SELF TAPPING, #8 - 32 X 1/2 LG	10
11			
12	19776-G1	RESTRAINT, HIP HANDHOLD	2
13			
14			
15	14776-G1	"J" NUT, 1/4 - 20	4
16	16705-G1	SCREW, 1/4 - 20 X 1 LG	4
17	16705-G3	SCREW, 1/4 - 20 X 3/4 LG	
18	00915-G1	WASHER	6
19	14390-G4	NUT, LOCK, 1/4 - 20	2
20			
21	16705-G1	SCREW, 1/4 - 20 X 1 LG	12
22	00915-G1	WASHER	12
23	00559-G7	WASHER, 1/4	12
24	14390-G4	NUT, LOCK, 1/4 - 20	12
25			
26	18621-G1	LATCH, TAILGATE	2
27	16705-G3	SCREW, 1/4 - 20 X 3/4 LG	2
28	00915-G1	WASHER	2
29	14390-G4	NUT, LOCK, 1/4 - 20	2
30			1

THE USE OF NON UL PARTS WILL VOID ANY UL LISTING.

ITEM	PART NO.	1 2 3 4 5 DESCRIPTION	QTY.
31	18470-G3	BRACKET, PASSENGER SIDE TAILGATE	. 1
32	18470-G4	BRACKET, DRIVER'S SIDE TAILGATE	. 1
33	14465-G1	STRIP, SUPPRESSOR	
34	16705-G2	SCREW, 1/4 - 20 X 5/8 LG	2
35	00915-G1	WASHER	. 4
36	14390-G4	NUT, LOCK, 1/4 - 20	2
37			
38	16705-G9	SCREW, 1/4 - 20 X 1 1/4 LG.	2
39	18478-G1	BUSHING, TAILGATE	2
40	00559-G7	WASHER, 1/4	2
41	14390-G4	NUT, LOCK, 1/4 - 20	2
42			
43	27130-G01	LABEL, WARNING	2
44			
45			
46	18159-G1	BRACKET, BED PIVOT	2
47	13437-G4	SCREW, 3/8 - 16 X 1 LG	4
48	11027-G5	NUT, LOCK, 3/8 - 16	4
49	00665-G7	SCREW, 3/8 - 16 X 1 1/4 LG	2
50	00653-G1	WASHER, 3/8	4
51	18220-G1	BUSHING, PIVOT	2
52	00891-G5	NUT, LOCK, 3/8 - 16	2
53	13437-G4	SCREW, LOCK, 5/16 - 18 X 1 LG	2
54	18315-G1	FASTENER, 5/16	2
55	11840-G1	NUT, 5/16 - 18	2
56	14382-G1	STRIP, NOISE SUPPRESSOR	4
57			
58			
59			
60	19565-G1	DECAL, XT-500	1

Electric Vehicle

THE USE OF NON UL PARTS WILL VOID ANY UL LISTING.

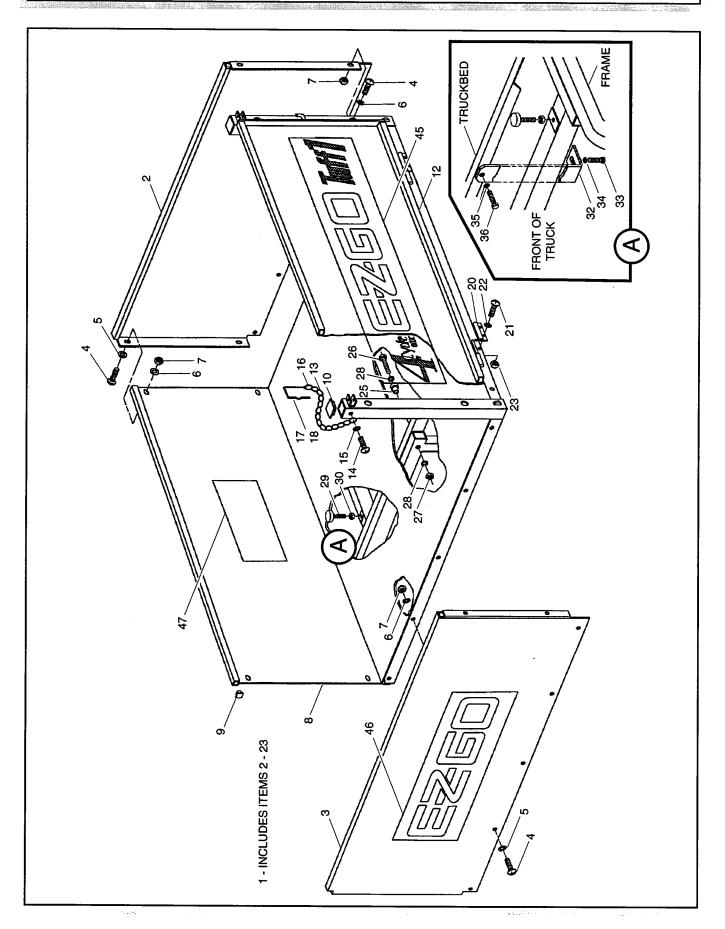
ITEM	PART NO.	1 2 3 4 5 DESCRIPTION	QTY.
61			
62	19828-G2	DECAL, XI-500	1
63	19818-G1	DECAL, WHITE E-Z-GO	1
64	26516-G01	DECAL, 4-CYCLE GXI, E-Z-GO	1
65	26518-G01	DECAL, 4-CYCLE GXT, E-Z-GO	1
66	19818-G2	DECAL, BLACK E-Z-GO	1



44.045.0

TRUCKBED (BOLT DOWN)

Gasoline Vehicle



(G	Indicates	consult (Justomer	Service	Department	t for additiona	l information.
F								
				1				

ITEM	PART NO.	1 2 3 4 5 DESCRIPTION	QTY.
1	27683-G01	TRUCKBED ASSEMBLY (INCLUDES ITEMS 2 - 23)	. 1
2	27678-G01	SIDE PANEL, PASSENGER SIDE	
3	27678-G02	SIDE PANEL, DRIVER'S SIDE	. 1
4	16705-G3	SCREW, 1/4 - 20 X 3/4 LG	. 18
5	00915-G1	WASHER, 1/4	. 14
6	00559-G7	WASHER, 1/4	18
7	14390-G4	NUT, LOCK, 1/4 - 20	. 18
8	27667-G01	TRUCKBED	1
9	27556-G01	INSERT, TUBE	2
10	27684-G01	INSERT, TUBE	2
11			
12	27661-G01	TAILGATE	1
13	27544-G01	CHAIN	2
14	00106-G6	SCREW, #12 - 24 X 3/4 LG	2
15	00915-G1	WASHER, 1/4	2
16	27593-G01	LINK, CONNECT	2
17	27675-G01	PIN, DRIVER'S SIDE BED LOCK	1
18	27675-G02	PIN, PASSENGER SIDE BED LOCK	. 1
19			
20	27666-G01	HINGE	2
21	16705-G3	SCREW, 1/4 - 20 X 2 1/2 LG.	2
22	00559-G7	WASHER, 1/4	4
23	14390-G4	NUT, LOCK, 1/4 - 20	. 4
24			
25	27539-G01	BUSHING, PIVOT	2
26	00665-G3	SCREW, 3/8 - 16 X 2 1/2 LG	2
27	00891-G1	NUT, LOCK, 3/8 - 16	2
28	00653-G1	WASHER, 3/8	4
29	70113-G01	RUBBER BUMPER	2
30	00544-G3	NUT, JAM, 5/16 - 18	2

ITEM	PART NO.	12345DESCRIPTION	QTY.
31			
32	27687-G01	BRACKET, LOCK DOWN	2
33	00438-G4	SCREW, 5/16 - 18 X 1 1/2 LG	2
34	00571-G2	WASHER, 5/16	2
35	00565-G8	WASHER, LOCK, 5/16	2
36	00438-G6	SCREW, 5/16 - 18 X 3/4 LG	2
37			
38			
39			
40			
41			
42			
43			
44			
45	27744-G01	DECAL, TAILGATE TUFF1	1
46	19818-G1	DECAL, WHITE E-Z-GO	2
47	27425-G01	LABEL, BED LOADING WARNING	

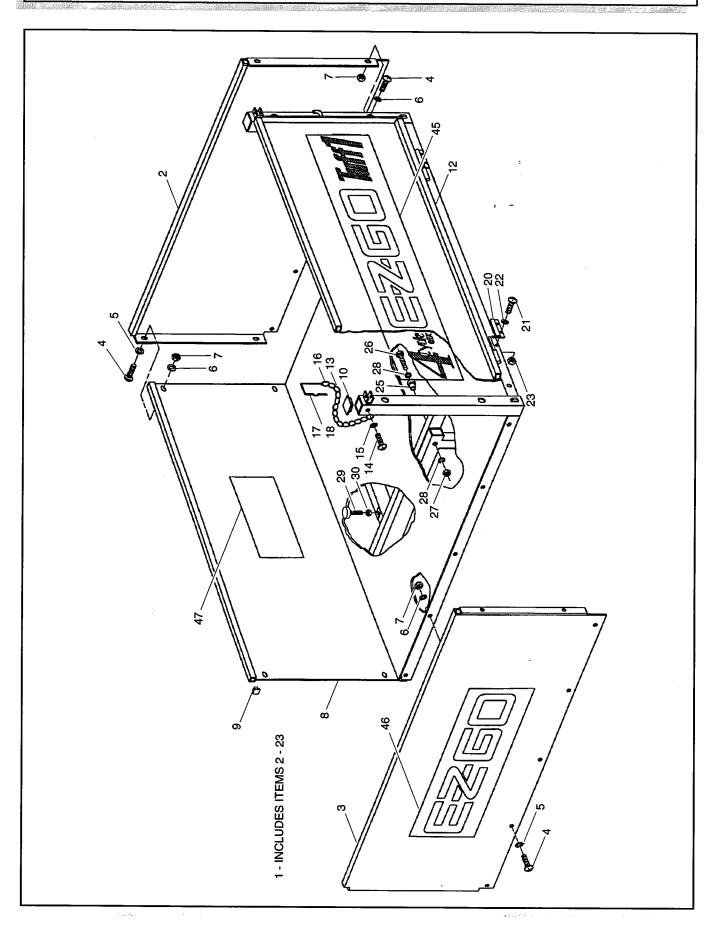
Gasoline Vehicle

TRUCKBED (BOLT DOWN)

second a second

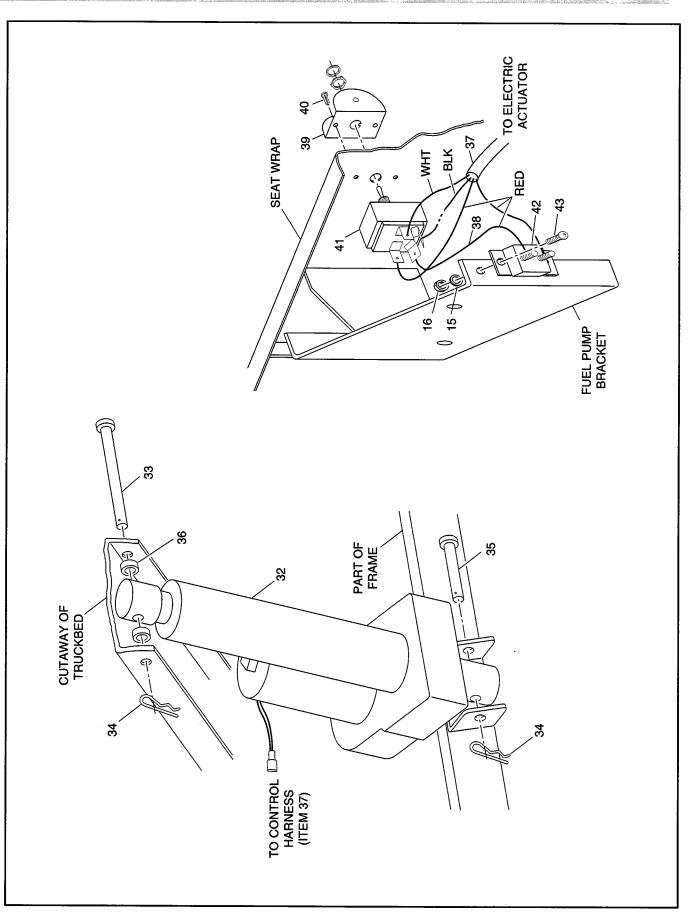
TRUCKBED AND ELECTRIC LIFT UNIT

Gasoline Vehicle



Gasoline Vehicle

TRUCKBED AND ELECTRIC LIFT UNIT



TRUCKBED AND ELECTRIC LIFT UNIT

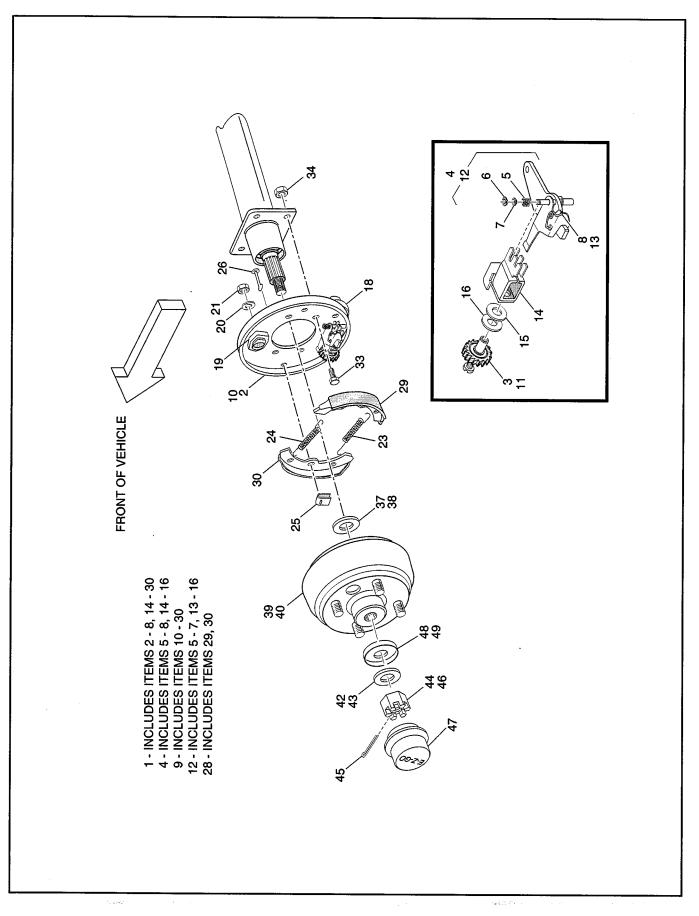
G	Indicates consult	Customer Service	Department	tor additional	information.

ITEM	PART NO.	1 2 3 4 5 DESCRIPTION	QTY.
1	27683-G01	TRUCKBED ASSEMBLY (INCLUDES ITEMS 2 - 23)	1
2	27678-G01	SIDE PANEL, PASSENGER SIDE	1
3	27678-G02	SIDE PANEL, DRIVER'S SIDE	1
4	16705-G3	SCREW, 1/4 - 20 X 3/4 LG.	18
5	00915-G1	WASHER, 1/4	14
6	00559-G7	WASHER, 1/4	18
7	14390-G4	NUT, LOCK, 1/4 - 20	18
8	27667-G01	TRUCKBED	1
9	27556-G01	INSERT, TUBE	2
10	27684-G01	INSERT, TUBE	2
11			
12	27661-G01	TAILGATE	1
13	27544-G01	CHAIN	2
14	00106-G6	SCREW, #12 - 24 X 3/4 LG	2
15	00915-G1	WASHER, 1/4	2
16	27593-G01	LINK, CONNECT	2
17	27675-G01	PIN, DRIVER'S SIDE BED LOCK	1
18	27675-G02	PIN, PASSENGER SIDE BED LOCK	1
19			
20	27666-G01	HINGE	2
21	16705-G3	SCREW, 1/4 - 20 X 2 1/2 LG.	2
22	00559-G7	WASHER, 1/4	4
23	14390-G4	NUT, LOCK, 1/4 - 20	4
24			
25	27539-G01	BUSHING, PIVOT	2
26	00665-G3	SCREW, 3/8 - 16 X 2 1/2 LG	2
27	00891-G1	NUT, LOCK, 3/8 - 16	2
28	00653-G1	WASHER, 3/8	4
29	70113-G01	RUBBER BUMPER	2
30	00544-G3	NUT, JAM, 5/16 - 18	2

ITEM	PART NO.	1 2 3 4 5 DESCRIPTION	QTY.
31			
32	27612-G01	ACTUATOR, ELECTRIC	1
33	14443-G10	PIN, CLEVIS	. 1
34	25233-G1	PIN, COTTER	. 2
35	14443-G11	PIN, CLEVIS	. 1
36	27613-G01	SPACER	2
37	27611-G01	HARNESS, CONTROL	. 1
38	25974-G06	WIRE	. 1
39	27447-G01	TOGGLE GUARD	. 1
40	10570-G9	RIVET, 1/8	2
41	27680-G01	SWITCH, TOGGLE	. 1
42	21320-G2	BREAKER, CIRCUIT	. 1
43	00614-G4	SCREW, #8 - 18 X 1/2 LG	. 2
44			
45	27744-G01	DECAL, GXI/T-804 TUFF1, TAILGATE	. 1
46	19818-G1	DECAL, WHITE E-Z-GO	2
47	27425-G01	LABEL, BED LOADING WARNING	. 1

WHEEL BRAKE

Electric/Gasoline Vehicle



ITEM	PART NO.	1 2 3 4 5 DESCRIPTION	QTY.
1	22997-G1	BRAKE ASSEMBLY, PASSENGER SIDE (INCLUDES ITEMS 2 - 8, 14 - 30)	. 1
2	22518-G1	BACKING PLATE	. 1
3	23360-G1	ADJUSTER	. 1
4	23357-G1	LEVER ASSEMBLY (INCLUDES ITEMS 5 - 8, 14 - 16)	. 1
5	*	SPRING	. 1
6	*	RETAINER	. 1
7	*	WASHER, SHOULDER	. 1
8	23536-G1	TORSION SPRING, PASSENGER SIDE (SILVER)	. 1
9	22997-G2	BRAKE ASSEMBLY, DRIVER'S SIDE (INCLUDES ITEMS 10 - 30)	. 1
10	22519-G1	BACKING PLATE	. 1
11	23361-G1	ADJUSTER	. 1
12	23358-G1	LEVER ASSEMBLY (INCLUDES ITEMS 5 - 7, 13 - 16)	. 1
13	23537-G1	TORSION SPRING, DRIVER'S SIDE (GOLD)	. 1
14	23363-G1	ADJUSTER BODY	. 1
15	23382-G1	WASHER, 1/4	. 1
16	23362-G1	THRUST WASHER, 1/4	. 1
17			
18	22519-G1	DUST COVER	1
19	23356-G1	ANCHOR BLOCK	. 1
20	00565-G1	WASHER, LOCK, 1/4	. 2
21	13632-G1	NUT, 6 MM	. 2
22			
23	23359-G1	SPRING, BRAKE ADJUSTER	1
24	17290-G1	SPRING, BRAKE ANCHOR	. 1
25	17291-G1	CLAMP, SHOE	. 2
26	17292-G1	PIN, SHOE CLAMP TENSION	. 2
27			
28	23364-G1	BRAKE SHOE SET (INCLUDES ITEMS 29, 30)	. 1
29	*	BRAKE SHOE, TRAILING	. 1

WHEEL BRAKE

Electric/Gasoline Vehicle

THE USE OF NON UL PARTS WILL VOID ANY UL LISTING.

QTY.
1
2
2
2
2
2
2
2
2
2
2
2
2

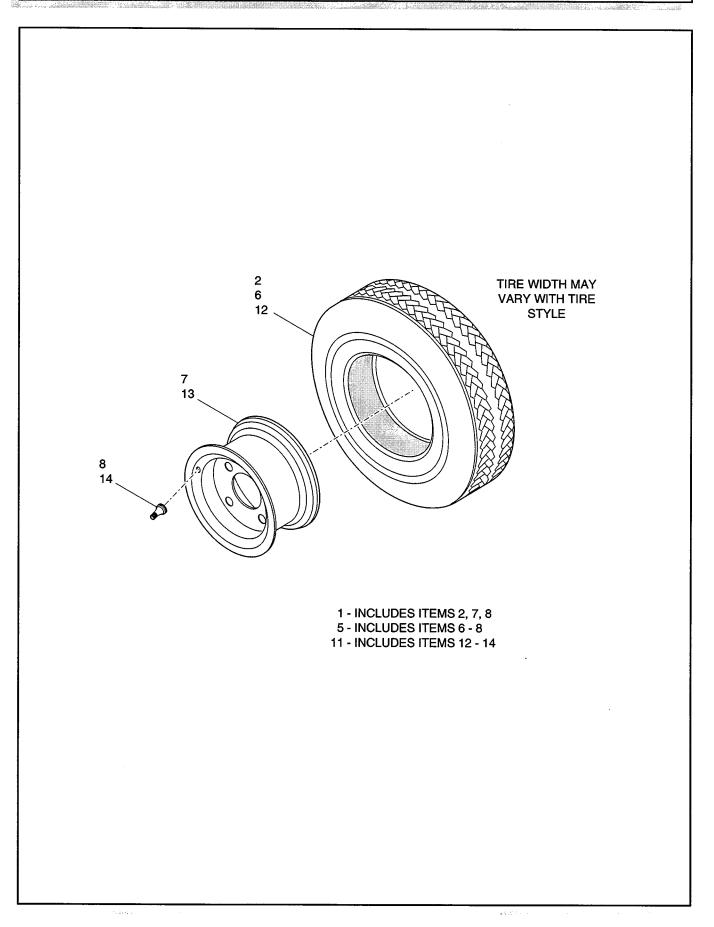
Electric/Gasoline Vehicle

WHEEL BRAKE



WHEELS AND TIRES

Electric/Gasoline Vehicle



Electric/Gasoline Vehicle

WHEELS AND TIRES

THE USE OF NON UL PARTS WILL VOID ANY UL LISTING.

When ordering parts, please specify the model and serial number of the product. * Indicates a component that is not available as an individual part.

G** Indicates consult Customer Service Department for additional information.

ITEM	PART NO.	1 2 3 4 5 DESCRIPTION (QTY.	
1	27772-G03	18 X 8.50 X 8 TIRE AND WHEEL RIM ASSEMBLY, TURF-SAVER, XT-500 AND GXT-804 MODELS ONLY (INCLUDES ITEMS 2, 7, 8)	AR	
2	27772-G07	18 X 8.50 X 8 TIRE, TURF-SAVER		
3				
4				
5	27772-G01	18 X 8.50 X 8 TIRE AND WHEEL RIM ASSEMBLY, LINKS, XT-500 AND GXT-804 MODELS ONLY (INCLUDES ITEMS 6 - 8)	AR	
6	27772-G05	18 X 8.50 X 8 TIRE, LINKS	AR	
7	15169-G1	WHEEL RIM	AR	
8	11657-G1	VALVE STEM	AR	
9				
10				
11	27784-G02	18 X 5.70 X 8 TIRE AND WHEEL RIM ASSEMBLY, USA TRAIL, XI-500 AND GXI-804 MODELS ONLY (INCLUDES ITEMS12 - 14)	AR	
12	27784-G04	18.5 X 5.70 X 8 TIRE, USA TRAIL	AR	
13	26482-G01	WHEEL RIM	AR	
14	26482-G01	VALVE STEM	AR	

WHEELS AND TIRES

Electric/Gasoline Vehicle

1

Page EE-3

Service Parts Manual

=72 G TEXTRON

SPECIAL TOOLS

SPECIAL TOOLS LISTING

SPECIAL TOOLS

ELECTRIC	GASOLINE	ELECTRIC/GASOLINE
TRUCK	TRUCK	TRUCK
Part No.	Part No.	Part No.

SPECIAL TOOLS

SEAL INSTALLATION TOOL (REAR AXLE SHAFT SEAL) 18739-G1	
BATTERY SET DISCHARGER 28251-G01	
CURRENT INDICATOR	16489-G2
DIGITAL VOLT OHM METER (DVOM)	27481-G01
CRIMPING TOOL	27765-G01
SLIDE HAMMER (AXLE)	18753-G1
SLIDE HAMMER (HUB/DRUM REMOVAL)	15947-G1
CAM PULLEY TOOL27851-G01	
FLYWHEEL PULLER	
DRIVE CLUTCH PULLER	

PAINT

CONTACT CUSTOMER REPRESENTATIVE FOR COLOR SPECIFICATIONS AND PART NUMBERS

CALIFORNIA EMISSION CONTROL WARRANTY STATEMENT YOUR WARRANTY RIGHTS AND OBLIGATIONS

The California Air Resources Board and Fuji Heavy Industries Ltd. (herein "FUJI") are pleased to explain the emission control system warranty on your 1995 and later specialty vehicle engine (herein "engine"). In California, the engine must be designed, built and equipped to meet the State's stringent anti-smog standards. FUJI must warrant the emission control system on your engine for the period of time described below, provided there has been no abuse, neglect or improper maintenance of your engine.

Your emission control system may include parts such as the carburetor and the ignition system. Also included may be hoses, connectors and other emission-related assemblies.

Where a warrantable condition exists, FUJI will repair your engine at no cost to you including diagnosis, parts and labor.

MANUFACTURER'S WARRANTY COVERAGE:

The 1995 and later engines are warranted for two (2) years. If any emission related part on your engine is defective, the part will be repaired or replaced by FUJI.

OWNER'S WARRANTY RESPONSIBILITIES:

As the engine owner, you are responsible for the performance of the required maintenance listed in your Owner's Manual. FUJI recommends that you retain all receipts covering maintenance on your engine, but FUJI cannot deny warranty solely for the lack of receipts or for your failure to ensure the performance of all scheduled maintenance.

As the engine owner, you should, however, be aware that FUJI may deny you warranty coverage if your engine or a part has failed due to abuse, neglect, improper maintenance or unapproved modifications. You are responsible for presenting your engine to a dealer, distributor or warranty station authorized by E-Z-GO DIVISION OF TEXTRON, INC. Augusta, Georgia, (herein "E-Z-GO") to which FUJI supplies the engine as soon as a problem exists. The warranty repairs should be completed in a reasonable amount of time, not to exceed 30 days.

If you have any questions regarding your warranty rights and responsibilities, you should contact the E-Z-GO Warranty Department at 1-800-241-5855.

LIMITED WARRANTY

on Emission Control Systems

- California Only -

FUJI, Tokyo, Japan, warrants to the owner of the 1995 and later engine that the engine (1) has been designed, built and equipped so as to conform at the time of manufacture with the applicable regulations of the California Air Resources Board, and (2) is free from defects in materials and workmanship which could cause it to fail to conform with those regulations as may be applicable in the terms and conditions stated below.

A. WARRANTY COMMENCEMENT DATE

The warranty period begins on the date the engine is delivered to a first retail purchaser.

B. LENGTH OF COVERAGE

FUJI warrants to a first retail purchaser and each subsequent purchaser that the engine is free from defects in materials and workmanship which could cause the failure of a warranted emission-related part for a period of two (2) years after the date of delivery to the first retail purchaser.

C. WHAT IS COVERED:

1. REPAIR OR REPLACEMENT PARTS

Repairs and replacement of any warranted part will be performed at no charge to you by an authorized dealer, distributor or a warranty station. You may contact the E-Z-GO Warranty Department at 1-800-241-5855 to get the nearest appropriate location where your warranty repairs are performed.

2. WARRANTY PERIOD

This warranty continues for a period of two (2) years and shall apply only to the repair, replacement or adjustment of the component parts which are not scheduled for replacement as required maintenance. Further, component parts which are scheduled only for regular inspection to the effect of "repair or replace as necessary" shall be warranted for the warranty period. Any warranted part which is scheduled for replacement as required maintenance shall be warranted for the period of time up to the first scheduled replacement point for that part.

3. DIAGNOSIS

You shall not be charged for diagnostic labor which leads to the determination that a warranted part is defective, if the diagnostic work is performed at an authorized dealer, distributor or warranty station.

4. CONSEQUENTIAL DAMAGES

LIMITED WARRANTY

If a warranted part failed causing damages to other engine components, consult a warranty station.

D. WHAT IS NOT COVERED

- 1. This limited warranty does not cover any part which malfunctions, fails or is damaged due to failure to follow the maintenance and operating instructions set forth in the 1995 and later Owner's Manual including:
 - (1) improper or inadequate scheduled engine inspection and maintenance
 - (2) improper or inadequate maintenance of any warranted parts
 - (3) improper installation, adjustment or repair of the engine or of any warranted part unless performed by an authorized dealer
 - (4) failure to follow recommendations on fuel use contained in the 1995 and later Owner's Manual
 - (5) repairs performed outside of the authorized warranty service facilities
 - (6) use of parts which are not authorized by FUJI.

2. Add-on or modified parts

This warranty does not cover any part which malfunctions, fails or is damaged due to alterations by changing, adding to or removing parts from the engine.

3. Expenses incurred by processing warranty claims

FUJI, any authorized dealer, distributors and warranty station shall not be liable for any loss of use of the engine, for any alternative usage, for any damage to goods, loss of time or inconvenience.

E. HOW TO FILE A CLAIM

All repairs qualifying under this Limited Warranty must be performed by a dealer who sold you the engine or distributors or warranty stations authorized by E-Z-GO. In the event that any emission-related part is found to be defective during the warranty period, you should notify E-Z-GO Warranty Department at 1-800-241-5855 and you will be given the appropriate warranty service facilities where the warranty repair is performed.

F. WHERE TO GET WARRANTY SERVICE

It is recommended that warranty service be performed by the authorized dealer who sold you the engine, although warranty service will be performed by any authorized dealers, distributors and warranty stations anywhere in the United States. When warranty repair is needed, the engine must be brought to an authorized dealer, distributorship or warranty station's place of business during normal business hours. In all cases, a reasonable time, not to exceed 30 days, must be allowed for the warranty repair to be completed after the engine is received by the authorized dealer, distributor or service station.

G. MAINTENANCE, REPLACEMENT AND REPAIR OF EMISSION-RELATED PARTS

Only warranted engine replacement parts approved by FUJI should be used in the performance of any warranty maintenance or repairs on emission-related parts. If other than authorized parts are used for maintenance, replacement or repair of components affecting emission control, you should assure yourself that such parts are warranted by their manufacturer to be equivalent to authorized parts in performance and durability. FUJI, however, assumes no liability under this warranty with respect to parts other than authorized parts. The use of non-authorized replacement parts does not invalidate the warranty on other components unless the non-authorized parts cause damage to warranted parts.

H. PARTS COVERED UNDER THE CALIFORNIA EMISSIONS WARRANTY

- (1) Fuel Metering System
 - (i) Carburetor and internal parts
 - (ii) Choke System
- (iii) Fuel filter (annual maintenance item) (2) Air Induction System
- - (i) Air filter element (annual maintenance item)
- (3) Ignition System
 - (i) Spark plug (annual maintenance item) (ii) Ignition Coil

 - (iii) Ignitor Complete (iv) Pulser Coil
- (4) Exhaust Manifold
- Miscellaneous Items Used in Above Systems
- (i) Fuel hoses, clamps and sealing gaskets

I. MAINTENANCE STATEMENTS

It is your responsibility to have all scheduled inspection and maintenance services performed at the times recommended in the 1995 and later Owner's Manual and to retain proof that inspection and maintenance services are performed at the times when recommended. FUJI will not deny a warranty claim solely be-

LIMITED WARRANTY

cause you have no record of maintenance; however, FUJI may deny a warranty claim if your failure to perform required maintenance resulted in the failure of warranted part. The proof which you maintain should be given to each subsequent owner of the engine. You are responsible for performing the scheduled maintenance described below based on the procedures specified in the 1995 and later Owner's Manual. The scheduled maintenance below is based on the normal engine operating schedule.

PROCEDURE	INTERVAL
a) Check for sealing of fuel cap and proper operation of fuel gauge (at each fueling). Check that fuel cap vent is free of dirt	WEEKLY
b) Check engine for unusual noise, vibration acceleration.	MONTH (20 HOURS)
c) Check engine electrical system for coil/spark plug wire for cracks/loose connections.	3 MONTH (50 HOURS)
d) Check fuel system for leaks at tank cap, lines, filters, pump, carburetor. Check lines for cracks/deterioration.	3 MONTH (50 HOURS)
e) Check air cleaner filter element.	SEMIANNUAL (125 HOURS)
f) Replace engine oil, DO NOT OVERFILL. SAE 10W-30/10W-40 SF,SG,CC Oil	SEMIANNUAL (125-150 HOURS)
g) Clean oil filter in solvent (at oil change). Replace O- Rings if required.	SEMIANNUAL (125-150 HOURS)
h) Replace air cleaner filter element if required.	ANNUAL (250-300 HOURS)
i) Check fuel filter for dirt build up. (Replace as required)	ANNUAL (250-300 HOURS)
j) Check the spark plugs for gap 0.030. (Replace if required)	ANNUAL (250-300 HOURS)
k) Check timing belt tension, signs of wear/damage. Replace only if worn or damaged.	ANNUAL (250-300 HOURS)



E-Z-GO Division of Textron Inc. P.O. Box 388 Augusta, Georgia 30903-0388 Telephone 1-800-241-5855

> Copyrighted Material This manual may not be reproduced in whole or in part without the express permission of E-Z-GO Division of Textron Inc. Technical Communications Department

> > - estate a